

North Dakota Department of Health

Week 5

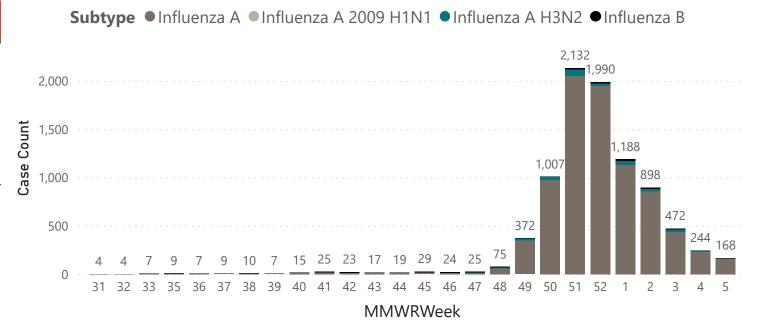
Last updated by Levi Schlosser on 2/8/2022

Influenza activity across North Dakota remains low, both in North Dakota and across the US. Influenza seasons are often unpredictable, and it is possible that influenza activity will continue throughout the remainder of the 2021-22 influenza season. If you have not already done so, it is not too late to get your influenza vaccination; for more information regarding flu vaccination, please visit <a href="https://example.com/health.nd.gov/immunize">health.nd.gov/immunize</a>

	Last Week	Season Total
New Influenza Cases:	168	8,780
Outpatient Visits for Influenza-like Illness:	1.96%	3.51%
Laboratory Specimens Positive for Influenza:	3.25%	9.90%
Percentage of Students Absent from School:	0.04%	11.42%
New Hospitalizations due to Influenza:	4	184
New Deaths due to Influenza:	0	27

### Influenza Cases by Week Number

Subtype	Cases in Previous Week	Total for Season
Influenza A	161	8,367
Influenza A 2009 H1N1	0	1
Influenza A H3N2	5	263
Influenza B	2	149
Total	168	8,780





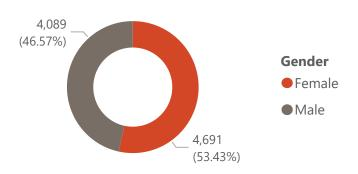
### North Dakota Department of Health

Week 5

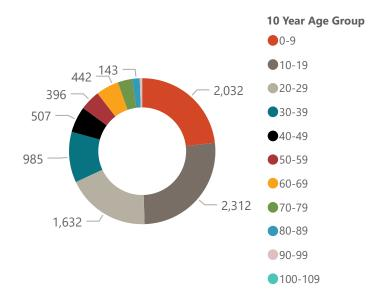
Last updated by Levi Schlosser on 2/8/2022

Laboratory-confirmed influenza is a reportable disease in North Dakota. Influenza "cases" include people that have tested positive for influenza in a healthcare setting. It does not include people with influenza who did not seek healthcare, or were diagnosed without a lab test, which is common. The true number of people in North Dakota is underrepresented, but case data allows us where influenza is circulating and in what populations. It also provides context regarding how the current season compares with previous seasons. Find more information about cases on ndflu.com

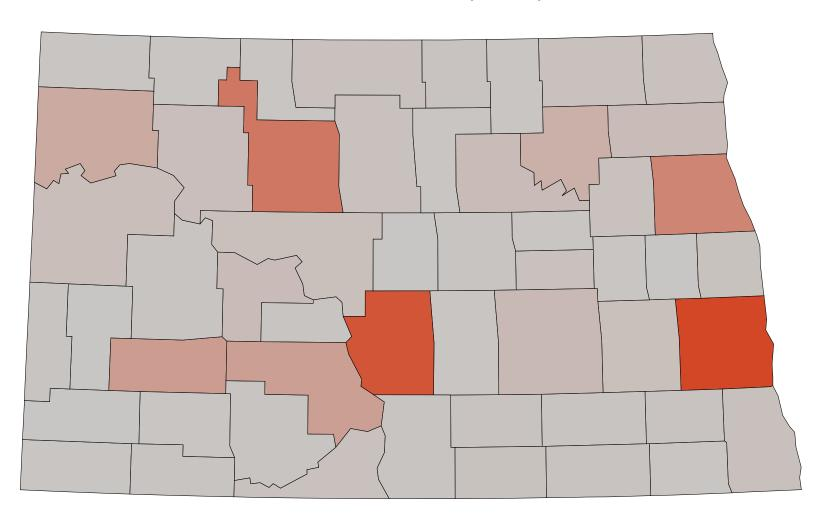
### Influenza Cases by Gender



### Influenza Cases by Age Group



### Total Influenza Cases by County





Week 5

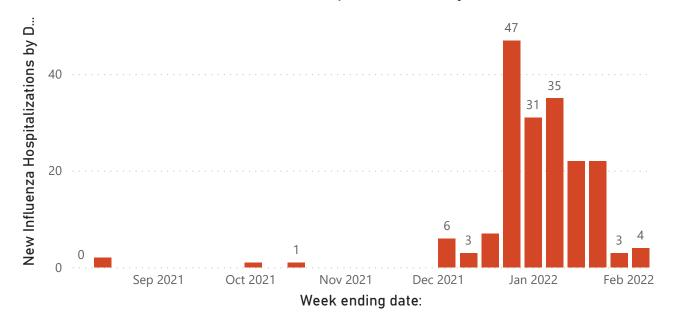
Last updated by Levi Schlosser on 2/8/2022

North Dakota Department of Health

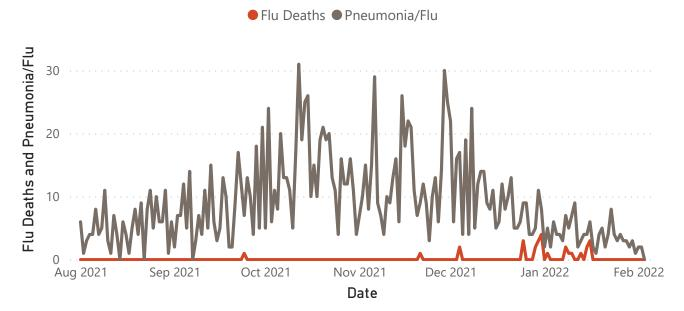
**Influenza Hospitalization** information is collected via daily aggregated reports to the NDDoH. Because this surveillance methodology is new this year, hospitalization numbers this year may not be comparable to previous years.

**Influenza Death** information is obtained from Vital Records, and is based on the listed cause of death on the individuals death certificate.





### Influenza and Pneumonia Deaths by Date



4

New Weekly Hospitalizations

184

Total Hospitalizations for Season

27

Flu Deaths

1683

Pneumonia/Flu Deaths



Week 5

Last updated by Levi Schlosser on 2/8/2022

# North Dakota Department of Health

Outpatient Influenza-like Illness (ILI) The NDDoH participates in the national U.S. Outpatient Influenza-like Illness Surveillance Network (ILINet). Data from participating outpatient providers in north Dakota are pooled to create a state-wide estimate for the weekly percent of healthcare visists due to influenza-like illness (ILI). Patients presenting with a fever of 100 degrees or greater AND a cough and/or sore throat are considered to have ILI. For more information on state and national ILINet data, see <a href="FluView">FluView</a> Interactive

**Sentinel Laboratory Data** The NDDoH receives influenza and RSV testing data from participating sentinel laboratories across the state. The total number of positive tests and the total number of tests conducted are reported and used to create a state-wide percent positivity statistic. For influenza, percent positivity of 10% or greater indicates 'season level' influenza activity.

# Percent ILI by Week 10% 8.28% 6.56% 5% 1.58% 2.53% 2.94% 5.12% 1.99% Sep 2021 Oct 2021 Nov 2021 Dec 2021 Jan 2022 Feb 2022 Week Ending Date:

# Flu Positivity by Week

Oct 2021

0.00%

Sep 2021

0.00%

Week Ending Date:	Total # of Patients Seen for Any Reason	Percent ILI
Saturday, January 01, 2022	7,140	8.28%
Saturday, January 08, 2022	536	8.21%
Saturday, January 15, 2022	4,014	5.88%
Saturday, January 22, 2022	3,711	5.12%
Saturday, January 29, 2022	2,776	6.56%
Saturday, February 05, 2022	3,063	1.96%
Total	21,240	6.13%

Week ending date:	Total # of Specimens Tested	Flu Positivity	RSV Positivity
Saturday, January 01, 2022	3,226	24.21%	11.69%
Saturday, January 08, 2022	5,259	10.76%	1.21%
Saturday, January 15, 2022	5,441	7.28%	1.58%
Saturday, January 22, 2022	3,525	5.90%	1.35%
Saturday, January 29, 2022	2,095	3.25%	2.45%
Saturday, February 05, 2022	924	3.25%	2.52%
Total	20.470	10.01%	2.73%

Nov 2021

Week ending date:

Dec 2021

Jan 2022

Feb 2022

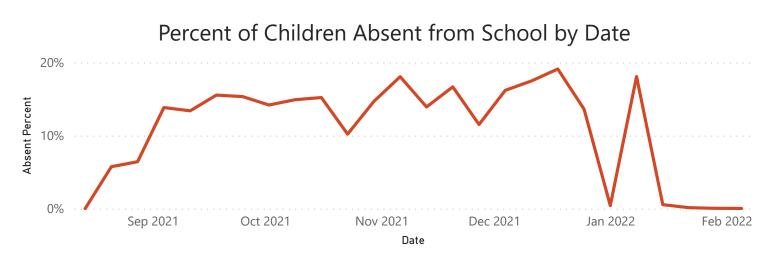


### Week 5

Last updated by Levi Schlosser on 2/8/2022

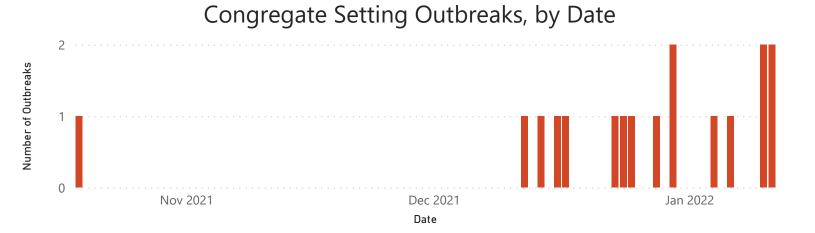
North Dakota Department of Health

During the influenza season, increases in the **school absenteeism** data cab be used as an early indicator for influenza circulation. The NDDoH received absenteeism data from a majority of schools in the state. Data here include absences for all reasons.



Week End Date	Total Enrollment	Percent Absent
Saturday, January 08, 2022	124,624	18.08%
Saturday, January 15, 2022	123,553	0.55%
Saturday, January 22, 2022	124,120	0.14%
Saturday, January 29, 2022	124,452	0.05%
Saturday, February 05, 2022	124,454	0.04%

During the influenza season, **influenza outbreaks** are common anywhere people gather, including schools, child care centers, long-term care facilities, and health care facilities. Outbreaks of influenza or influenza-like illness may be reported to the NDDoH. The following outbreaks have been reported this season.





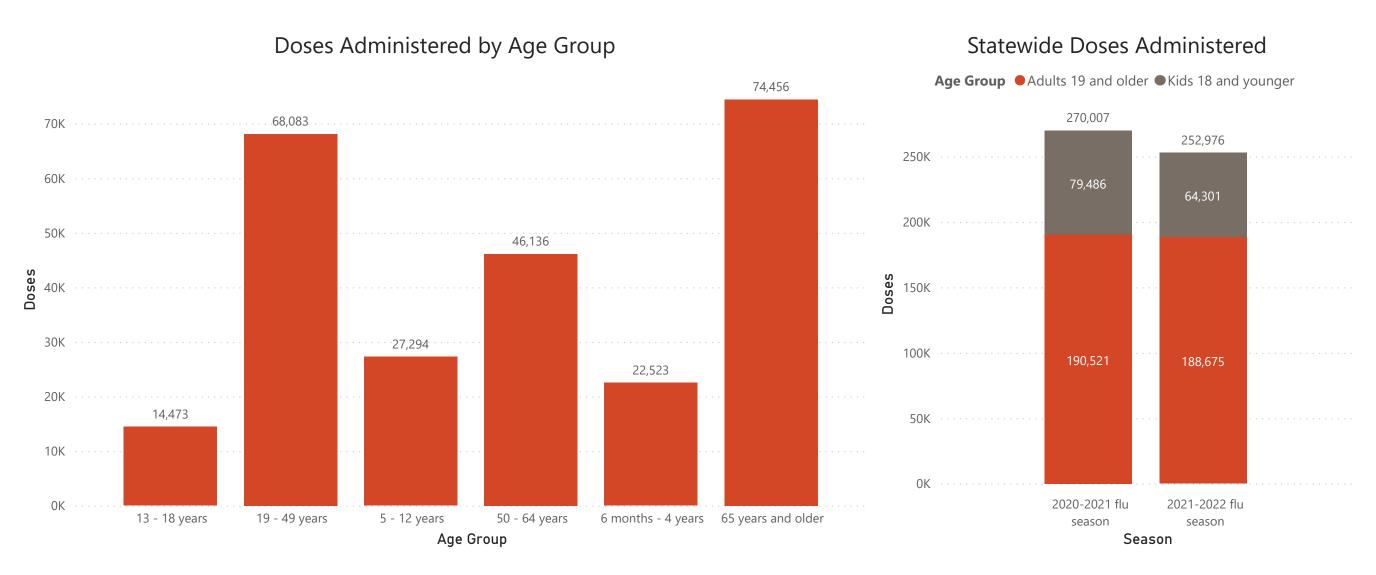


North Dakota Department of Health

Week 5

Last updated by Levi Schlosser on 2/8/2022

**Influenza vaccine doses administered** data from the North Dakota Immunization Information System (NDIIS) includes all administered doses of flu vaccine documented in the NDIIS to records with a North Dakota address. Adult immunizations do not have to be reported to the NDIIS so there may be more influenza vaccine doses being administered that are not reported to the NDIIS. Age groups are determined base on age at time of vaccination.



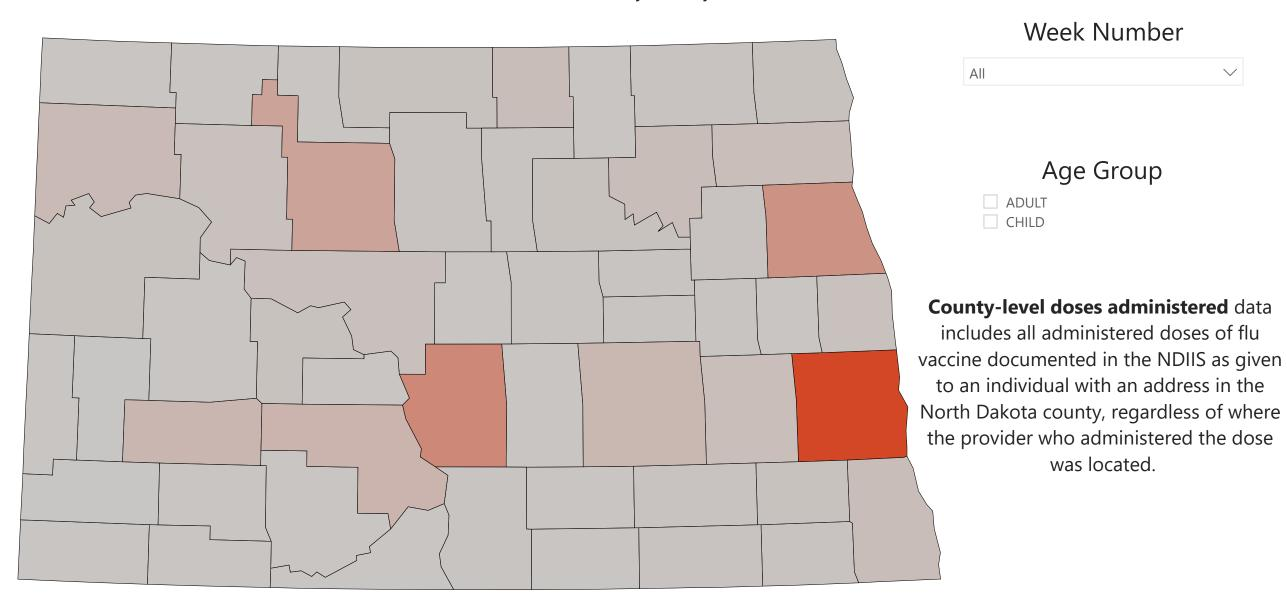


North Dakota Department of Health

Week 5

Last updated by Levi Schlosser on 2/8/2022

Total Influenza Vaccine Doses Administered by County



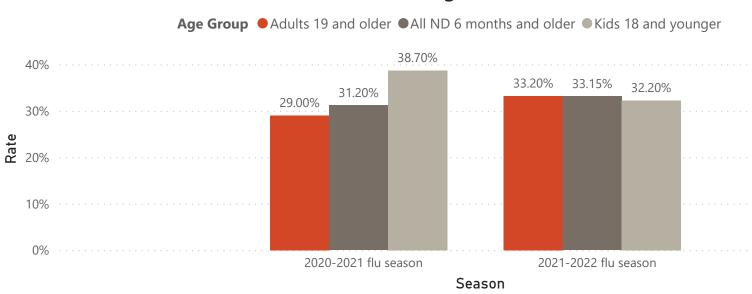


t of Health

Last updated by Levi Schlosser on

North Dakota Department of Health

### Statewide Flu Coverage for 2021-22 Season

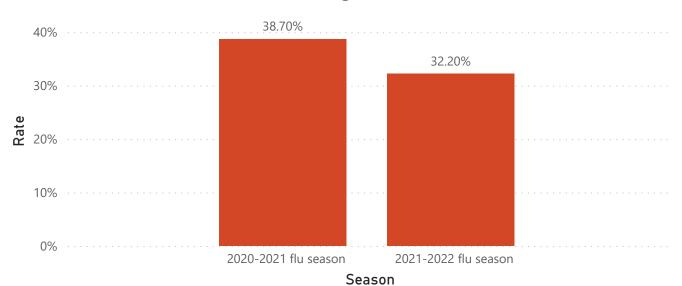


NDIIS data can also be used to estimate the percent of North Dakotans in each age group that have received at least one dose of influenza vaccine so far this flu season. NDIIS records included in **statewide coverage rates** must have a North Dakota address.

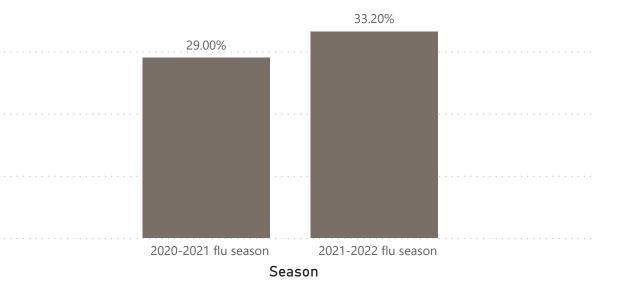
Week 5

Adult immunizations do not have to be reported to the NDIIS so adult coverage rates may be higher.

### Statewide Flu Coverage for Children <=18



### Statewide Flu Coverage for Adults >= 19





North Dakota Department of Health

Week 5

Last updated by Levi Schlosser on 2/8/2022

### Influenza Vaccine County Coverage Rates

