North Dakota Department of Health

Last updated by Levi Schlosser on 1/18/2022

Despite trending downwards over the last few weeks, influenza activity in North Dakota remains high, with 869 newly reported cases in the previous week. Other markers of influenza activity, including outpatient ILI visits and lab positivity, have decreased from the previous week as well. North Dakota continues to see influenza-related hospitalizations and deaths, as well as multiple outbreaks of influenza and RSV in long-term care facilities. If you have not already done so, it is not too late to get your influenza vaccination; for more information regarding flu vaccination, please visit <u>health.nd.gov/immunize</u>.

Health

NORTH

Dakota

Be Legendary.

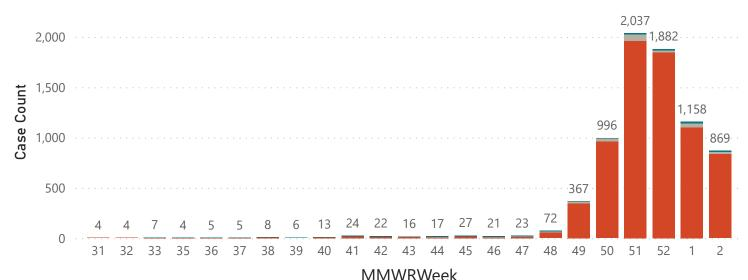
	Last Week	Season Total
New Influenza Cases:	869	7,587
Outpatient Visits for Influenza-like Illness:	6.05%	3.39%
Laboratory Specimens Positive for Influenza:	6.07%	10.77%
Percentage of Students Absent from School:	0.55%	12.96%
New Hospitalizations due to Influenza:	17	150
New Deaths due to Influenza:	1	10

Influenza Cases by Week Number

.

Subtype	Cases in Previous Week	Total for Season
Influenza A	839	7,248
Influenza A 2009 H1N1	0	1
Influenza A H3N2	16	206
Influenza B	14	132
Total	869	7,587





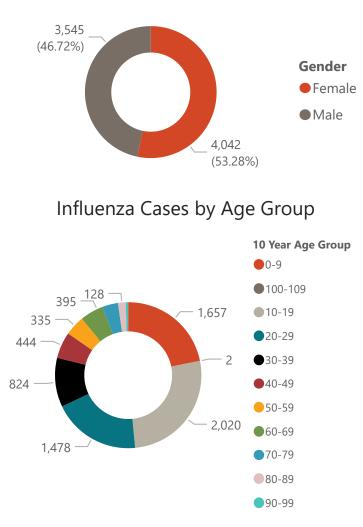


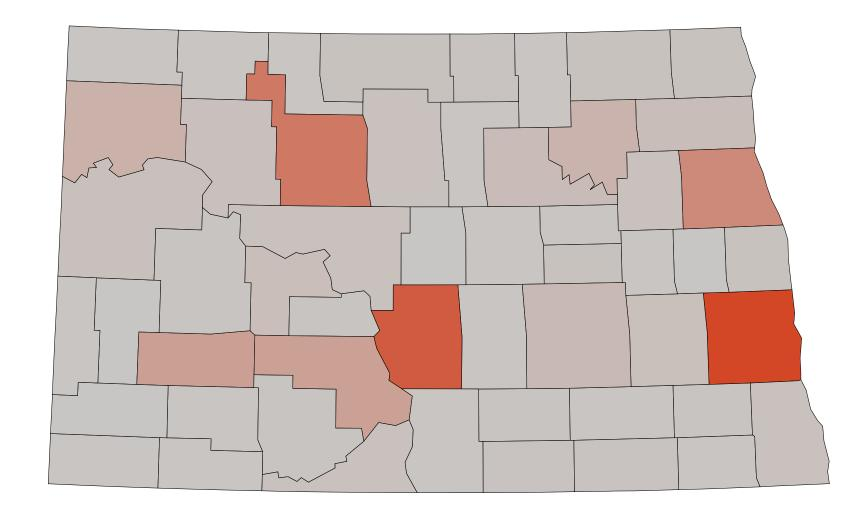
North Dakota Department of Health

Week 2 Last updated by Levi Schlosser on 1/18/2022

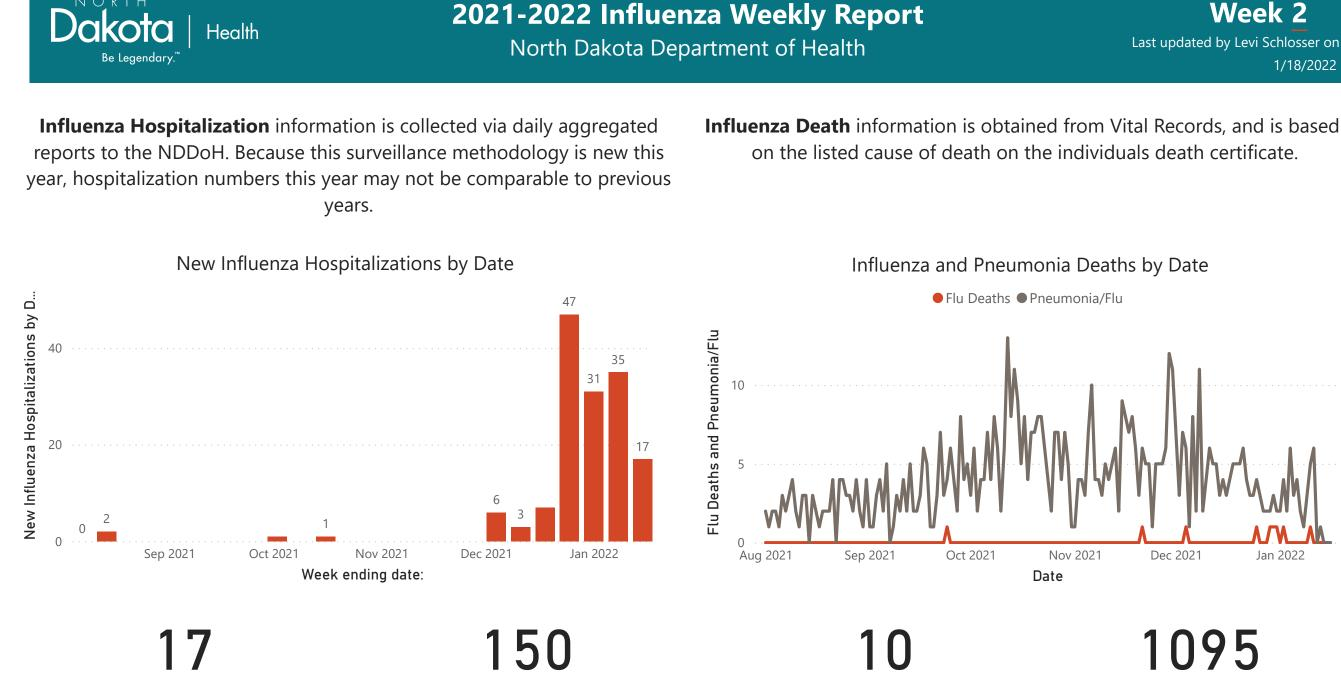
Laboratory-confirmed influenza is a reportable disease in North Dakota. Influenza "cases" include people that have tested positive for influenza in a healthcare setting. It does not include people with influenza who did not seek healthcare, or were diagnosed without a lab test, which is common. The true number of people in North Dakota is underrepresented, but case data allows us where influenza is circulating and in what populations. It also provides context regarding how the current season compares with previous seasons. Find more information about cases on ndflu.com

Influenza Cases by Gender





Total Influenza Cases by County



New Weekly Hospitalizations

NORTH

Total Hospitalizations for Season

Flu Deaths

Pneumonia/Flu Deaths



North Dakota Department of Health

Week 2 Last updated by Levi Schlosser on 1/18/2022

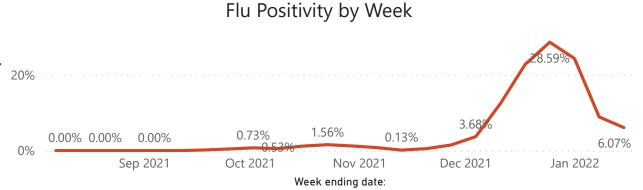
Outpatient Influenza-like Illness (ILI) The NDDoH participates in the national U.S. Outpatient Influenza-like Illness Surveillance Network (ILINet). Data from participating outpatient providers in north Dakota are pooled to create a state-wide estimate for the weekly percent of healthcare visists due to influenza-like illness (ILI). Patients presenting with a fever of 100 degrees or greater AND a cough and/or sore throat are considered to have ILI. For more information on state and national ILINet data, see <u>FluView</u>.

Interactive



Week Ending Date:	Total # of Patients Seen for Any Reason	Percent ILI
Saturday, December 11, 2021	3,698	3.76%
Saturday, December 18, 2021	3,083	3.80%
Saturday, December 25, 2021	4,292	7.55%
Saturday, January 01, 2022	7,140	8.28%
Saturday, January 08, 2022	536	8.21%
Saturday, January 15, 2022	3,622	6.05%
Total	22,371	6.41 %

Sentinel Laboratory Data The NDDoH receives influenza and RSV testing data from participating sentinel laboratories across the state. The total number of positive tests and the total number of tests conducted are reported and used to create a state-wide percent positivity statistic. For influenza, percent positivity of 10% or greater indicates 'season level' influenza activity.

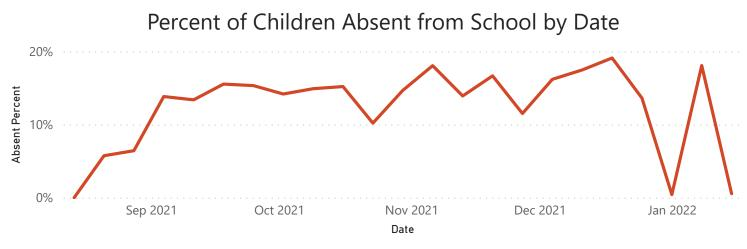


Week ending date:	Total # of Specimens Tested	Flu Positivity	RSV Positivity
Saturday, December 11, 2021	1,621	12.40%	31.56%
Saturday, December 18, 2021	2,219	22.71%	9.15%
Saturday, December 25, 2021	2,564	28.59%	5.76%
Saturday, January 01, 2022	3,193	24.27%	11.81%
Saturday, January 08, 2022	4,046	8.87%	0.78%
Saturday, January 15, 2022	4,152	6.07%	1.25%
Total	17,795	15.87%	5.42%



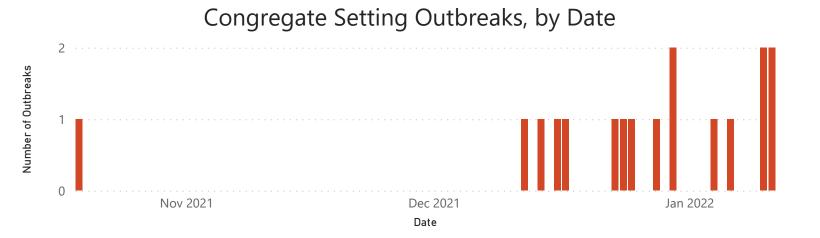
2021-2022 Influenza Weekly Report North Dakota Department of Health

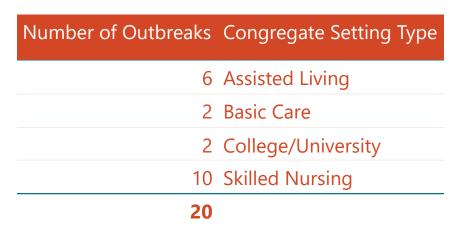
During the influenza season, increases in the **school absenteeism** data cab be used as an early indicator for influenza circulation. The NDDoH received absenteeism data from a majority of schools in the state. Data here include absences for all reasons.



Week End Date	Total Enrollment	Percent Absent
Saturday, December 18, 2021	123,535	19.12%
Saturday, December 25, 2021	103,637	13.63%
Saturday, January 01, 2022	4,988	0.42%
Saturday, January 08, 2022	124,624	18.08%
Saturday, January 15, 2022	123,553	0.55%

During the influenza season, **influenza outbreaks** are common anywhere people gather, including schools, child care centers, long-term care facilities, and health care facilities. Outbreaks of influenza or influenza-like illness may be reported to the NDDoH. The following outbreaks have been reported this season.





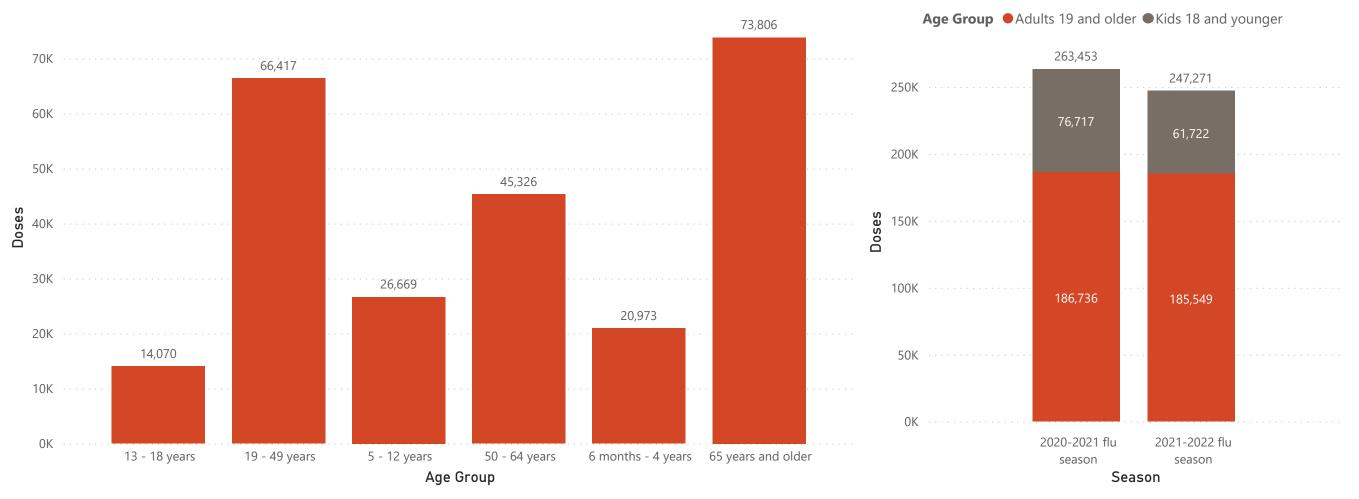


2021-2022 Influenza Weekly Report North Dakota Department of Health

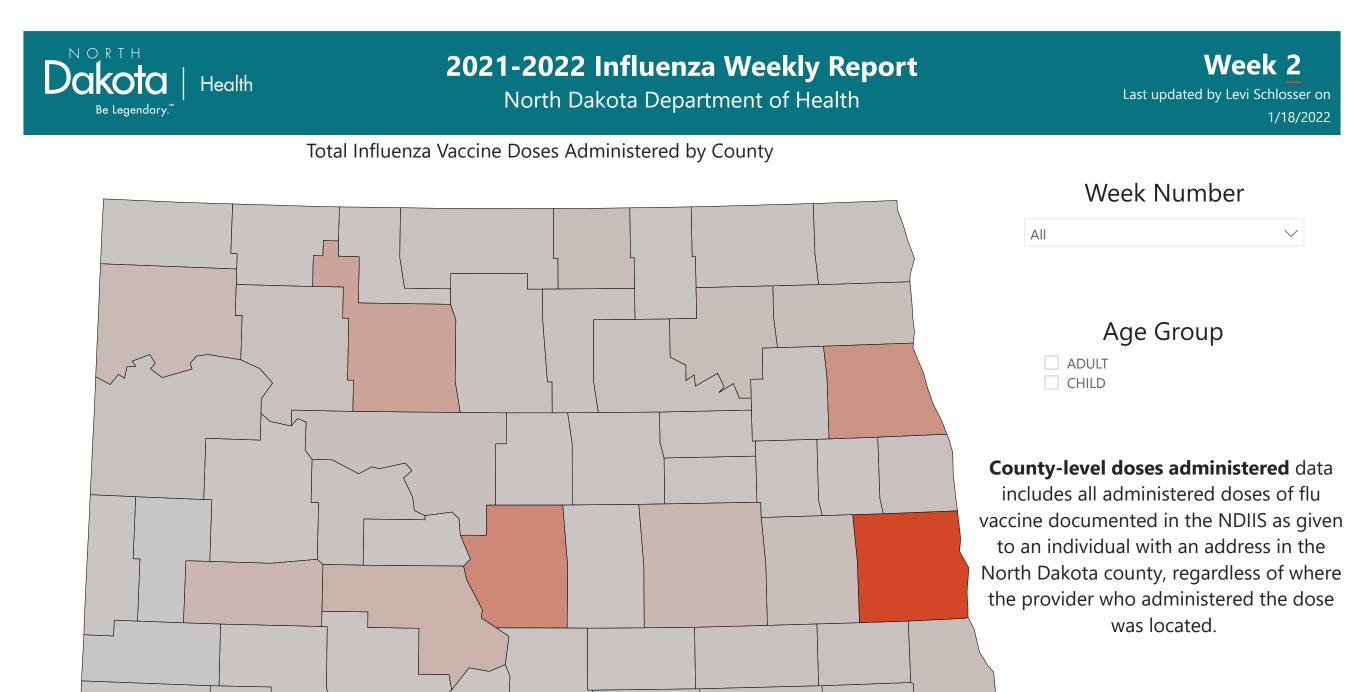
Week 2 Last updated by Levi Schlosser on 1/18/2022

Statewide Doses Administered

Influenza vaccine doses administered data from the North Dakota Immunization Information System (NDIIS) includes all administered doses of flu vaccine documented in the NDIIS to records with a North Dakota address. Adult immunizations do not have to be reported to the NDIIS so there may be more influenza vaccine doses being administered that are not reported to the NDIIS. Age groups are determined base on age at time of vaccination.



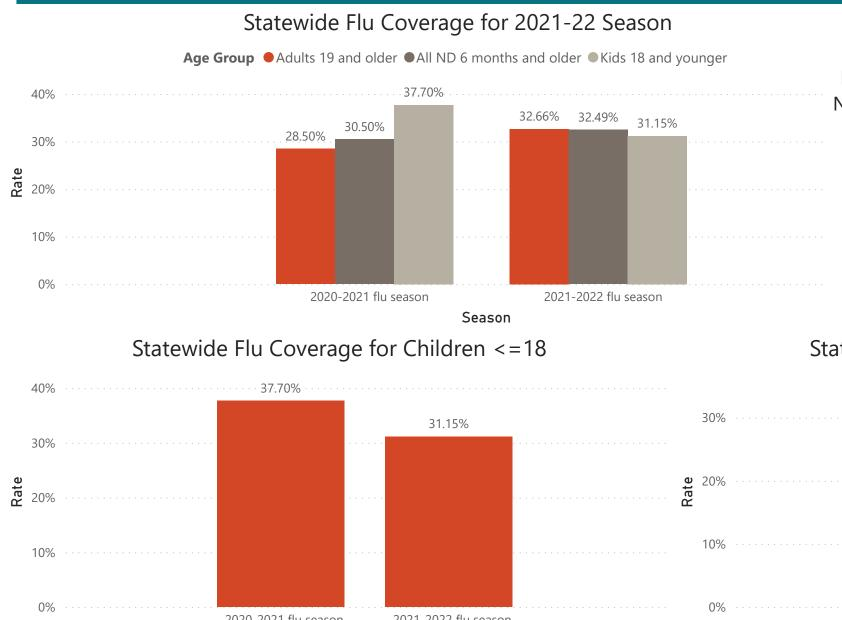
Doses Administered by Age Group



NORTH Dakota Health Be Legendary.

2021-2022 Influenza Weekly Report

North Dakota Department of Health



NDIIS data can also be used to estimate the percent of North Dakotans in each age group that have received at least one dose of influenza vaccine so far this flu season. NDIIS records included in statewide coverage rates must have a North Dakota address.

Adult immunizations do not have to be reported to the NDIIS so adult coverage rates may be higher.

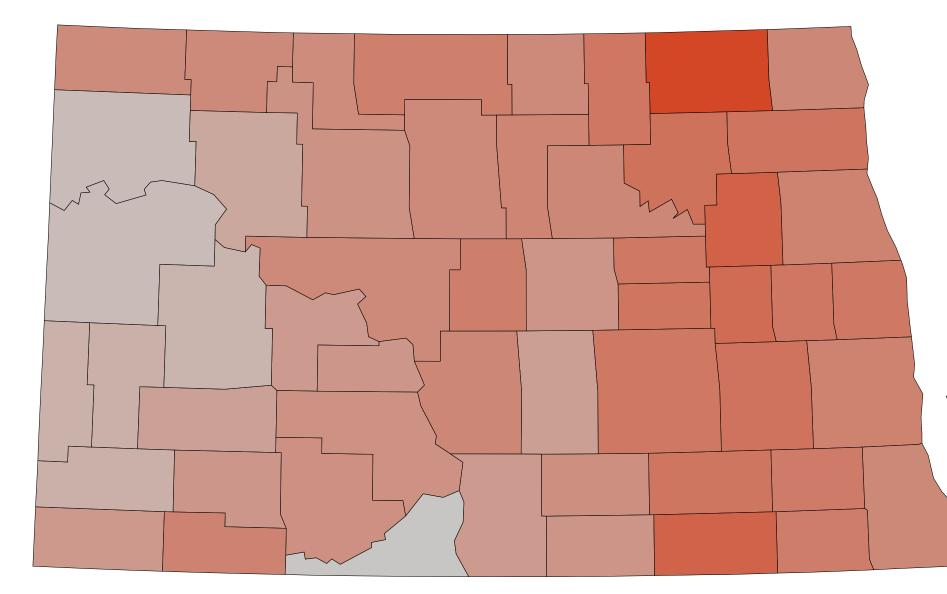
Statewide Flu Coverage for Adults > = 19





North Dakota Department of Health

Influenza Vaccine County Coverage Rates



Last updated	by l	_evi	Sch	los	ser	
			1	/18	/20)

Week 2

 \checkmark

Week Number

WEEK1		\checkmark
	Age Group	

All ND 6 months and older

County-level coverage rate data is calculated for the percent of North Dakotans in each age group that have received at least one dose of influenza vaccine so far this flu season and live in the selected North Dakota county.