North Dakota Department of Health

Last updated by Levi Schlosser on 11/23/2021

**Week 46** 

Week 46 has brought 15 additional laboratory-confirmed cases of influenza in North Dakota, including one confirmed case of Influenza AH3. Although influenza activity is still overall low in the US, the number of lab-confirmed influenza infections continues to steadily rise, particularly in children and young adults, who make up 90% of new cases. Influenza vaccination remains the best and easiest way to protect against influenza; for more information regarding influenza vaccination, please visit <u>health.nd.gov/immunize</u>

Health

NORTH

Dakota

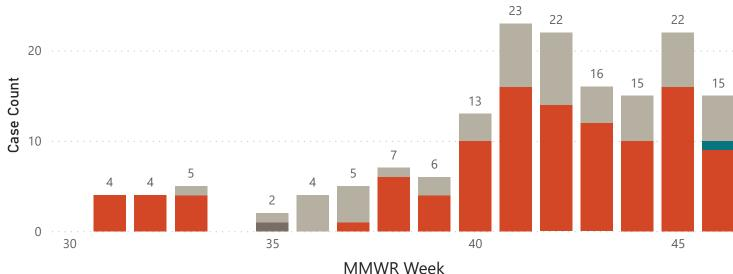
Be Legendary.

	Last Week	Season Total
New Influenza Cases:	15	163
Outpatient Visits for Influenza-like Illness:	0.02%	0.02%
Laboratory Specimens Positive for Influenza:	0.54%	0.70%
Percentage of Students Absent from School:	0.57%	12.16%
New Hospitalizations due to Influenza:	0	4
New Deaths due to Influenza:	0	0

#### Influenza Cases by Week Number

Subtype	Cases in Previous Week	Total for Season
Influenza A	9	110
Influenza A 2009 H1N1	0	1
Influenza A H3N2	1	1
Influenza B	5	51
Total	15	163

Subtype ●Influenza A ●Influenza A 2009 H1N1 ●Influenza A H3N2 ●Influenza B



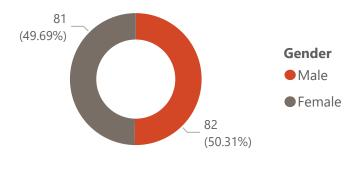


## **2021-2022 Influenza Weekly Report** North Dakota Department of Health

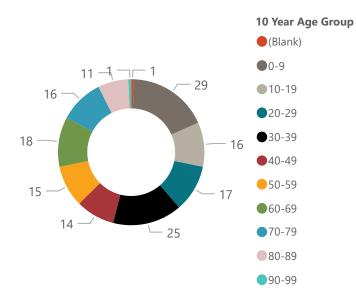
Week 46 Last updated by Levi Schlosser on 11/23/2021

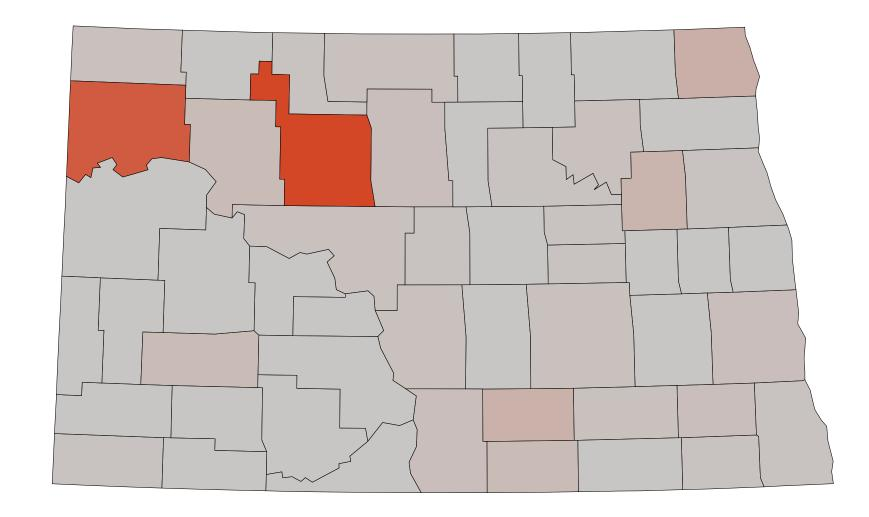
Laboratory-confirmed influenza is a reportable disease in North Dakota. Influenza "cases" include people that have tested positive for influenza in a healthcare setting. It does not include people with influenza who did not seek healthcare, or were diagnosed without a lab test, which is common. The true number of people in North Dakota is underrepresented, but case data allows us where influenza is circulating and in what populations. It also provides context regarding how the current season compares with previous seasons. Find more information about cases on ndflu.com

#### Influenza Cases by Gender

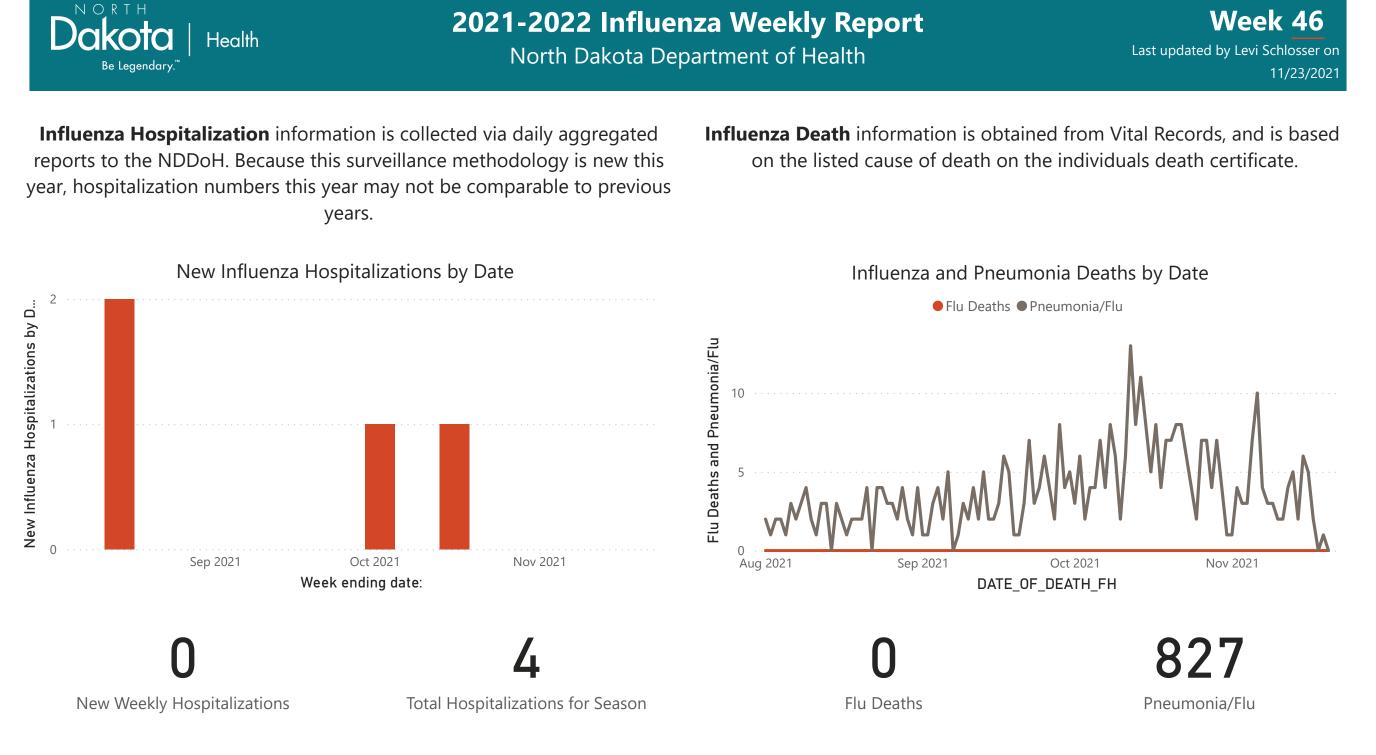


#### Influenza Cases by Age Group





Total Influenza Cases by County

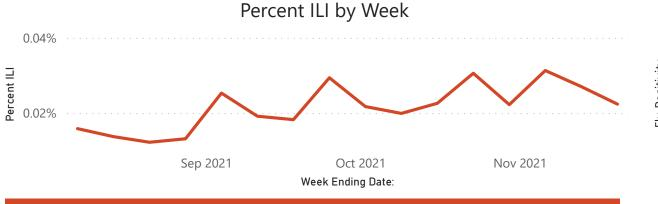




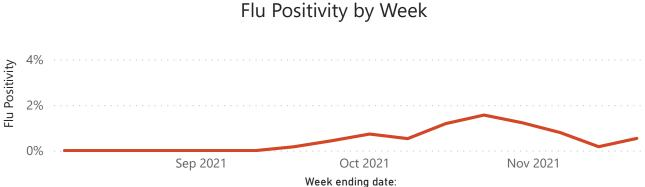
North Dakota Department of Health

Last updated by Levi Schlosser on 11/23/2021

**Outpatient Influenza-like Illness (ILI)** The NDDoH participates in the national U.S. Outpatient Influenza-like Illness Surveillance Network (ILINet). Data from participating outpatient providers in north Dakota are pooled to create a state-wide estimate for the weekly percent of healthcare visists due to influenza-like illness (ILI). Patients presenting with a fever of 100 degrees or greater AND a cough and/or sore throat are considered to have ILI. For more information on state and national ILINet data, see <u>FluView</u> Interactive **Sentinel Laboratory Data** The NDDoH receives influenza and RSV testing data from participating sentinel laboratories across the state. The total number of positive tests and the total number of tests conducted are reported and used to create a state-wide percent positivity statistic. For influenza, percent positivity of 10% or greater indicates 'season level' influenza activity.



Week Ending Date:	Total # of Patients Seen for Any Reason	Percent ILI
Saturday, October 16, 2021	3,585	0.02%
Saturday, October 23, 2021	3,891	0.03%
Saturday, October 30, 2021	3,868	0.02%
Saturday, November 06, 2021	3,832	0.03%
Saturday, November 13, 2021	3,702	0.03%
Saturday, November 20, 2021	3,442	0.02%
Total	22,320	0.03%



#### Week ending date: Total Number of Specimens Tested Flu Positivity Saturday, October 16, 2021 673 1.19% Saturday, October 23, 2021 768 1.56% Saturday, October 30, 2021 653 1.23% Saturday, November 06, 2021 0.79% 883 Saturday, November 13, 2021 581 0.17% Saturday, November 20, 2021 559 0.54% **Total** 4.117 0.95%



## **2021-2022 Influenza Weekly Report** North Dakota Department of Health

During the influenza season, increases in the **school absenteeism** data cab be used as an early indicator for influenza circulation. The NDDoH received absenteeism data from a majority of schools in the state. Data here include absences for all reasons.



During the influenza season, **influenza outbreaks** are common anywhere people gather, including schools, child care centers, long-term care facilities, and health care facilities. Outbreaks of influenza or influenza-like illness may be reported to the NDDoH. The following outbreaks have been reported this season.

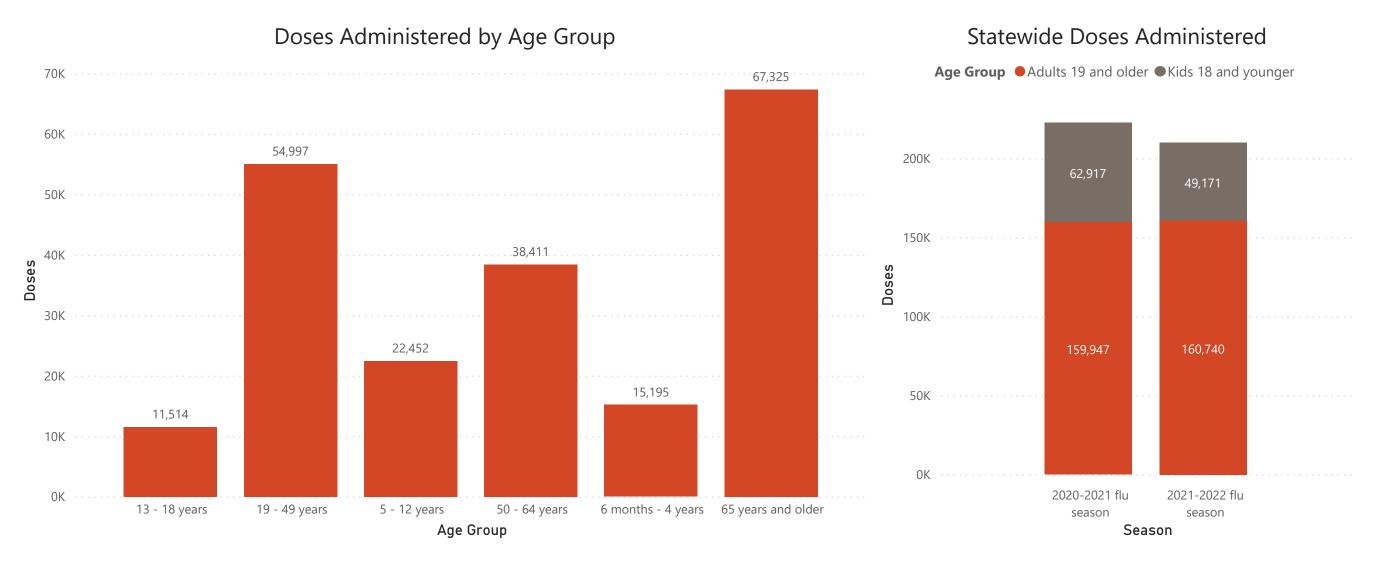


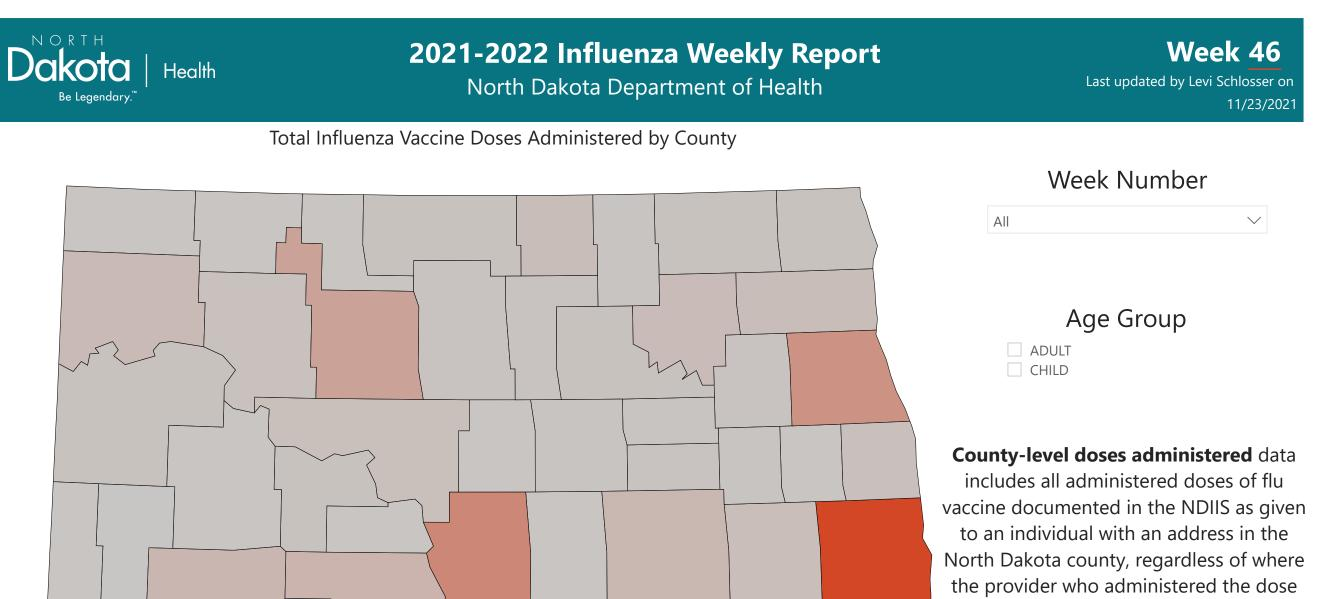


## **2021-2022 Influenza Weekly Report** North Dakota Department of Health

Week 46 Last updated by Levi Schlosser on 11/23/2021

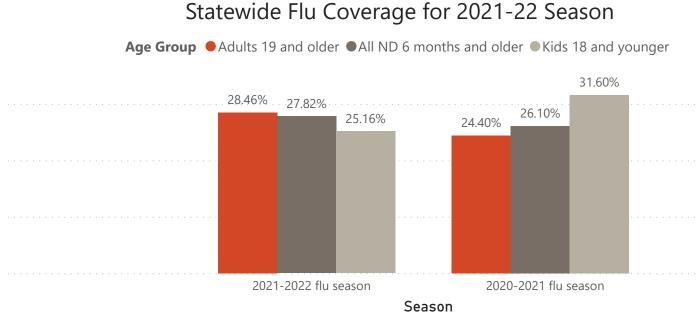
**Influenza vaccine doses administered** data from the North Dakota Immunization Information System (NDIIS) includes all administered doses of flu vaccine documented in the NDIIS to records with a North Dakota address. Adult immunizations do not have to be reported to the NDIIS so there may be more influenza vaccine doses being administered that are not reported to the NDIIS. Age groups are determined base on age at time of vaccination.





was located.

North Dakota Department of Health



#### NDIIS data can also be used to estimate the percent of North Dakotans in each age group that have received at least one dose of influenza vaccine so far this flu season. NDIIS records included in **statewide coverage rates** must have a North Dakota address.

Adult immunizations do not have to be reported to the NDIIS so adult coverage rates may be higher.



NORTH

Dakota

30%

20%

10%

0%

30%

**Rate** 20%

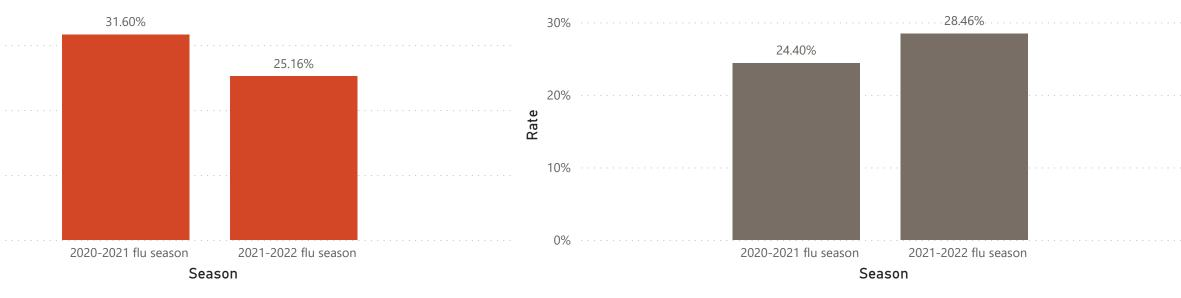
10%

0%

Rate

Be Legendary

Health

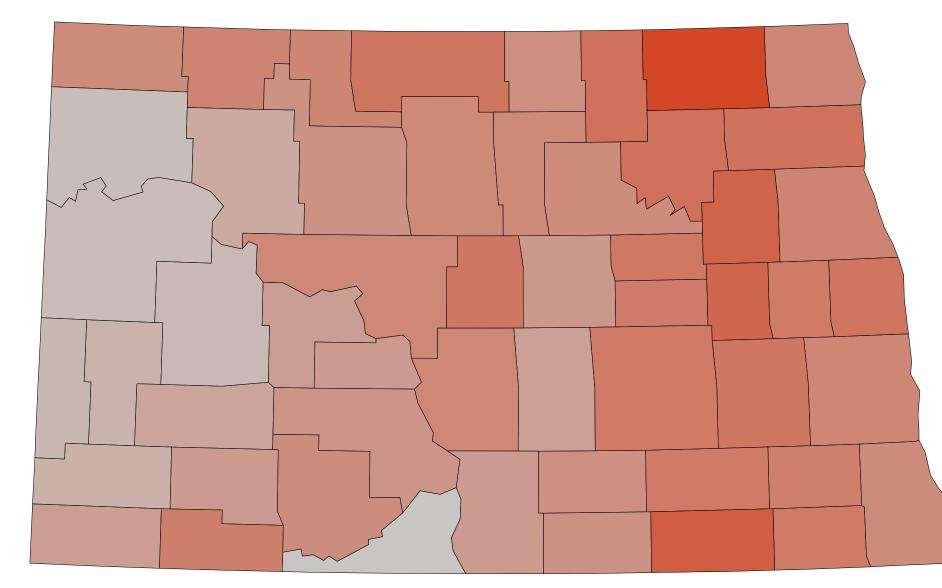


#### Statewide Flu Coverage for Adults >= 19



North Dakota Department of Health

Influenza Vaccine County Coverage Rates



#### Week 46 Last updated by Levi Schlosser on 11/23/2021

 $\checkmark$ 

### Week Number

WEEK45

Age Group

**County-level coverage rate** data is calculated for the percent of North Dakotans in each age group that have received at least one dose of influenza vaccine so far this flu season and live in the selected North Dakota county.