

North Dakota Department of Health

Week 40

Last updated by Levi Schlosser on 10/12/2021

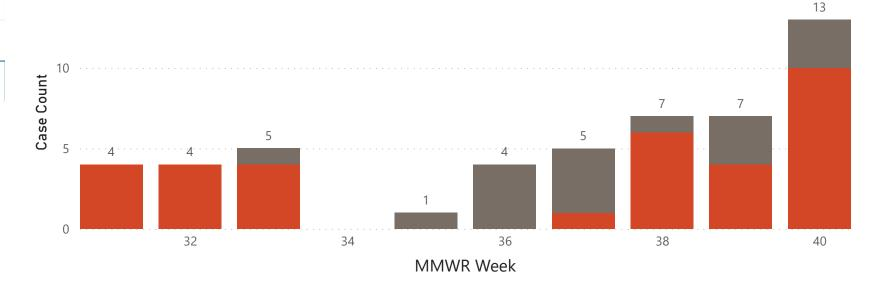
The 2021-22 influenza season is well underway, and in the previous week we saw 13 new laboratory-confirmed cases of influenza in North Dakota. Influenza activity can vary greatly from season to season, and it is still too early to say what the predominant subtype will be this season. The best way to prevent illness due to influenza is to get the influenza vaccination as soon as it is available for you- for more information regarding influenza vaccination, please visit health.nd.gov/immunize

	Last Week	Season Total
New Influenza Cases:	13	50
Outpatient Visits for Influenza-like Illness:	0.02%	0.02%
Laboratory Specimens Positive for Influenza:	0.58%	0.36%
Percentage of Students Absent from School:	0.58%	1.96%
New Hospitalizations due to Influenza:	0	0
New Deaths due to Influenza:	0	0

Subtype	Cases in Previous Week	Total for Season
Influenza A	10	33
Influenza B	3	17
Total	13	50

Influenza Cases by Week Number

Subtype ● Influenza A ● Influenza B





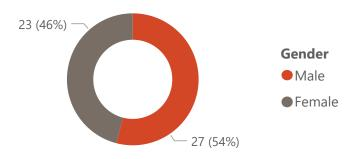
North Dakota Department of Health

Week 40

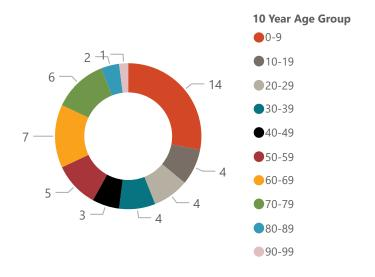
Last updated by Levi Schlosser on 10/12/2021

Laboratory-confirmed influenza is a reportable disease in North Dakota. Influenza "cases" include people that have tested positive for influenza in a healthcare setting. It does not include people with influenza who did not seek healthcare, or were diagnosed without a lab test, which is common. The true number of people in North Dakota is underrepresented, but case data allows us where influenza is circulating and in what populations. It also provides context regarding how the current season compares with previous seasons. Find more information about cases on ndflu.com

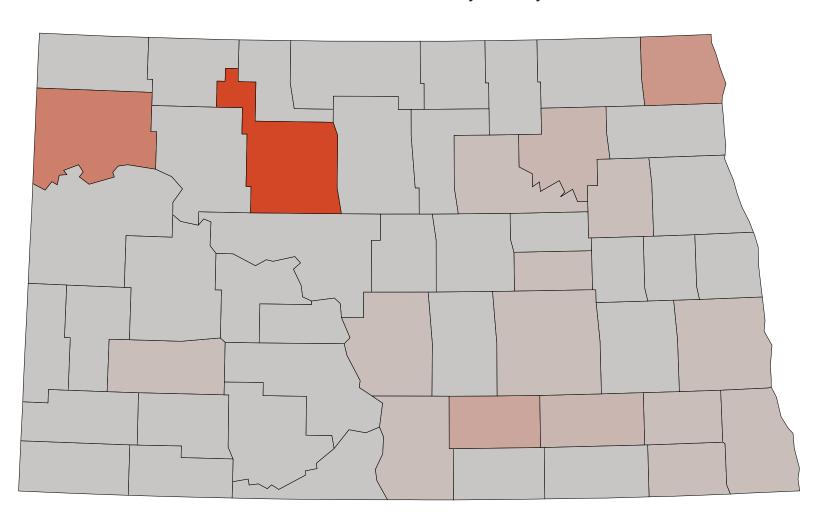
Influenza Cases by Gender



Influenza Cases by Age Group



Total Influenza Cases by County





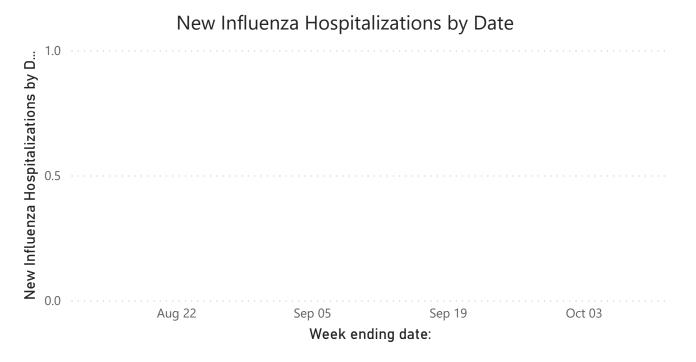
Week 40

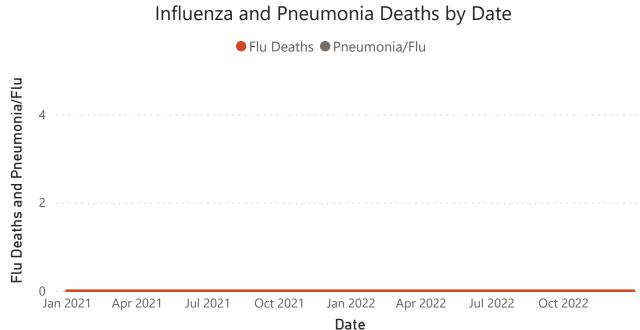
Last updated by Levi Schlosser on 10/12/2021

North Dakota Department of Health

Influenza Hospitalization information is collected via daily aggregated reports to the NDDoH. Because this surveillance methodology is new this year, hospitalization numbers this year may not be comparable to previous years.

Influenza Death information is obtained from Vital Records, and is based on the listed cause of death on the individuals death certificate.





New Weekly Hospitalizations

OTotal Hospitalizations for Season

OFlu Deaths

584

Pneumonia/Flu



Week 40 ast undated by Levi Schlosser of

North Dakota Department of Health

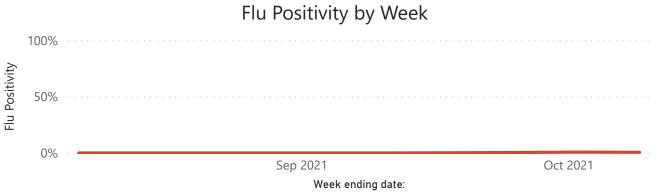
Last updated by Levi Schlosser on 10/12/2021

Outpatient Influenza-like Illness (ILI) The NDDoH participates in the national U.S. Outpatient Influenza-like Illness Surveillance Network (ILINet). Data from participating outpatient providers in north Dakota are pooled to create a state-wide estimate for the weekly percent of healthcare visists due to influenza-like illness (ILI). Patients presenting with a fever of 100 degrees or greater AND a cough and/or sore throat are considered to have ILI. For more information on state and national ILINet data, see FluView Interactive

Sentinel Laboratory Data The NDDoH receives influenza and RSV testing data from participating sentinel laboratories across the state. The total number of positive tests and the total number of tests conducted are reported and used to create a state-wide percent positivity statistic. For influenza, percent positivity of 10% or greater indicates 'season level' influenza activity.



Week Ending Date:	Total # of Patients Seen for Any Reason	Percent ILI
Saturday, September 4, 2021	2,490	0.03%
Saturday, September 11, 2021	3,759	0.02%
Saturday, September 18, 2021	3,947	0.02%
Saturday, September 25, 2021	2,382	0.03%
Saturday, October 2, 2021	3,498	0.02%
Saturday, October 9, 2021	3,812	0.02%
Total	19,888	0.02%



Week ending date:	Total Number of Specimens Tested	Flu Positivity
Saturday, September 4, 2021	170	0.00%
Saturday, September 11, 2021	210	0.00%
Saturday, September 18, 2021	603	0.17%
Saturday, September 25, 2021	695	0.43%
Saturday, October 2, 2021	547	0.73%
Saturday, October 9, 2021	519	0.58%
Total	2,744	0.40%

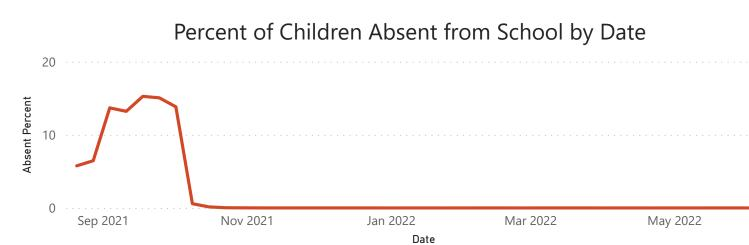


Week 40

Last updated by Levi Schlosser on 10/12/2021

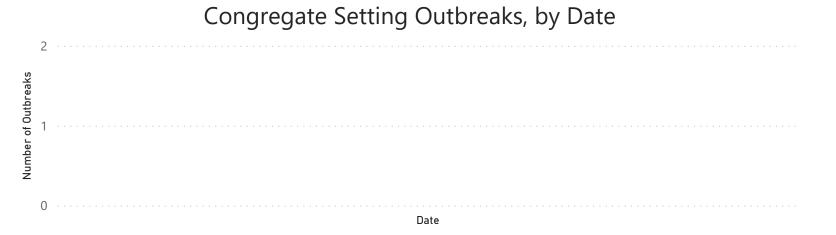
North Dakota Department of Health

During the influenza season, increases in the **school absenteeism** data cab be used as an early indicator for influenza circulation. The NDDoH received absenteeism data from a majority of schools in the state. Data here include absences for all reasons.



Week End Date	Total Enrollment	Percent Absent
Saturday, October 2, 2021	124,892	13.83%
Saturday, September 25, 2021	123,359	15.06%
Saturday, September 18, 2021	122,989	15.27%
Saturday, October 9, 2021	122,850	0.58%
Saturday, September 11, 2021	122,400	13.22%

During the influenza season, **influenza outbreaks** are common anywhere people gather, including schools, child care centers, long-term care facilities, and health care facilities. Outbreaks of influenza or influenza-like illness may be reported to the NDDoH. The following outbreaks have been reported this season.



Number of Outbreaks | Congregate Setting Type

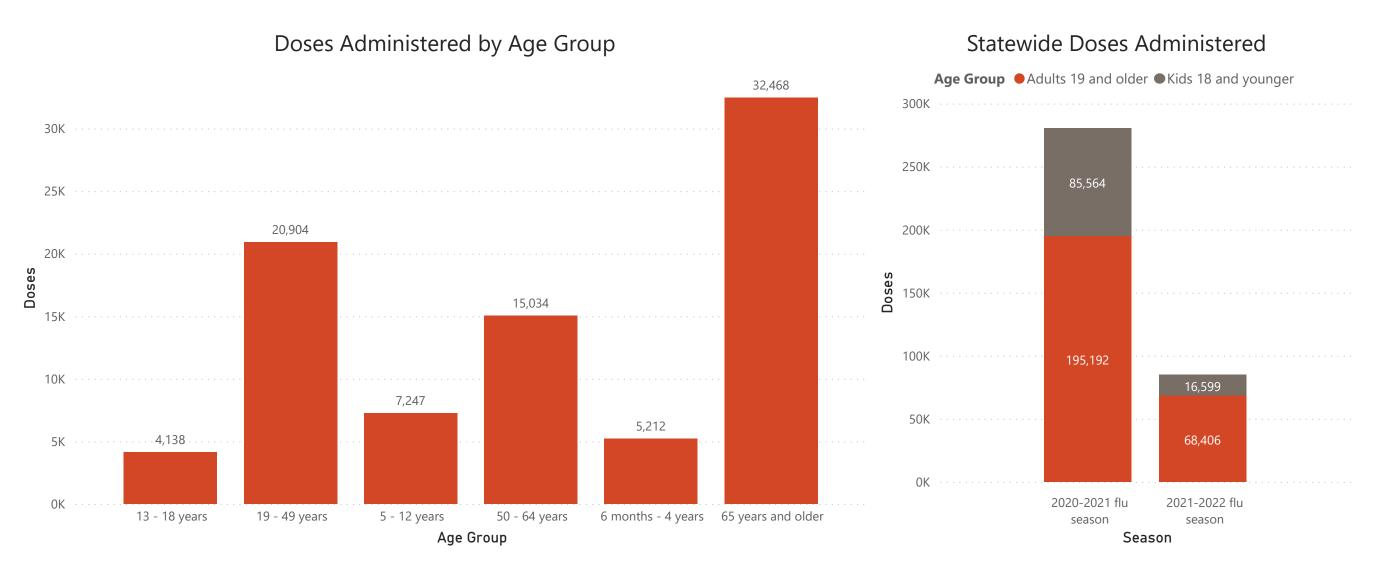


North Dakota Department of Health

Week 40

Last updated by Levi Schlosser on 10/12/2021

Influenza vaccine doses administered data from the North Dakota Immunization Information System (NDIIS) includes all administered doses of flu vaccine documented in the NDIIS to records with a North Dakota address. Adult immunizations do not have to be reported to the NDIIS so there may be more influenza vaccine doses being administered that are not reported to the NDIIS. Age groups are determined base on age at time of vaccination.



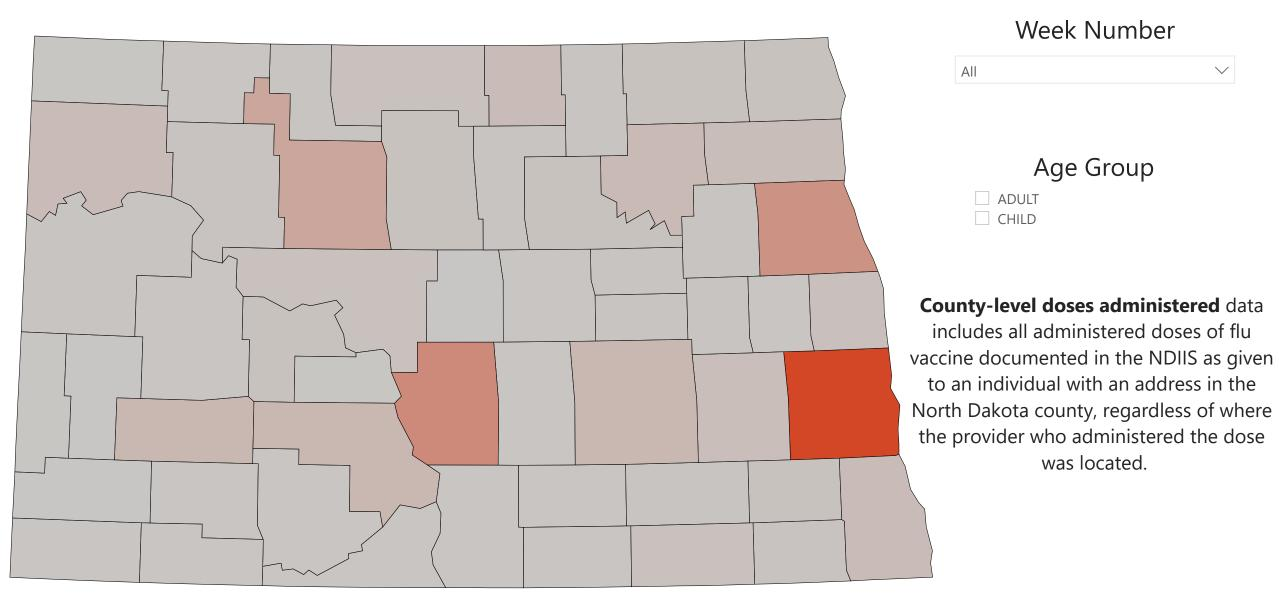


North Dakota Department of Health

Week 40

Last updated by Levi Schlosser on 10/12/2021

Total Influenza Vaccine Doses Administered by County





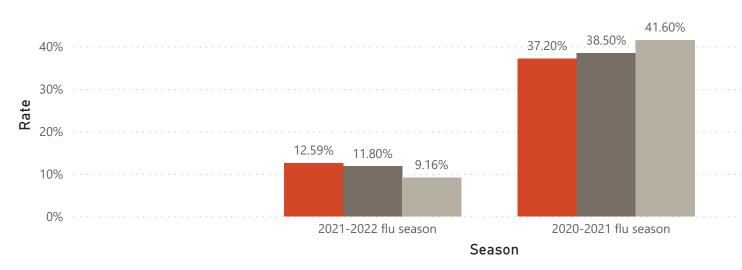
North Dakota Department of Health

Week 40

Last updated by Levi Schlosser on 10/12/202

Statewide Flu Coverage for 2021-22 Season

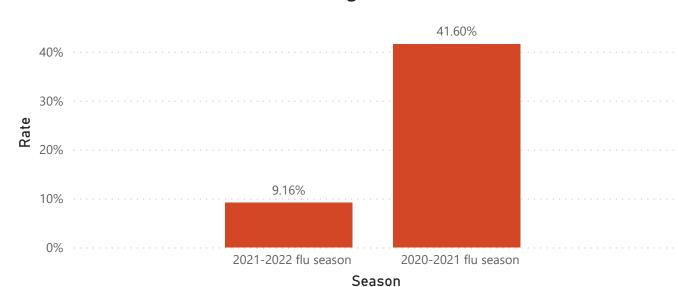




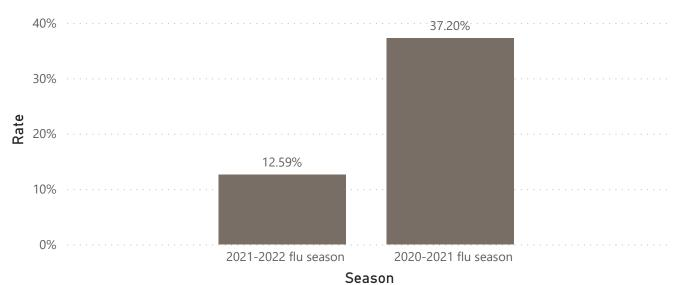
NDIIS data can also be used to estimate the percent of North Dakotans in each age group that have received at least one dose of influenza vaccine so far this flu season. NDIIS records included in **statewide coverage rates** must have a North Dakota address.

Adult immunizations do not have to be reported to the NDIIS so adult coverage rates may be higher.

Statewide Flu Coverage for Children <=18



Statewide Flu Coverage for Adults >= 19





North Dakota Department of Health

Week 40

Last updated by Levi Schlosser on 10/12/2021

Total Influenza Vaccine Doses Administered by County

