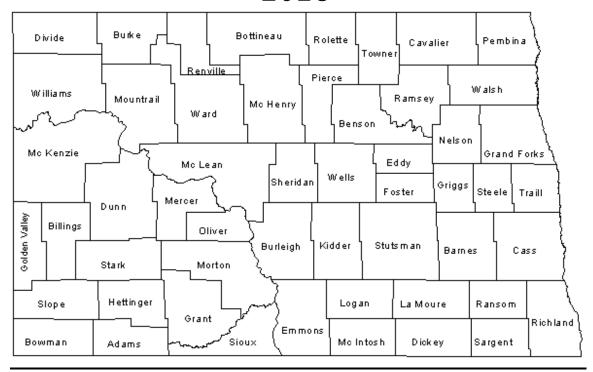
NORTH DAKOTA OCCURRENCE INDUCED TERMINATION OF PREGNANCY DATA 2018





Division of Vital Records

Direct Comments or Questions to: Carmell Barth (701) 328-2303 vitalrec@nd.gov

MISSION STATEMENT NORTH DAKOTA STATE DEPARTMENT OF HEALTH

We, as public employees, are dedicated to the goal of assuring that North Dakota is a healthy place to live and to the belief that each person should have an equal opportunity to enjoy good health. To accomplish this mission, we are committed to the promotion of healthy lifestyles, protection and enhancement of the environment, and provision of quality health care services for the people of North Dakota.

Promoting A Healthier Tomorrow

NORTH DAKOTA OCCURRENCE INDUCED TERMINATION OF PREGNANCY DATA

It should be understood that all data, concerning induced termination of pregnancy reported by the North Dakota Department of Health, Division of Vital Records, is based on events that occur within North Dakota only. North Dakota participates in a Vital Events Exchange Agreement with the rest of the United States and Canada to exchange information on vital events. North Dakota birth and death events occurring out of state are reported back to the Division of Vital Records on a regular basis. Induced termination of pregnancy is not included in this agreement.

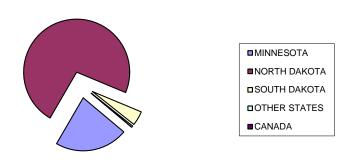
Because no complete number of resident events is available, no rates are calculated. If the reader is interested in ratios, based on the number of live births or pregnancies, he should contact the Division of Vital Records at the contact information listed on the cover of this report.

To insure confidentiality of the individual, cross tabulation of this sensitive data set is limited. If requesting further data, no values that occur less than five times are reported.

INDUCED TERMINATION OF PREGNANCY BY STATE OF RESIDENCE

STATE OF RESIDENCE	NUMBER OF EVENTS
MINNESOTA	254
NORTH DAKOTA	832
SOUTH DAKOTA	50
OTHER STATES	5
CANADA	0
OCCURRENCE TOTAL	1141

NORTH DAKOTA OCCURRENCE INDUCED TERMINATION OF PREGNANCY BY STATE OF RESIDENCE, 2018



INDUCED TERMINATION OF PREGNANCY BY GOVERNOR'S PLANNING REGION OF RESIDENCE

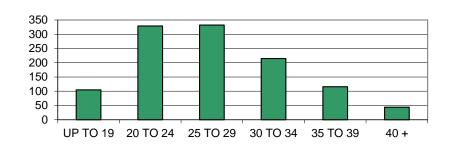
REGION	NUMBER OF EVENTS
OUT OF STATE I II III IV V VI	309 47 122 32 91 322 31
VIII	31
OCCURRENCE TOTAL	1141

INDUCED TERMINATION OF PREGNANCY BY AGE OF WOMAN

NUMBER OF EVENTS
105
329
332
215
116
44

OCCURRENCE TOTAL

NORTH DAKOTA OCCURRENCE INDUCED TERMINATION OF PREGNANCY BY AGE GROUP, 2018



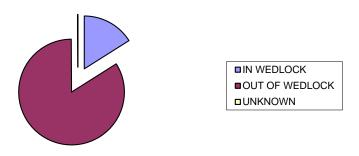
INDUCED TERMINATION OF PREGNANCY BY LEVEL OF EDUCATION

LEVEL OF EDUCATION	NUMBER OF EVENTS
LESS THAN HIGH SCHOOL DIPLOMA	146
HIGH SCHOOL DIPLOMA	383
SOME COLLEGE	139
ASSOCIATE DEGREE	236
FOUR YEAR COLLEGE DEGREE	157
GRADUATE LEVEL COLLEGE	53
NOT STATED	41
OCCURRENCE TOTAL	1155

INDUCED TERMINATION OF PREGNANCY BY WEDLOCK STATUS

WEDLOCK STATUS	NUMBER OF EVENTS
IN WEDLOCK	183
OUT OF WEDLOCK	957
UNKNOWN	1
OCCURRENCE TOTAL	1141

NORTH DAKOTA OCCURRENCE INDUCED TERMINATION OF PREGNANCY BY WEDLOCK STATUS, 2018



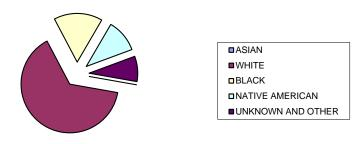
INDUCED TERMINATION OF PREGNANCY BY NUMBER OF LIVING CHILDREN

NUMBER OF LIVING CHILDREN	NUMBER OF EVENTS
NONE	442
ONE	241
TWO THREE	222 137
FOUR	68
FIVE OR MORE	31
OCCURRENCE TOTAL	1141

INDUCED TERMINATION OF PREGNANCY BY RACE

RACE	NUMBER OF EVENTS
ASIAN	
WHITE	736
BLACK	184
NATIVE AMERICAN	125
UNKNOWN AND OTHER	96
OCCURRENCE TOTAL	1141

NORTH DAKOTA OCCURRENCE INDUCED TERMINATION OF PREGNANCY BY RACE OF WOMAN, 2018



INDUCED TERMINATION OF PREGNANCY BY NUMBER OF PREVIOUS INDUCED TERMINATIONS

NUMBER OF PREVIOUS INDUCED TERMINATIONS	NUMBER OF EVENTS
NONE	722
ONE	250
TWO	106
THREE	39
FOUR OR MORE	24
OCCURRENCE TOTAL	1141

INDUCED TERMINATION OF PREGNANCY BY WEEKS GESTATION

WEEKS GESTATION	NUMBER OF EVENTS
UNKNOWN	0
FIVE OR LESS	125
SIX	265
SEVEN	219
EIGHT	157
NINE	120
TEN	75
ELEVEN	52
TWELVE	26
THIRTEEN	38
FOURTEEN	32
FIFTEEN	22
SIXTEEN OR MORE	10
OCCURRENCE TOTAL	1141

INDUCED TERMINATION OF PREGNANCY BY MONTH OF TERMINATION

MONTH OF TERMINATION	NUMBER OF EVENTS
JANUARY	114
FEBRUARY	98
MARCH	89
APRIL	104
MAY	103
JUNE	90
JULY	88
AUGUST	113
SEPTEMBER	91
OCTOBER	106
NOVEMBER	82
DECEMBER	63
OCCURRENCE TOTAL	1141

NORTH DAKOTA OCCURRENCE INDUCED TERMINATION OF PREGNANCY BY MONTH OF OCCURRENCE, 2018

