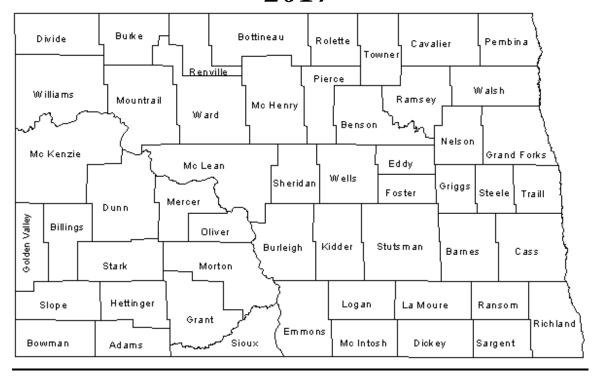
NORTH DAKOTA OCCURRENCE INDUCED TERMINATION OF PREGNANCY DATA 2017





Division of Vital Records

Direct Comments or Questions to: Carmell Barth (701) 328-2303 vitalrec@nd.gov

MISSION STATEMENT NORTH DAKOTA STATE DEPARTMENT OF HEALTH

We, as public employees, are dedicated to the goal of assuring that North Dakota is a healthy place to live and to the belief that each person should have an equal opportunity to enjoy good health. To accomplish this mission, we are committed to the promotion of healthy lifestyles, protection and enhancement of the environment, and provision of quality health care services for the people of North Dakota.

Promoting A Healthier Tomorrow

NORTH DAKOTA OCCURRENCE INDUCED TERMINATION OF PREGNANCY DATA

It should be understood that all data, concerning induced termination of pregnancy reported by the North Dakota Department of Health, Division of Vital Records, is based on events that occur within North Dakota only. North Dakota participates in a Vital Events Exchange Agreement with the rest of the United States and Canada to exchange information on vital events. North Dakota birth and death events occurring out of state are reported back to the Division of Vital Records on a regular basis. Induced termination of pregnancy is not included in this agreement.

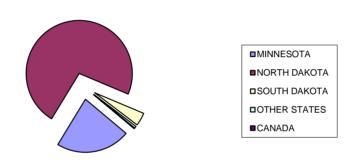
Because no complete number of resident events is available, no rates are calculated. If the reader is interested in ratios, based on the number of live births or pregnancies, he should contact the Division of Vital Records at the contact information listed on the cover of this report.

To insure confidentiality of the individual, cross tabulation of this sensitive data set is limited. If requesting further data, no values that occur less than five times are reported.

INDUCED TERMINATION OF PREGNANCY BY STATE OF RESIDENCE

STATE OF RESIDENCE	NUMBER OF EVENTS
MINNESOTA	261
NORTH DAKOTA	839
SOUTH DAKOTA	46
OTHER STATES	7
CANADA	2
OCCURRENCE TOTAL	1155

NORTH DAKOTA OCCURRENCE INDUCED TERMINATION OF PREGNANCY BY STATE OF RESIDENCE, 2017



INDUCED TERMINATION OF PREGNANCY BY GOVERNOR'S PLANNING REGION OF RESIDENCE

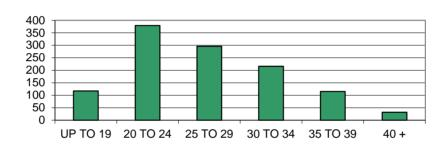
REGION	NUMBER OF EVENTS
OUT OF STATE	316
1	61
II	109
III	30
IV	101
V	316
VI	39
VII	147
VIII	36
OCCURRENCE TOTAL	1155

INDUCED TERMINATION OF PREGNANCY BY AGE OF WOMAN

AGE GROUP	NUMBER OF EVENTS
UP TO 19	117
20 TO 24	379
25 TO 29	296
30 TO 34	216
35 TO 39	115
40 +	32

OCCURRENCE TOTAL

NORTH DAKOTA OCCURRENCE INDUCED TERMINATION OF PREGNANCY BY AGE GROUP, 2017



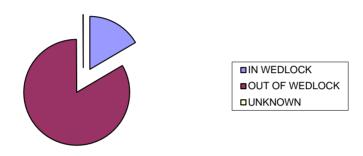
INDUCED TERMINATION OF PREGNANCY BY LEVEL OF EDUCATION

LEVEL OF EDUCATION	NUMBER OF EVENTS
LESS THAN HIGH SCHOOL DIPLOMA	146
HIGH SCHOOL DIPLOMA	383
SOME COLLEGE	139
ASSOCIATE DEGREE	236
FOUR YEAR COLLEGE DEGREE	157
GRADUATE LEVEL COLLEGE	53
NOT STATED	41
OCCURRENCE TOTAL	1155

INDUCED TERMINATION OF PREGNANCY BY WEDLOCK STATUS

WEDLOCK STATUS	NUMBER OF EVENTS
IN WEDLOCK OUT OF WEDLOCK UNKNOWN	191 963 1
OCCURRENCE TOTAL	1155

NORTH DAKOTA OCCURRENCE INDUCED TERMINATION OF PREGNANCY BY WEDLOCK STATUS, 2017



INDUCED TERMINATION OF PREGNANCY BY NUMBER OF LIVING CHILDREN

NUMBER OF LIVING CHILDREN	NUMBER OF EVENTS
NONE	470
ONE	246
TWO	232
THREE	114
FOUR	62
FIVE OR MORE	31
OCCURRENCE TOTAL	1155

INDUCED TERMINATION OF PREGNANCY BY RACE

RACE	NUMBER OF EVENTS
ASIAN	24
WHITE	794
BLACK	169
NATIVE AMERICAN	119
UNKNOWN AND OTHER	49
OCCURRENCE TOTAL	1155

NORTH DAKOTA OCCURRENCE INDUCED TERMINATION OF PREGNANCY BY RACE OF WOMAN, 2017



INDUCED TERMINATION OF PREGNANCY BY NUMBER OF PREVIOUS INDUCED TERMINATIONS

NUMBER OF PREVIOUS INDUCED TERMINATIONS	NUMBER OF EVENTS
NONE	764
ONE	232
TWO	89
THREE	42
FOUR OR MORE	28
OCCURRENCE TOTAL	1155

INDUCED TERMINATION OF PREGNANCY BY WEEKS GESTATION

WEEKS GESTATION	NUMBER OF EVENTS
UNKNOWN	0
FIVE OR LESS	160
SIX	244
SEVEN	203
EIGHT	142
NINE	113
TEN	70
ELEVEN	61
TWELVE	54
THIRTEEN	39
FOURTEEN	34
FIFTEEN	19
SIXTEEN OR MORE	16
OCCURRENCE TOTAL	1155

INDUCED TERMINATION OF PREGNANCY BY MONTH OF TERMINATION

MONTH OF TERMINATION	NUMBER OF EVENTS
JANUARY	89
FEBRUARY	95
MARCH	96
APRIL	89
MAY	109
JUNE	98
JULY	89
AUGUST	115
SEPTEMBER	103
OCTOBER	80
NOVEMBER	102
DECEMBER	90
OCCURRENCE TOTAL	1155

NORTH DAKOTA OCCURRENCE INDUCED TERMINATION OF PREGNANCY BY MONTH OF OCCURRENCE, 2017

