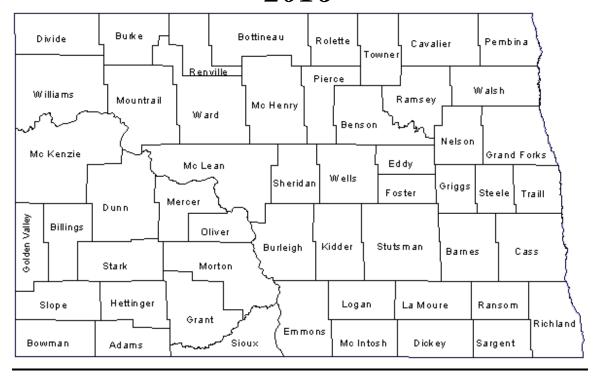
# NORTH DAKOTA OCCURRENCE INDUCED TERMINATION OF PREGNANCY DATA 2016





### **Division of Vital Records**

Direct Comments or Questions to: Carmell Barth (701) 328-2303 vitalrec@nd.gov

## MISSION STATEMENT NORTH DAKOTA STATE DEPARTMENT OF HEALTH

We, as public employees, are dedicated to the goal of assuring that North Dakota is a healthy place to live and to the belief that each person should have an equal opportunity to enjoy good health. To accomplish this mission, we are committed to the promotion of healthy lifestyles, protection and enhancement of the environment, and provision of quality health care services for the people of North Dakota.

**Promoting A Healthier Tomorrow** 

### NORTH DAKOTA OCCURRENCE INDUCED TERMINATION OF PREGNANCY DATA

It should be understood that all data, concerning induced termination of pregnancy reported by the North Dakota Department of Health, Division of Vital Records, is based on events that occur within North Dakota only. North Dakota participates in a Vital Events Exchange Agreement with the rest of the United States and Canada to exchange information on vital events. North Dakota birth and death events occurring out of state are reported back to the Division of Vital Records on a regular basis. Induced termination of pregnancy is not included in this agreement.

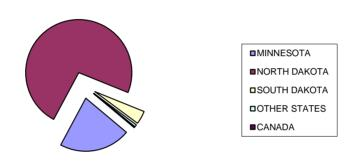
Because no complete number of resident events is available, no rates are calculated. If the reader is interested in ratios, based on the number of live births or pregnancies, he should contact the Division of Vital Records at the contact information listed on the cover of this report.

To insure confidentiality of the individual, cross tabulation of this sensitive data set is limited. If requesting further data, no values that occur less than five times are reported.

### INDUCED TERMINATION OF PREGNANCY BY STATE OF RESIDENCE

STATE OF RESIDENCE	NUMBER OF EVENTS
MINNESOTA	252
NORTH DAKOTA	850
SOUTH DAKOTA	47
OTHER STATES	8
CANADA	3
OCCURRENCE TOTAL	1160

# NORTH DAKOTA OCCURRENCE INDUCED TERMINATION OF PREGNANCY BY STATE OF RESIDENCE, 2016



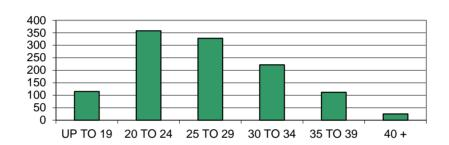
# INDUCED TERMINATION OF PREGNANCY BY GOVERNOR'S PLANNING REGION OF RESIDENCE

REGION	NUMBER OF EVENTS
OUT OF STATE	310
1	53
II	106
III	37
IV	109
V	324
VI	32
VII	148
VIII	41
OCCURRENCE TOTAL	1160

### INDUCED TERMINATION OF PREGNANCY BY AGE OF WOMAN

AGE GROUP	NUMBER OF EVENTS
UP TO 19	115
20 TO 24	358
25 TO 29	328
30 TO 34	222
35 TO 39	112
40 +	25
OCCURRENCE TOTAL	1160

# NORTH DAKOTA OCCURRENCE INDUCED TERMINATION OF PREGNANCY BY AGE GROUP, 2016



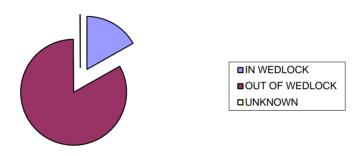
### INDUCED TERMINATION OF PREGNANCY BY LEVEL OF EDUCATION

LEVEL OF EDUCATION	NUMBER OF EVENTS
LESS THAN HIGH SCHOOL DIPLOMA	127
HIGH SCHOOL DIPLOMA SOME COLLEGE	379 144
ASSOCIATE DEGREE FOUR YEAR COLLEGE DEGREE	254 147
GRADUATE LEVEL COLLEGE NOT STATED	59 50
OCCURRENCE TOTAL	1160

### INDUCED TERMINATION OF PREGNANCY BY WEDLOCK STATUS

WEDLOCK STATUS	NUMBER OF EVENTS
IN WEDLOCK OUT OF WEDLOCK UNKNOWN	195 964 1
OCCURRENCE TOTAL	1160

# NORTH DAKOTA OCCURRENCE INDUCED TERMINATION OF PREGNANCY BY WEDLOCK STATUS, 2016



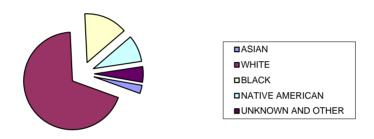
### INDUCED TERMINATION OF PREGNANCY BY NUMBER OF LIVING CHILDREN

NUMBER OF LIVING CHILDREN	NUMBER OF EVENTS
NONE	447
ONE	274
TWO	246
THREE	121
FOUR	48
FIVE OR MORE	24
OCCURRENCE TOTAL	1160

### INDUCED TERMINATION OF PREGNANCY BY RACE

RACE	NUMBER OF EVENTS
ASIAN	32
WHITE	797
BLACK	168
NATIVE AMERICAN	103
UNKNOWN AND OTHER	60
OCCURRENCE TOTAL	1160

# NORTH DAKOTA OCCURRENCE INDUCED TERMINATION OF PREGNANCY BY RACE OF WOMAN, 2016



# INDUCED TERMINATION OF PREGNANCY BY NUMBER OF PREVIOUS INDUCED TERMINATIONS

NUMBER OF PREVIOUS INDUCED TERMINATIONS	NUMBER OF EVENTS
NONE	730
ONE	288
TWO THREE	95 26
FOUR OR MORE	20
OCCURRENCE TOTAL	1160

### INDUCED TERMINATION OF PREGNANCY BY WEEKS GESTATION

WEEKS GESTATION	NUMBER OF EVENTS
UNKNOWN	0
FIVE OR LESS	148
SIX	243
SEVEN	201
EIGHT	180
NINE	123
TEN	72
ELEVEN	52
TWELVE	38
THIRTEEN	32
FOURTEEN	30
FIFTEEN	19
SIXTEEN OR MORE	22
OCCURRENCE TOTAL	1160

### INDUCED TERMINATION OF PREGNANCY BY MONTH OF TERMINATION

MONTH OF TERMINATION

MONTH OF TERMINATION	NUMBER OF EVENTS
JANUARY	81
FEBRUARY	92
MARCH	114
APRIL	105
MAY	95
JUNE	111
JULY	81
AUGUST	111
SEPTEMBER	95
OCTOBER	86
NOVEMBER	108
DECEMBER	81
OCCURRENCE TOTAL	1160

# NORTH DAKOTA OCCURRENCE INDUCED TERMINATION OF PREGNANCY BY MONTH OF OCCURRENCE, 2016

