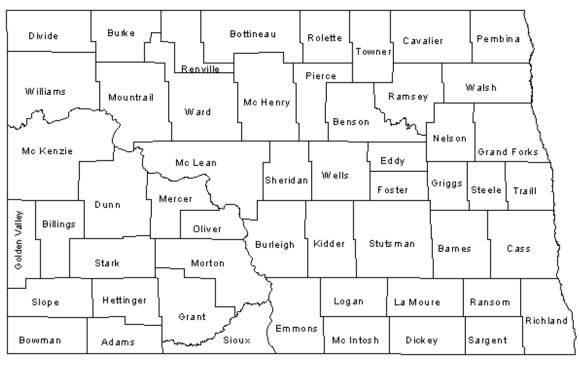
# NORTH DAKOTA OCCURRENCE INDUCED TERMINATION OF PREGNANCY DATA 2014





### **Division of Vital Records**

Direct Comments or Questions to: Carmell Barth (701) 328-2303 vitalrec@state.nd.us

## MISSION STATEMENT NORTH DAKOTA STATE DEPARTMENT OF HEALTH

We, as public employees, are dedicated to the goal of assuring that North Dakota is a healthy place to live and to the belief that each person should have an equal opportunity to enjoy good health. To accomplish this mission, we are committed to the promotion of healthy lifestyles, protection and enhancement of the environment, and provision of quality health care services for the people of North Dakota.

### **Promoting A Healthier Tomorrow**

#### NORTH DAKOTA OCCURRENCE INDUCED TERMINATION OF PREGNANCY DATA

It should be understood that all data, concerning induced termination of pregnancy reported by the North Dakota Department of Health, Division of Vital Records, is based on events that occur within North Dakota only. North Dakota participates in a Vital Events Exchange Agreement with the rest of the United States and Canada to exchange information on vital events. North Dakota birth and death events occurring out of state are reported back to the Division of Vital Records on a regular basis. Induced termination of pregnancy is not included in this agreement.

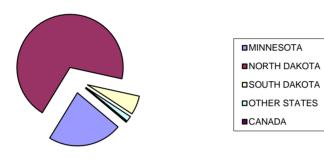
Because no complete number of resident events is available, no rates are calculated. If the reader is interested in ratios, based on the number of live births or pregnancies, he should contact the Division of Vital Records at the contact information listed on the cover of this report.

To insure confidentiality of the individual, cross tabulation of this sensitive data set is limited. If requesting further data, no values that occur less than five times are reported.

#### INDUCED TERMINATION OF PREGNANCY BY STATE OF RESIDENCE

STATE OF RESIDENCE	NUMBER OF EVENTS
MINNESOTA	286
NORTH DAKOTA	881
SOUTH DAKOTA	73
OTHER STATES	21
CANADA	3
OCCURRENCE TOTAL	1264

#### NORTH DAKOTA OCCURRENCE INDUCED TERMINATION OF PREGNANCY BY STATE OF RESIDENCE, 2014



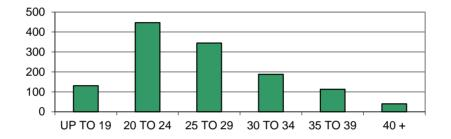
#### INDUCED TERMINATION OF PREGNANCY BY GOVERNOR'S PLANNING REGION OF RESIDENCE

REGION	NUMBER OF EVENTS
OUT OF STATE	383
1	48
II	136
III	36
IV	103
V	305
VI	46
VII	147
VIII	60
OCCURRENCE TOTAL	1264

#### INDUCED TERMINATION OF PREGNANCY BY AGE OF WOMAN

AGE GROUP	NUMBER OF EVENTS
UP TO 19	131
20 TO 24	447
25 TO 29	345
30 TO 34	188
35 TO 39	113
40 +	40
OCCURRENCE TOTAL	1264

#### NORTH DAKOTA OCCURRENCE INDUCED TERMINATION OF PREGNANCY BY AGE GROUP, 2014



#### INDUCED TERMINATION OF PREGNANCY BY LEVEL OF EDUCATION

LEVEL OF EDUCATION	NUMBER OF EVENTS
LESS THAN HIGH SCHOOL DIPLOMA	139
HIGH SCHOOL DIPLOMA	357
SOME COLLEGE	261
ASSOCIATE DEGREE	223
FOUR YEAR COLLEGE DEGREE	190
GRADUATE LEVEL COLLEGE	42
NOT STATED	52
OCCURRENCE TOTAL	1264

#### INDUCED TERMINATION OF PREGNANCY BY WEDLOCK STATUS

WEDLOCK STATUS	NUMBER OF EVENTS
IN WEDLOCK OUT OF WEDLOCK UNKNOWN	175 1084 5
OCCURRENCE TOTAL	1264

#### NORTH DAKOTA OCCURRENCE INDUCED TERMINATION OF PREGNANCY BY WEDLOCK STATUS, 2014



IN WEDLOCKOUT OF WEDLOCKUNKNOWN

INDUCED TERMINATION OF PREGNANCY BY NUMBER OF LIVING CHILDREN

NUMBER OF LIVING CHILDREN	NUMBER OF EVENTS
NONE	515
ONE	290
тwo	248
THREE	133
FOUR	54
FIVE OR MORE	24
OCCURRENCE TOTAL	1264

#### INDUCED TERMINATION OF PREGNANCY BY RACE

RACE	NUMBER OF EVENTS
ASIAN	43
WHITE	905
BLACK	93
NATIVE AMERICAN	154
UNKNOWN AND OTHER	69
OCCURRENCE TOTAL	1264

#### NORTH DAKOTA OCCURRENCE INDUCED TERMINATION OF PREGNANCY BY RACE OF WOMAN, 2014



ASIAN
WHITE
BLACK
NATIVE AMERICAN
UNKNOWN AND OTHER

#### INDUCED TERMINATION OF PREGNANCY BY NUMBER OF PREVIOUS INDUCED TERMINATIONS

NUMBER OF PREVIOUS INDUCED TERMINATIONS	NUMBER OF EVENTS
NONE	843
ONE	266
ТWO	99
THREE	31
FOUR OR MORE	25
OCCURRENCE TOTAL	1264

#### INDUCED TERMINATION OF PREGNANCY BY WEEKS GESTATION

WEEKS GESTATION	NUMBER OF EVENTS
UNKNOWN	0
FIVE OR LESS	79
SIX	270
SEVEN	251
EIGHT	188
NINE	164
TEN	80
ELEVEN	90
TWELVE	53
THIRTEEN	37
FOURTEEN	22
FIFTEEN	19
SIXTEEN OR MORE	11

OCCURRENCE TOTAL 1264

#### INDUCED TERMINATION OF PREGNANCY BY MONTH OF TERMINATION

MONTH OF TERMINATION	NUMBER OF EVENTS
JANUARY	92
FEBRUARY	117
MARCH	106
APRIL	126
MAY	86
JUNE	97
JULY	141
AUGUST	89
SEPTEMBER	87
OCTOBER	127
NOVEMBER	92
DECEMBER	104
OCCURRENCE TOTAL	1264

#### NORTH DAKOTA OCCURRENCE INDUCED TERMINATION OF PREGNANCY BY MONTH OF OCCURRENCE, 2014

