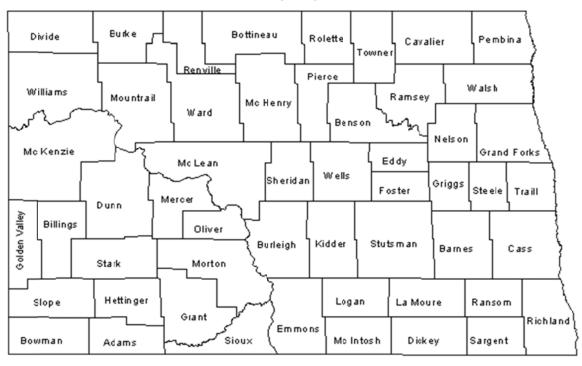
NORTH DAKOTA OCCURRENCE INDUCED TERMINATION OF PREGNANCY DATA 2013





Division of Vital Records

Direct Comments or Questions to: Carmell Barth (701) 328-2303 vitalrec@state.nd.us

MISSION STATEMENT NORTH DAKOTA STATE DEPARTMENT OF HEALTH

We, as public employees, are dedicated to the goal of assuring that North Dakota is a healthy place to live and to the belief that each person should have an equal opportunity to enjoy good health. To accomplish this mission, we are committed to the promotion of healthy lifestyles, protection and enhancement of the environment, and provision of quality health care services for the people of North Dakota.

Promoting A Healthier Tomorrow

NORTH DAKOTA OCCURRENCE INDUCED TERMINATION OF PREGNANCY DATA

It should be understood that all data, concerning induced termination of pregnancy reported by the North Dakota Department of Health, Division of Vital Records, is based on events that occur within North Dakota only. North Dakota participates in a Vital Events Exchange Agreement with the rest of the United States and Canada to exchange information on vital events. North Dakota birth and death events occurring out of state are reported back to the Division of Vital Records on a regular basis. Induced termination of pregnancy is not included in this agreement.

Because no complete number of resident events is available, no rates are calculated. If the reader is interested in ratios, based on the number of live births or pregnancies, he should contact the Division of Vital Records at the contact information listed on the cover of this report.

To insure confidentiality of the individual, cross tabulation of this sensitive data set is limited. If requesting further data, no values that occur less than five times are reported.

INDUCED TERMINATION OF PREGNANCY BY STATE OF RESIDENCE

STATE OF RESIDENCE	NUMBER OF EVENTS
MINNESOTA	322
NORTH DAKOTA	791
SOUTH DAKOTA	48
OTHER STATES	18
CANADA	3
OCCURRENCE TOTAL	1182

NORTH DAKOTA OCCURRENCE INDUCED TERMINATION OF PREGNANCY BY STATE OF RESIDENCE, 2013



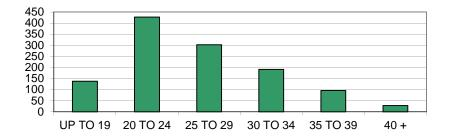
INDUCED TERMINATION OF PREGNANCY BY GOVERNOR'S PLANNING REGION OF RESIDENCE

REGION	NUMBER OF EVENTS
OUT OF STATE	391
1	36
II	103
III	33
IV	111
V	289
VI	37
VII	142
VIII	40
OCCURRENCE TOTAL	1182

INDUCED TERMINATION OF PREGNANCY BY AGE OF WOMAN

AGE GROUP	NUMBER OF EVENTS
UP TO 19	138
20 TO 24	427
25 TO 29	302
30 TO 34	191
35 TO 39	96
40 +	28
OCCURRENCE TOTAL	1182

NORTH DAKOTA OCCURRENCE INDUCED TERMINATION OF PREGNANCY BY AGE GROUP, 2013



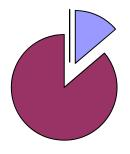
INDUCED TERMINATION OF PREGNANCY BY LEVEL OF EDUCATION

LEVEL OF EDUCATION	NUMBER OF EVENTS
LESS THAN HIGH SCHOOL DIPLOMA	150
HIGH SCHOOL DIPLOMA	343
SOME COLLEGE	448
FOUR YEAR COLLEGE DEGREE	181
GRADUATE LEVEL COLLEGE	47
NOT STATED	13
OCCURRENCE TOTAL	1182

INDUCED TERMINATION OF PREGNANCY BY WEDLOCK STATUS

WEDLOCK STATUS	NUMBER OF EVENTS
IN WEDLOCK OUT OF WEDLOCK UNKNOWN	163 1019 0
OCCURRENCE TOTAL	1182

NORTH DAKOTA OCCURRENCE INDUCED TERMINATION OF PREGNANCY BY WEDLOCK STATUS, 2013



IN WEDLOCKOUT OF WEDLOCKUNKNOWN

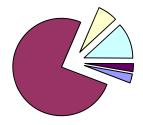
INDUCED TERMINATION OF PREGNANCY BY NUMBER OF LIVING CHILDREN

NUMBER OF LIVING CHILDREN	NUMBER OF EVENTS
NONE	487
ONE	301
тwo	215
THREE	108
FOUR	49
FIVE OR MORE	22
OCCURRENCE TOTAL	1182

INDUCED TERMINATION OF PREGNANCY BY RACE

RACE	NUMBER OF EVENTS
ASIAN WHITE	36 894
BLACK NATIVE AMERICAN	79 141
UNKNOWN AND OTHER	32
OCCURRENCE TOTAL	1182

NORTH DAKOTA OCCURRENCE INDUCED TERMINATION OF PREGNANCY BY RACE OF WOMAN, 2013



■ASIAN ■WHITE ■BLACK ■NATIVE AMERICAN ■UNKNOWN AND OTHER

INDUCED TERMINATION OF PREGNANCY BY NUMBER OF PREVIOUS INDUCED TERMINATIONS

NUMBER OF PREVIOUS INDUCED TERMINATIONS	NUMBER OF EVENTS
NONE	788
ONE	254
ТЖО	89
THREE	28
FOUR OR MORE	23
OCCURRENCE TOTAL	1182

INDUCED TERMINATION OF PREGNANCY BY WEEKS GESTATION

WEEKS GESTATION	NUMBER OF EVENTS
UNKNOWN	0
FIVE OR LESS	120
SIX	272
SEVEN	264
EIGHT	152
NINE	116
TEN	79
ELEVEN	56
TWELVE	48
THIRTEEN	29
FOURTEEN	30
FIFTEEN	11
SIXTEEN OR MORE	5
OCCURRENCE TOTAL	1182

1182

INDUCED TERMINATION OF PREGNANCY BY MONTH OF TERMINATION

MONTH OF TERMINATION	NUMBER OF EVENTS
JANUARY	125
FEBRUARY	93
MARCH	88
APRIL	94
МАҮ	106
JUNE	76
JULY	105
AUGUST	82
SEPTEMBER	92
OCTOBER	120
NOVEMBER	90
DECEMBER	111
OCCURRENCE TOTAL	1182

NORTH DAKOTA OCCURRENCE INDUCED TERMINATION OF PREGNANCY BY MONTH OF OCCURRENCE, 2013

