DAKOTA Be Legendary.

Health & Human Services



North Dakota Immunization Information System: School Reminder/Recall Report

A **Reminder** is communication to a student that he/she is *due now or on a future date* for immunization(s)

A **Recall** is communication to a student that he/she is *past due* for immunization(s)

The primary benefit of reminder/recall is to **improve timeliness and completion of school required immunizations** to prevent disease. The reminder/recall report is generated from the North Dakota Immunization Information System (NDIIS) based on the immunization forecaster and lists all students in your school who are coming due and/or are past due for school required immunizatons.

Each school is responsible for the immunization reminder/recall process for their students.

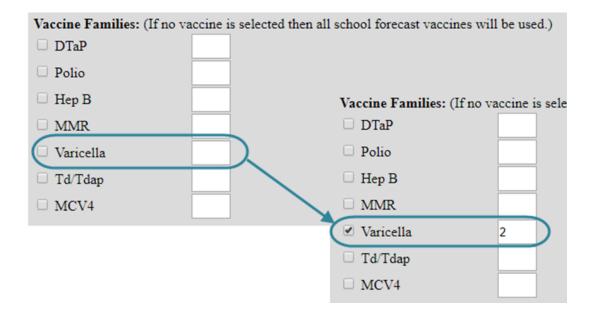
When conducting reminder/recall in the NDIIS, students will automatically be included based on their associated school and grade level. For this reason, the North Dakota Department of Health & Human Services (NDHHS) Immunization Unit recommends running the reminder/recall report after it has been verified that students from your school have the correct school and grade assigned in their individual NDIIS records.

yperlink from your	home screen.			
🔗 North Dakot	a Immunizati	on Inform	ation System	
Help				
ovider: RG Test Provider	~		/	
Client	Provider	Reminder/Recall		VFC Vaccine
• Search		e Reminder-Recall	Vaccine Ordering, Retu	urns and Wastages
Vaccine Management Lot Management	Reports Reports			
Vaccine Login				
) Select your scho	ool from the Sch	100I field dr	op-down box.	
			sed off of the patier	nťs last provider
visited wit	hout influenza v	accine.		
	C . I I T	••••••••••••••••••••••••••••••••••••••		
	School F	keminde	r Kecall	
	School Select	a School	۲	
	School Select	a School	٣	
School users will				have access to in
the NDIIS and the	only be able to e report can only	run the rep y be run for	ort for schools they one school at a tim	e. Only the school
the NDIIS and the you are logged in	only be able to e report can only under on your	run the rep y be run for NDIIS home	ort for schools they one school at a tim epage will be availa	e. Only the school ble to select in the
the NDIIS and the you are logged in	only be able to e report can only under on your	run the rep y be run for NDIIS home	ort for schools they one school at a tim	e. Only the school ble to select in the
the NDIIS and the you are logged in	only be able to e report can only under on your	run the rep y be run for NDIIS home	ort for schools they one school at a tim epage will be availa	e. Only the school ble to select in the
the NDIIS and the you are logged in So	only be able to e report can only under on your chool drop-dow	run the rep y be run for NDIIS home n list in the	ort for schools they one school at a tim epage will be availa	e. Only the school ble to select in the ort.
the NDIIS and the you are logged in So) Use the check b	only be able to e report can only under on your chool drop-down	run the rep y be run for NDIIS home n list in the which grac	ort for schools they one school at a tim epage will be availa reminder/recall repo de(s) you would like	e. Only the school ble to select in the ort. the report to pull.
the NDIIS and the you are logged in So) Use the check b	only be able to e report can only under on your chool drop-down	run the rep y be run for NDIIS home n list in the which grac	ort for schools they one school at a tim epage will be availa reminder/recall repo	e. Only the school ble to select in the ort. the report to pull.
the NDIIS and the you are logged in St) Use the check b • School us	only be able to e report can only under on your chool drop-down	run the rep y be run for NDIIS home n list in the which grac	ort for schools they one school at a tim epage will be availa reminder/recall repo de(s) you would like	e. Only the school ble to select in the ort. the report to pull.
the NDIIS and the you are logged in St) Use the check b • School us	only be able to e report can only under on your chool drop-down	run the rep y be run for NDIIS home n list in the which grac	ort for schools they one school at a tim epage will be availa reminder/recall repo de(s) you would like	e. Only the school ble to select in the ort. the report to pull.
the NDIIS and the you are logged in S) Use the check b • School us	only be able to e report can only under on your chool drop-down ooxes to indicate sers can run rem Grade:	run the rep y be run for NDIIS home n list in the which grac hinder/recall	ort for schools they one school at a tim epage will be availa reminder/recall repo de(s) you would like I for multiple grades	e. Only the school ble to select in the ort. the report to pull.
the NDIIS and the you are logged in St) Use the check b • School us	only be able to e report can only under on your chool drop-down oxes to indicate ers can run rem Grade: Pre-K	run the rep y be run for NDIIS home n list in the which grac hinder/recall	ort for schools they one school at a tim epage will be availa reminder/recall repo de(s) you would like I for multiple grades	e. Only the school ble to select in the ort. the report to pull.
the NDIIS and the you are logged in St) Use the check b • School us	only be able to e report can only under on your chool drop-down ooxes to indicate eers can run rem Grade: Pre-K S Kindergarten	run the rep y be run for NDIIS home n list in the which grac hinder/recall	ort for schools they one school at a tim epage will be availa reminder/recall repo de(s) you would like I for multiple grades	e. Only the school ble to select in the ort. the report to pull.
the NDIIS and the you are logged in Si .) Use the check b • School us	only be able to e report can only under on your chool drop-down oxes to indicate ers can run rem Grade: Pre-K Kindergarten 1	run the rep y be run for NDIIS home n list in the which grac hinder/recall	ort for schools they one school at a tim epage will be availa reminder/recall repo de(s) you would like I for multiple grades	e. Only the school ble to select in the ort. the report to pull.
the NDIIS and the you are logged in St 3.) Use the check b • School us	only be able to e report can only under on your chool drop-down ooxes to indicate eers can run rem Grade: Pre-K Scindergarten 1 2	run the rep y be run for NDIIS home n list in the which grac hinder/recall	ort for schools they one school at a tim epage will be availa reminder/recall repo de(s) you would like I for multiple grades	the report to pull.

next to the name.

- Only school-required immunizations are available for selection.
- Users can also indicate if they want the report to look for a specific dose in a vaccine series.

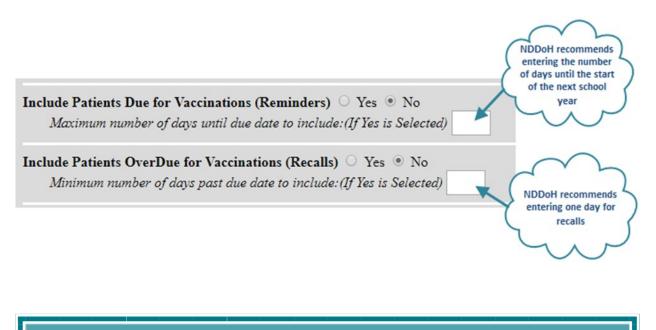
For Example: If you are a high school and you want to know how many of your current 10th, 11th, and 12th graders are still missing their second dose of varicella (chickenpox) before the start of the next school year, you would check the box next to the varicella and then enter a number two in the box next to the vaccine name. When you run the report, it will look at your students in the selected grades whose immunization forecast says they specifically need dose two of varicella vaccine.



If no vaccines are selected, then all vaccines will be included for which a student is due or past due.

If more than one vaccination is due or past due at the time the reminder/recall is run, all vaccinations will be accommodated in a single notification. There is no need to run multiple reports for multiple vaccines. that they are **coming due** for vaccination), recall (let students know they are **past due** for vaccination), or both.

• Schools are able to enter the number of days prior to the recommended due date to include students for reminders and the number of days past due to included students for recall. Both reminder and recall can be run in the same report or schools can select one or the other.



Deciding whether to run the report for reminders or recall should be influenced by the time of year you are running the report. If you are running the report near or after the start of the current school year, NDHHS recommends running the recalls to look for students that are not currently up-to-date. The report should be run for reminders near the end of the current school year or during the summer break to look for kids who will be due for immunizations prior to the start of the next school year.

6.) Once all selection criteria have been entered, click the **Run Reminder Recall** button to obtain the list students.

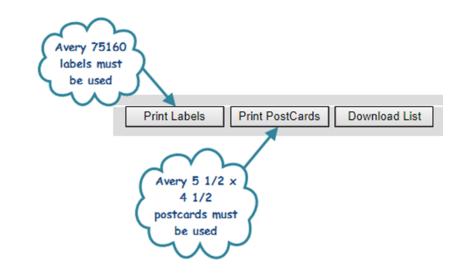
Run Reminder Recall

After the report has been run, a list of students matching the selected criteria will be displayed on the screen.

current grade level, the selected vaccines the student is due for, as well as other vaccines that may also be due.

ow 10 🔻 entries													Search:	
Remove from Printing	Last Name	First Name	Middle Name	Birth Date	Address 1	Address 2	Apartment No.	City	State	Zip	Home Phone	Grade	Vaccines Selected Due	Vaccines also Due
	GLIRPSJCUY	AJOWINC	Q	10/12/2000	895 FCSP	5788 XUJX	7	MANDAN	ND	58554	5556669999	9	Varicella	Tdap, MMR, MCV4
	UOIJHNSOIYUOI	IUNJKSO	А	08/18/2001	3989 QWVQ	98 BGTX	1	BISMARCK	ND	58501	7776665555	9	Varicella	
	PLOKKJIU	UJJISK	М	03/01/2001	1018 ILASN	3824 ONVXD	01	BISMARCK	ND	58501	9998887777	9	Varicella	IPV, MCV4
	NJKYHOISNJ	LPKSJG	R	12/14/2000	633 DVFSK	164 BAWU	64	BISMARCK	ND	58501	3332221111	9	Varicella	Tdap, MCV4, IPV

7.) Once report results are displayed, you can choose to download the list of students, converting the report into an Excel[©] document, print labels to place on postcards, or print postcards.



- When selecting to print either labels or postcards, a PDF document will open.
- Each address label or postcard will include a prefix saying "to the parent/ guardian of", followed by the student's name and complete address.

same format as the address labels but will also include the school's return address as entered in the reminder/recall report.

School return address information is stored in the report for future use.

Return Address for Postcards:*						
Name	Sunrise Elementary					
Address 1	3800 Nickerson Ave					
${\bf Address}\ 2$						
City	Bismarck	State ND Zip 58503				
*only required when postcard printing is selected.						

The most cost effective reminder/recall notification methods are: telephone calls, letters, and postcards. Effectiveness of reminder/recall can be increased by combining various notification methods.

Schools are responsible for updating their students' contact information in the NDIIS when needed. Student address and phone number are required fields in the NDIIS. In order to have a successful reminder/recall, valid contact information for each student is necessary.

The NDIIS is notified of deceased North Dakota residents and those residents are marked as such in the NDIIS and removed from reminder/recall. There is an occasional delay in the death notification, so it is important for schools to review reminder/recall lists to ensure that deceased students are not included in any notices.

After an unsuccessful reminder/recall attempt, schools should consider a different reminder/recall notification method. For example, if a school mails a postcard to a student and the postcard is returned, the school should try calling the student.

If the school is notified of an address of phone number change for a student after attempting reminder/recall, the school should update the NDIIS with the new contact information to facilitate successful future reminder/recall.

If a student moves out-of-state or switches schools, it is important that the student's directory information on the maintenance tab of their NDIIS record be updated to reflect this change in information.