


PROCESS

- Set FFY 2020-2025 Targets for Performance Indicators:
 - Indicator 2: Settings (Natural Environment)
 - Indicator 3: Child Outcomes
 - Indicator 4: Family Outcomes
 - Indicators 5&6: Child Find
- Indicators 1, 7 & 8 Compliance- 100% Target
- Data Drill Down Group
- Average change year to year
- Average performance last 5 years
- Other considerations: COVID-19, change in tools, the unknown
- Interagency Coordinating Council (ICC) review targets.


2

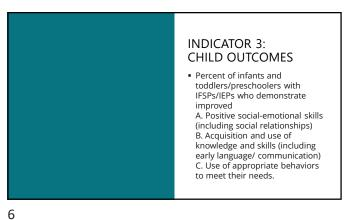


INDICATOR 2 DATA: FFY 2013-2019

	FFY 2013	FFY 2014	FFY 2015	FFY 2016	FFY 2017	FFY 2018	FFY 2019
Indicator 2: Target	99.3	99.3	99.3	99.3	99.3	99.7	99.8
Indicator 2: Services in Natural							
Environments	99.71	99.83	100	100	100	99.93	100

4





INDICAT	OR 3	a da	ATA: I	FY 2	013-	2019)
	FFY 2013	FFY 2014	FFY 2015	FFY 2016	FFY 2017	FFY 2018	FFY 2019
Indicator 3A1: Target	37.7%	37.8%	37.9%	38%	39.1%	39.2%	60.5%
Indicator 3A1: Positive Social-Emotional Skills	38.05%	44.33%	72.46%	72.04%	72.14%	71.96%	82.8%
Indicator 3A2:Target	44.7%	44.8%	44.9%	45%	45.1%	60.4%	60.5%
Indicator 3A2: Positive Social-Emotional Skills	45.07%	42.77%	41.71%	43.42%	37.5%	67.27%	69.4%
werage Change Year to Year: 3 werage Performance Last 5 Yea			1.86%				

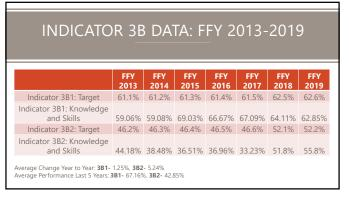
7

INDICAT	OR 3	C DA	ATA:	FFY 2	2013-	-201	9
	FFY 2013	FFY 2014	FFY 2015	FFY 2016	FFY 2017	FFY 2018	FFY 2019
Indicator 3C1: Target	67.4%	67.5%	67.6%	67.7%	67.8%	68.8%	68.9%
Indicator 3C1: Use of Appropriate Behaviors	63.41%	64.95%	78.18%	78.3%	77.94%	69.54%	72.89%
Indicator 3C2: Target	67.9%	68%	68.1%	68.2%	68.3%	81%	81.1%
Indicator 3C2: Use of Appropriate Behaviors	64.78%	59.18%	57.8%	57.78%	55.49%	73.38%	76.66%
Average Change Year to Year: 3C Average Performance Last 5 Year			4.22%				

9

INDI	Cator 4:
FAMI	LY OUTCOMES

 Percent of families participating in Part C who report that early intervention services have helped the family:
 A. Know their rights
 B. Effectively communicate their children's needs
 C. Help their children develop and learn



8

INDICATOR	3 TA	RGET	S: FF	Y 202	0-202	25
	FFY 2020	FFY 2021	FFY 2022	FFY 2023	FFY 2024	FFY 2025
Indicator 3A1: Target	70.0%	70.0%	71.0%	72.0%	73.0%	74.0%
Indicator 3A2:Target	61.5%	61.5%	62.5%	63.5%	64.5%	65.5%
Indicator 3B1: Target	62.7%	62.7%	63.2%	63.7%	64.2%	64.7%
Indicator 3B2: Target	55.8%	55.8%	56.3%	56.8%	57.3%	57.8%
Indicator 3C1: Target	69.5%	69.5%	70%	70.5%	71.0%	71.5%
Indicator 3C2: Target	81.1%	81.1%	81.2%	81.3%	81.4%	81.5%


10

INDICA	TOR	4A I	DATA	: FFY	201	3-20	19
	FFY 2013	FFY 2014	FFY 2015	FFY 2016	FFY 2017	FFY 2018	FFY 2019
Indicator 4a: Target	87.4%	87.5%	87.6%	87.7%	87.8%	88.2%	90%
Indicator 4a: Families Know Rights	99%	99 51%	97 67%	98 77%	98.1%	98.45%	97 1%

CATO	R 4B	: FF	Y 20	13-2	2019	
FFY 2013	FFY 2014	FFY 2015	FFY 2016	FFY 2017	FFY 2018	FFY 2019
93%	93.1%	93.2%	93.3%	93.4%	94%	94.1%
99.33%	99.76%	98%	100%	98.6%	99.07%	99.3%
	FFY 2013 93%	FFY FFY 2013 2014 93% 93.1%	FFY FFY FFY 2013 2014 2015 93% 93.1% 93.2%	FFY FFY FFY 2015 2016 93% 93.1% 93.2% 93.3%	FFY FFY FFY FFY EFY 2016 2017 93% 93.1% 93.2% 93.3% 93.4%	2013 2014 2015 2016 2017 2018 93% 93.1% 93.2% 93.3% 93.4% 94%

	CAD	OR 4	C: FF	- Y 20	13-	2015	1
	FFY 2013	FFY 2014	FFY 2015	FFY 2016	FFY 2017	FFY 2018	FFY 2019
Indicator 4c: Target	91.6%	91.7%	91.8%	91.9%	92%	92.6%	92.7%
Indicator 4c: Families Help	98.67%	99 51%	96.66%	99 38%	98.4%	98 76%	97.8%

INDICATOR 4 TARGETS: FFY 2020-2025						
	FFY 2020	FFY 2021	FFY 2022	FFY 2023	FFY 2024	FFY 2025
Indicator 4a: Target	97.5%	97.5%	97.7%	97.9%	98.1%	98.3%
Indicator 4b: Target	98%	98%	98.3%	98.6%	98.9%	99.2%
Indicator 4c: Target	97.5%	97.5%	97.7%	97.9%	98.1%	98.3%




 FFY FFY FFY FFY FFY FFY FFY

 2013
 2014
 2015
 2016
 2017
 2018
 2019

 Indicator 5: Target
 2%
 2%
 2%
 2.1%
 2.2%
 2.4%

 Indicator 5: Child Find 0-1
 1.86%
 1.76%
 1.93%
 2.29%
 2.31%
 2.35%
 2.43%





OR	6 DA	AIA:	FFY	201	3-20)19
FFY	FFY	FFY	FFY	FFY	FFY	FFY
2013	2014	2015	2016	2017	2018	2019
3.43%	3.43%	3.43%	3.43%	3.43%	3.46%	3.48%
3.5%	3.66%	3.75%	3.73%	4.17%	4.62%	4.88%
	FFY 2013 3.43%	FFY FFY 2013 2014 3.43% 3.43%	FFY FFY FFY 2013 2014 2015 3.43% 3.43% 3.43%	FFY FFY FFY 2015 2016 3.43% 3.43% 3.43% 3.43%	FFY FFY FFY FFY 2014 2015 2016 2017 3.43% 3.43% 3.43% 3.43% 3.43% 3.43% 3.43%	2013 2014 2015 2016 2017 2018 3.43% 3.43% 3.43% 3.43% 3.43% 3.43% 3.46%

	FFY 2020	FFY 2021	FFY 2022	FFY 2023	FFY 2024	FFY 2025
Indicator 6:		4.35%	4.65%	4.95%	5.25%	5.55%



