

Senate Bill 2012 House Appropriations Committee | HR Section Representative Nelson, Chairman

Economic Assistance Section, Michele Gee, Director March 6, 2023



Health & Human Services

Who we serve

Economic Assistance Programs help North Dakotans struggling to make ends meet by connecting them to resources that can help meet their basic needs, preventing greater and more damaging crises.

Economic Assistance Programs and Services



Child Care Assistance

Pay a portion of the cost of childcare for working families or families in training or education programs.





Housing Stability

Assist renters struggling to pay rent and utilities and homeowners at risk of housing instability with financial assistance to support housing costs.



Supplemental Nutrition Assistance

Provide nutrition benefits to supplement the food budget of needy families so they can purchase healthy food.





Home Energy Assistance

Help households with home heating costs by paying a portion of their heating bills and assisting with home modifications to support energy efficiency.

Temporary Assistance for Needy Families

Serve families with children who are deprived of parental support or care due to divorce, separation, death or one or both parents being aged or disabled.

Long-Term Care Eligibility

Determine Medicaid eligibility for individuals seeking Long-Term Care, Basic Care and Home & Community Based Services.



Additional support to families



Nutrition Education

Provide SNAP eligible individuals with nutrition education focusing on:

- Increasing fruit and vegetable consumption
- Balancing healthful food with physical activity
- Helping families get the most nutrition for their food dollar



Work support

- Help individuals who are able to work take meaningful steps to achieve greater self sufficiency.
- Resources to help with costs associated with seeking and maintaining employment, such as child care, transportation, vehicle repairs, insurance, uniforms and certifications.



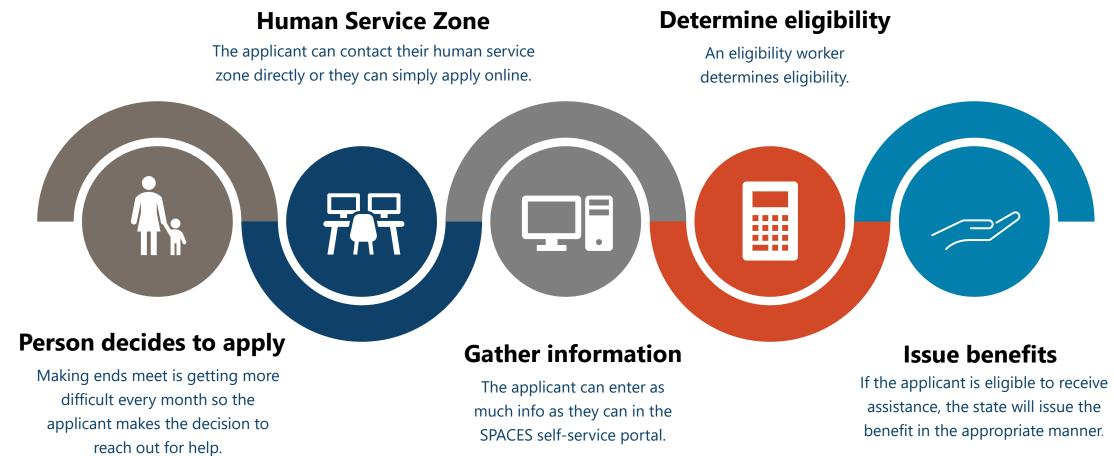
Home energy modifications

Offer weatherization services such as:

- Insulating, weather stripping and chimney cleanings
- Minor furnace and cooling device repair
- Replacement of inefficient or inoperable heating systems



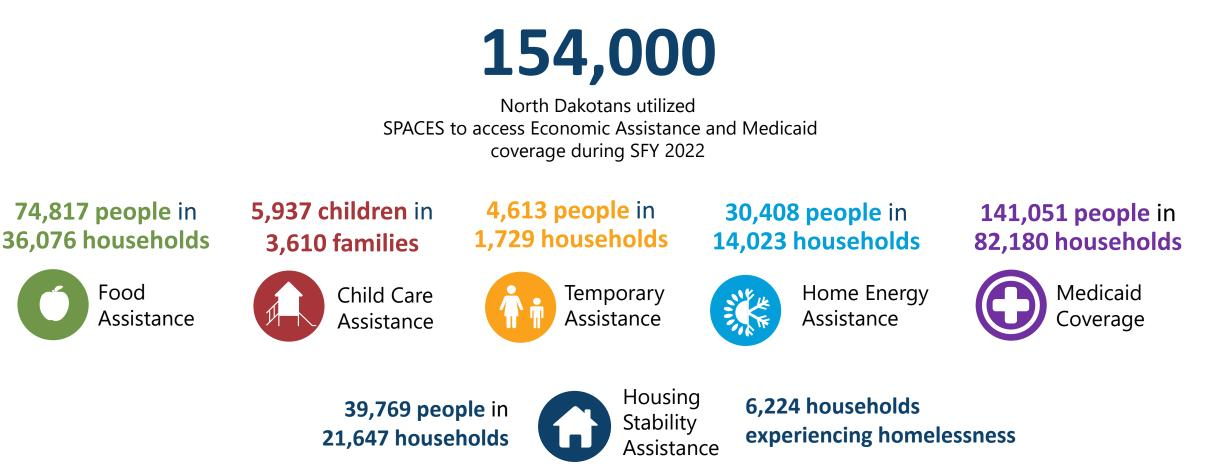
Connecting Families to Economic Assistance is a Partnership The state and Human Service Zones (HSZs) work together to deliver help to low and moderate-income families





Health & Human Services

HHS and HSZs connected 1 in 5 NDs to at least one resource designed to support their economic health and wellbeing



(from 01/21 through 02/23)



Health & Human Services

Working Better Together



Health and Human Services and Human Service Zones have worked together to redesign the delivery of eligibility determination that supports Economic Assistance and Medicaid coverage.

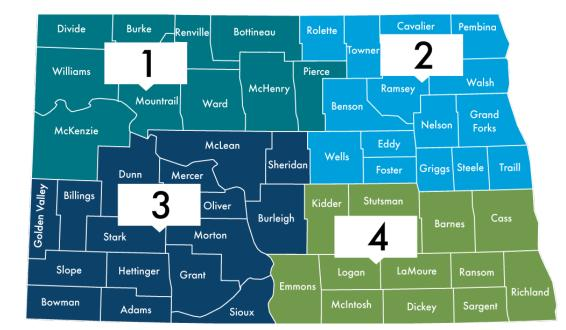
GOALS OF REDESIGN:

- Level the workload so each worker has the capacity to handle the volume and the complexity.
- Process applications in a timely manner.
- Simplify the process to serve customers efficiently.
- Decrease errors and issue all the benefits a family is eligible to receive at the right time.



Redesign Implementation: February 2023







Four Regions – Each Working as One Team

Human Service Zones in each region will work together as one team.



Local Support

Local offices will remain open for in-person support.



Customer Support Center

One phone number to speak to an expert in eligibility services.



Centralized Mail Unit

One mail and one email address for document submission.

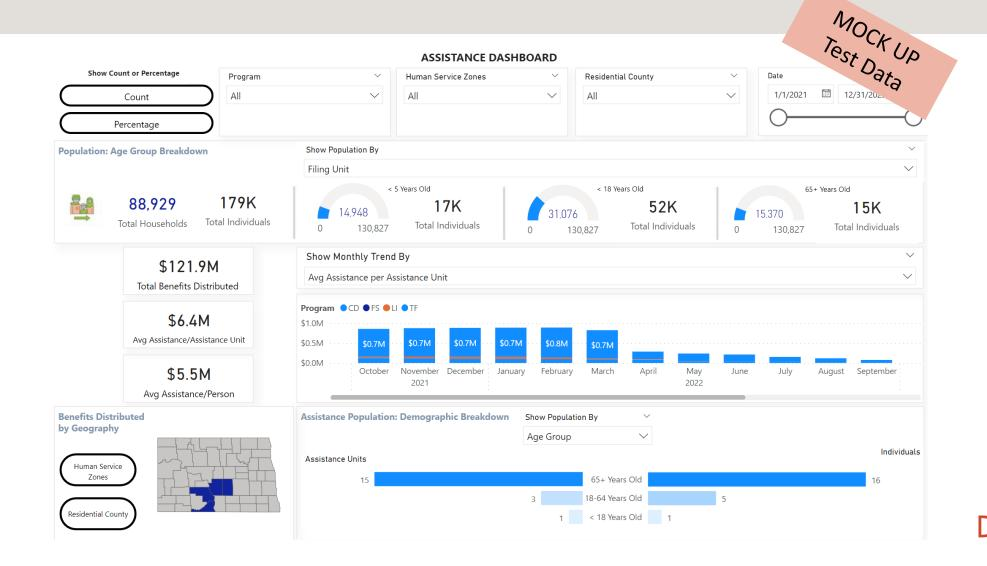
Self-Service Portal Upgrade

Work has been done on the SSP to make it more user and mobile friendly.



Health & Human Services

Eligibility Redesign Implementation: February 2023



Dashboard to provide insight to Human Service Zone and State staff related to program delivery

Rolls out in conjunction with Eligibility Redesign



Improving the lives of North Dakotans

How legislative support and appropriations made an impact in the **2021-2023 biennium**





Child Care Assistance Program Milestones



March 2021

Utilize COVID funds to waive family copays and pay providers based on maximum state rates.



February 2022

Increased the eligibility limit to 85% of State Median Income.



November 2022

Transitioned to a prospective payment model. This allows for assistance payments to occur at the beginning of the month based on the child's enrollment.

Prior to this change, reimbursement was made the month after care.



November 2022

Enhanced the provider portal in SPACES to:

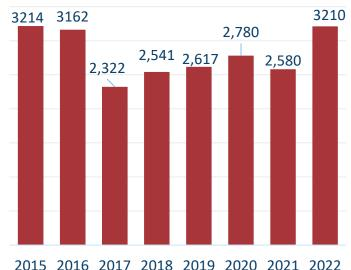
- Allow for prospective payments
- Provide payment via direct deposit
- Eliminate paper billing forms
- Allows provider to access their account via a mobile device



Child Care Assistance Program Impact



Average number of children served per month



State Fiscal Year



Impact for ND families with income up to 85% of State Median Income

SFY 2022

\$28.5
millionSupport to families\$741Average payment per child per
month

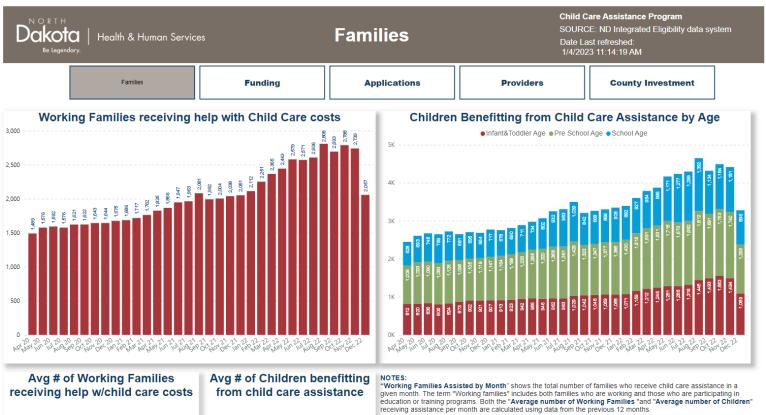
3,210 Average number of children served per month

Find the NDHHS Child Care Assistance Data Dashboard online at: www.hhs.nd.gov/applyforhelp/ccap



Health & Human Services

North Dakota Child Care Assistance Dashboard https://www.hhs.nd.gov/applyforhelp/ccap



4.044

"Children Benefitting from Child Care Assistance by Age" includes any child who is actively enrolled in child care and whose family is receiving some level of assistance with the costs of that child care.

"Infants and Toddlers" includes children age 0-35 months; Pre-school age includes children ages 36-71 months; School Age includes children ages 6 through 12 years.



2.501



Home Energy Assistance Program Milestones



September 2021


Integrated LIHEAP eligibility determination into SPACES.

*Represented the final step to fully integrate eligibility determinations for all Economic Assistance and Medicaid programs.

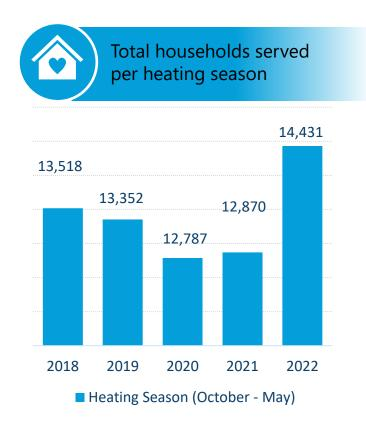


<u>July 2022</u>

Expanded the cooling assistance program in 2022 to include all LIHEAP eligible families. Program provides cooling devices.



LIHEAP PROGRAM IMPACT





Impact for ND families with income up to 60% of State Median Income

2022 Heating Season

\$15.8 million	Support to households
\$1,086	Average payment per household per heating season
14,431	Households served



SNAP PROGRAM MILESTONES

School Years 19-20 and 20-21

Operated a Pandemic EBT Program, providing SNAP benefits to children eligible for free or reduced-price meals who missed those meals due to school closures or virtual learning.



<u>October 2021</u>

Implemented a 27% increase in the SNAP benefit level based on a Federal increase in the Thrifty Food Plan.



Summer PEBT 2022 & planned for 2023

Operated a summer Pandemic EBT Program, providing SNAP benefit to school age children and children in child care with additional assistance to help families with food and nutrition costs.

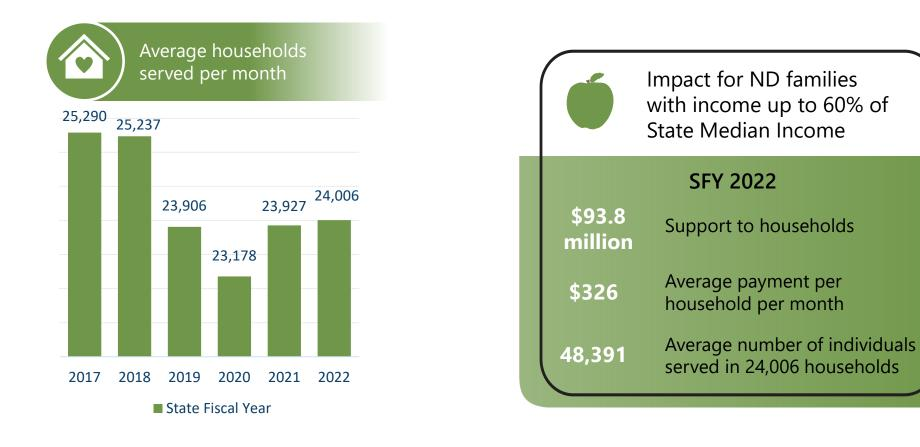


February 2022

Implemented a third-party earned income verification system, streamlining eligibility determinations and reducing burden on families. This was made possible through a federal SNAP data grant award.



SNAP PROGRAM IMPACT





TANF PROGRAM ENVIRONMENTAL SCAN What We Learned



Financial Support

Suggestions include:

- Increase TANF grant to create a more impactful benefit
- Increase Post & Transitional Assistance
- Expand financial management skills and education



Administrative Barriers

Suggestions include:

- Eliminate pay-afterperformance policy
- Eliminate monthly reporting and streamline the application process
- Remove benefit cap
 policy



Support Services

Suggestions include:

- Better options for delivering support services – electronic or direct deposit
- Increase transportation
 allowance
- Consider alternative approaches for rural communities



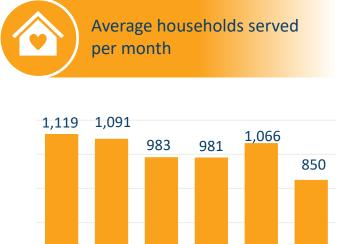
Support from Workers

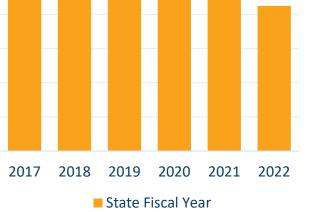
Suggestions include:

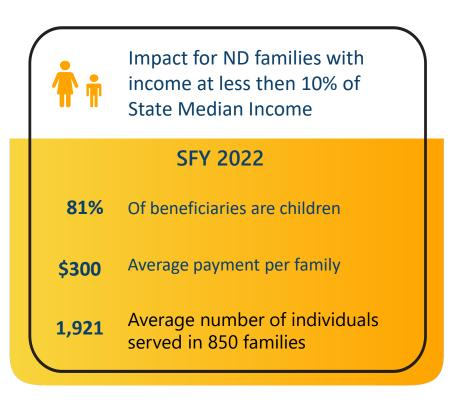
- Training
- Strength-based coaching
- Caseworkers to meet client where they are at



TANF PROGRAM IMPACT









HOUSING STABILITY PROGRAM MILESTONES



August 2021

Added utility assistance for ND Renters



October 2021

Implemented an enhanced application portal and specialized process for households experiencing homelessness.



<u>May 2022</u>

NW ND Emergency Housing Stability storm response (temporary program)

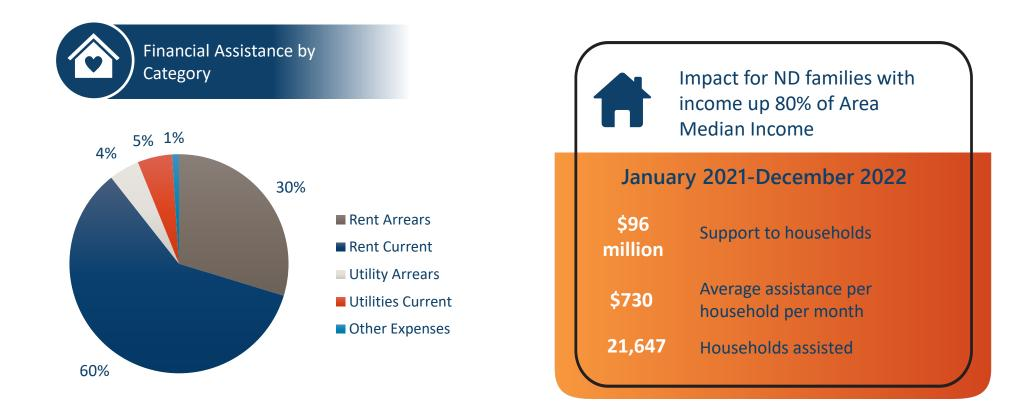


June 2022

Launch of ND Homeowner Assistance Fund



HOUSING STABILITY PROGRAM IMPACT



Find the NDHHS Housing Stability Data Dashboard online at: https://www.hhs.nd.gov/applyforhelp/rent-help



Child Care Assistance Program Audits

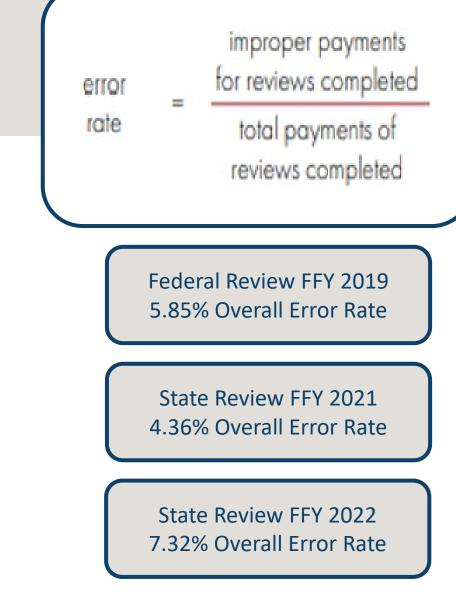
Eligibility Determination Reviews

Quality Assurance and Quality Control Unit (QA/QC) Reviews:

- Federal Reviews
 - Every 3 years based on defined federal criteria.
 - Review of 23 eligibility determinations per month over the Federal Fiscal Year (FFY).
- State Reviews

Health & Human Services

- Conducted during non-federal years
- Review of 30 eligibility determinations per month over the federal fiscal year.
- Sample from all Human Service Zones



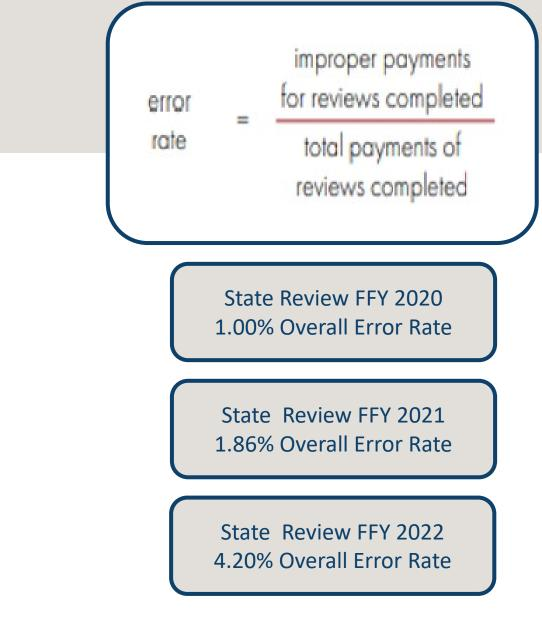
National Target is less than 10%

LIHEAP Program Audits

Eligibility Determination Reviews

Quality Assurance and Quality Control Unit (QA/QC) Reviews:

- State Reviews
 - Conducted yearly
 - Review of 25 eligibility determinations per month over the federal fiscal year.
 - Sample from all Human Service Zones



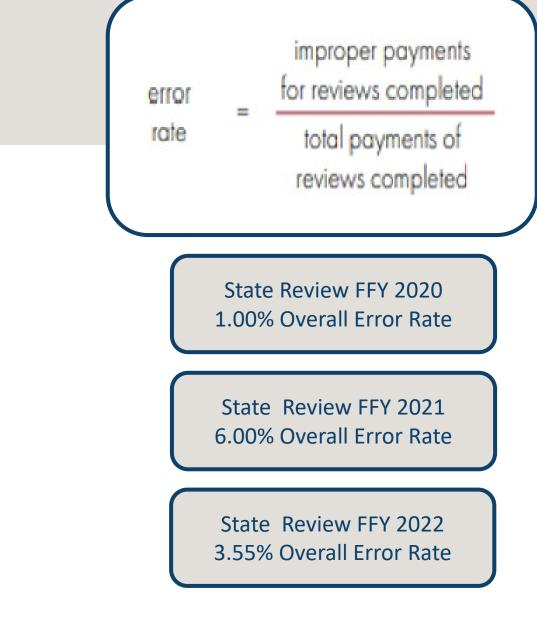


TANF Program Audits

Eligibility Determination Reviews

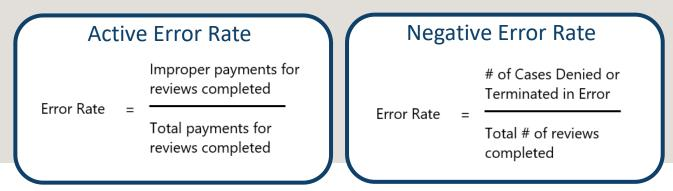
Quality Assurance and Quality Control Unit (QA/QC) Reviews:

- State Reviews
 - Conducted yearly
 - Review of 16 eligibility determinations per month over the federal fiscal year.
 - Sample from all Human Service Zones





SNAP Program Audits Eligibility Determination Reviews



Quality Assurance and Quality Control Unit (QA/QC) Reviews:

- Federal Reviews conducted annually based on defined sample and criteria.
 - Active Reviews measures accuracy of eligibility and benefit amount. Review of 39 active eligibility determinations per month.
 - Negative Reviews measures accuracy of denial and closure of eligibility. Review of 28 negative eligibility determinations per month.
 - Timeliness measures timeliness of eligibility determinations. Review timeliness on the 67 active and negative eligibility determinations per month.

Active Error Rate: FFY 2020 – 5.96% FFY 2021 – 5.62% FFY 2022 – 9.44%

Negative Error	FFY 2020 – 29.14%
Rate:	FFY 2021 – 37.31%
	FFY 2022 – 33.24%

FFY 2020 – 76.54%
FFY 2021 – 83.02%
FFY 2022 – 78.33%



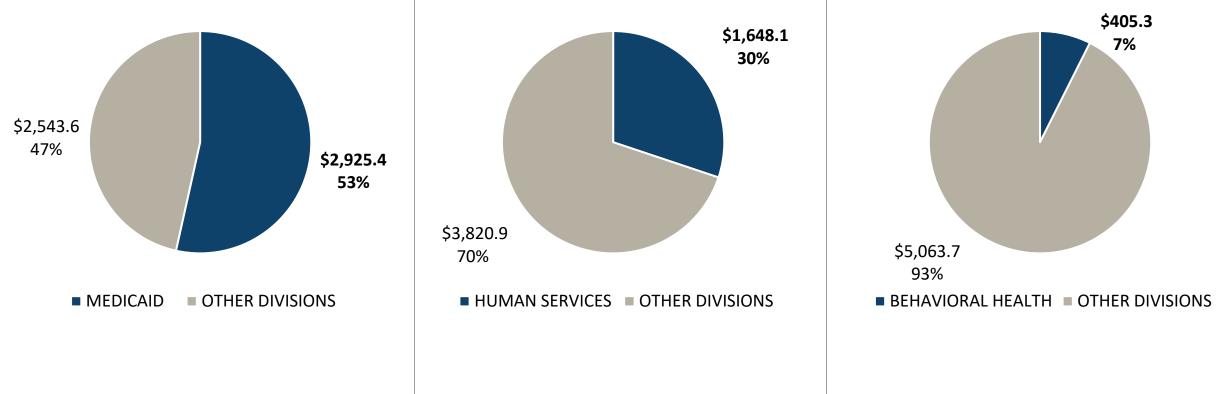
2023-2025 Budget request

The **program**, **systems and workforce support** necessary to continue to serve North Dakotans



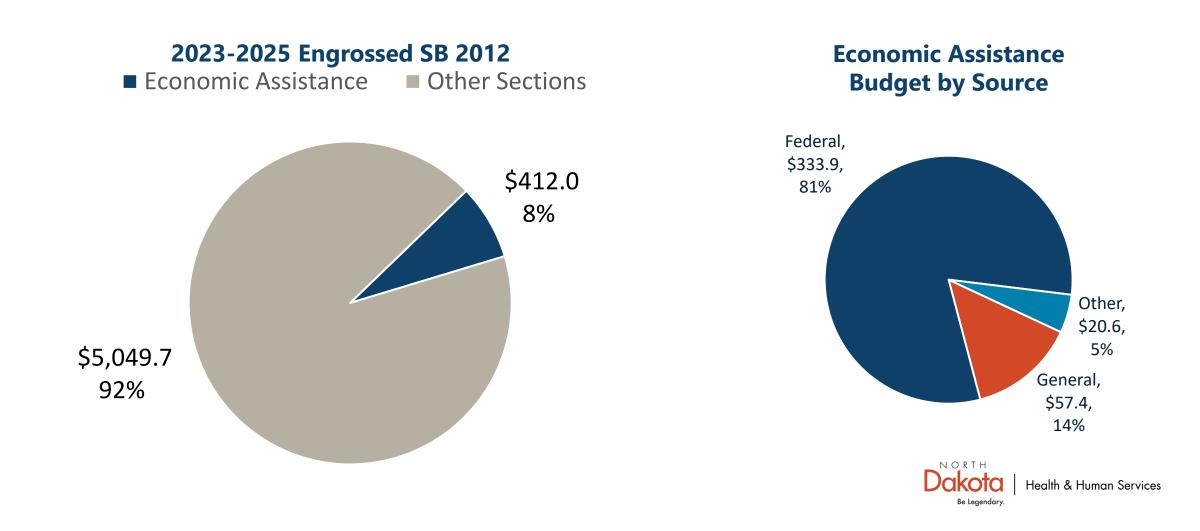
Division budgets compared to Engrossed SB 2012

2023-2025 Engrossed SB 2012 in millions





Section Budget Compared to Engrossed SB 2012 (in millions) Economic Assistance represents 8% of SB 2012, \$5.46 billion




Included in 2023-25 Executive Budget Request: Supporting Workforce / Child Care Assistance

Supporting Workforce Initiative: Child Care Assistance \$37.9 M to improve affordability, availability and quality

- Make child care assistance available to more working families \$22,000,000 (increases by 1,400 families of kids age 0-3)
- Child Care Assistance Infant/Toddler Rate Adjustment \$12,900,000 (increase state max rate for ages 0-3 by 25%)
- Quality Tiers in Child Care Assistance Fee Schedule \$3,000,000 (assumes 1,600 slots would qualify for quality boost)

Total	General	Federal
\$37,900,000	\$37,900,000	\$0





Included in 2023-25 Executive Budget Request: Investing in Temporary Assistance for Needy Families

Child Welfare 51.8%

> A2A Preg Prev 0.8%

am Mgmt

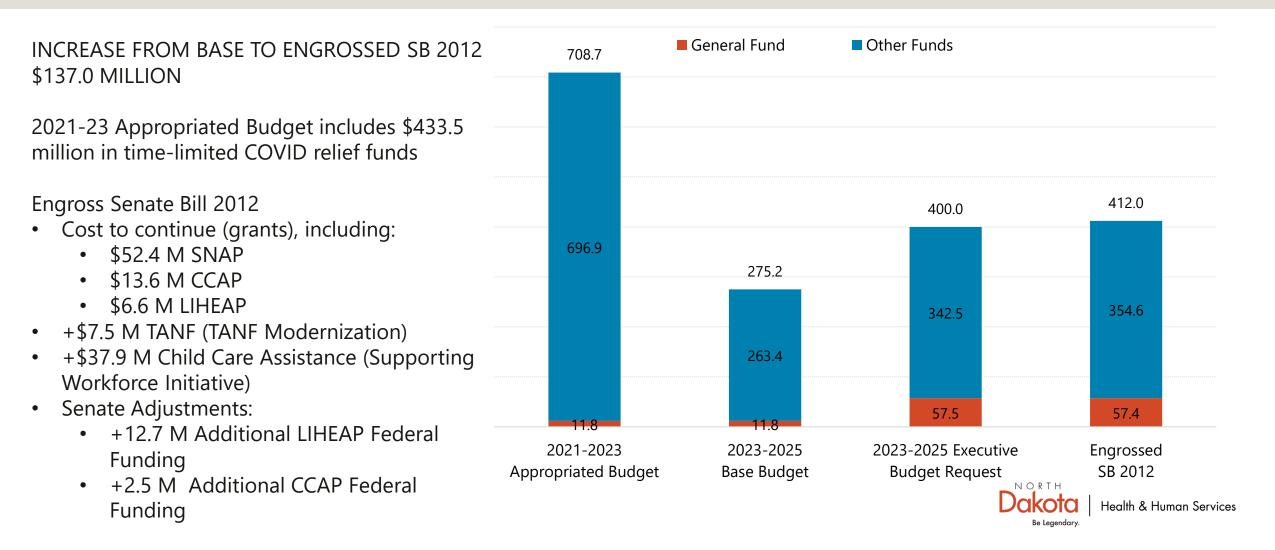
Shift investment of \$7.4 million of state TANF grant from Children & Family Services to Economic Assistance to allow for increased support and services to TANF families

	HHS Section	Total	General	Federal
	Econ Assist	\$7,496,368	\$0	\$7,496,368
	CFS	\$0	\$7,496,368	(\$7,496,368)
	ND Budgeted TANF Expenditu	ires 2021-23	ND TANF	Expenditures 2023-25 EBR
Direct Assistan 11.9% Child Care 2.6% Work/Educ/ Training 9.2% Program M 11.8%	A2A Preg Prev_0.7%	Child Welfare 63.9%	Direct Assistance 22.1% Child Care 2.6% Work/Educ Training 10.0%	Child 5 Program Mg 12.7%

W



Comparison of Total Budget with Funding (in millions)

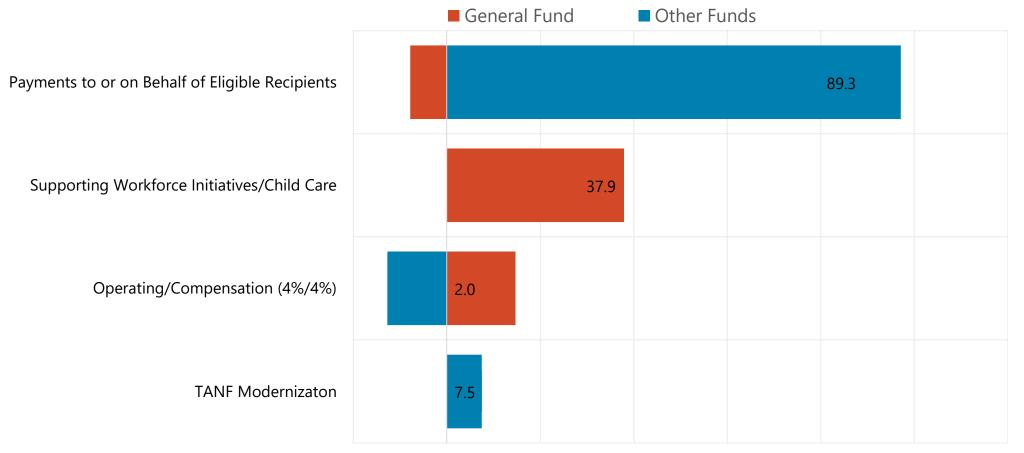


Economic Assistance: COVID Funding 2020-22

Federal Funding Source	Purpose	Appropriated Amount
Child Care Development Funds	Waiver of Family Co-Pays Payment to Providers at State Maximum Rate	\$30.7 Million
TANF Pandemic Emergency Assistance	Assisted TANF eligible families with support for back-to-school costs	\$1.35 Million
LIHEAP Funds	Assisted LIHEAP eligible families with utility costs Expanded Furnace and Cooling Device Repair and Replacement	\$40 Million
SNAP	Increased SNAP benefit to maximum amount 15% increase for all eligible families	\$56.4 Million
P-EBT (SNAP)	Provide SNAP benefits to children eligible for free or reduced-price meals who missed those meals due to school closures or virtual learning.	\$45.7 Million
Emergency Rent Assistance	Assist renters struggling to pay rent and utilities with financial assistance to support housing costs.	\$202.9 Million
Various Food Assistance grants	SNAP Grocer Expansion Grant, FEMA pass through to Great Plains Food Bank, SNAP admin and infrastructure	\$2.0 Million
Homeowners Assistance Fund	Assist homeowners at risk of housing instability with financial assistance to support housing costs.	\$50 Million
	TOTAL	\$429.05 million



Comparison of Base Budget to Engrossed SB 2012





Comparison of 2023-2025 Budgets and Related Funding By Detailed Expense

Description	2023 - 2025 Budget Base	Increase / (Decrease)	2023 - 2025 Executive Budget	Increase / (Decrease)	Engrossed SB 2012
511x Salaries - Regular	\$ 5,240,454	\$ 1,380,525	\$ 6,620,978	\$ (164,333)	\$ 6,456,645
512x Salaries - Other	-	-	-	-	\$ -
513x Salaries Temp	136,310	184,010	320,320	-	\$ 320,320
514x Salaries Overtime	-	-	-	-	\$ -
516x Salaries Benefits	2,278,797	896,995	3,175,792	71,412	\$ 3,247,204
Total Salaries & Benefits	\$ 7,655,560	\$ 2,461,530	\$ 10,117,090	\$ (92,921)	\$ 10,024,169
52x Travel	86,809	131,747	218,556	-	\$ 218,556
53x Supply	10,360	(360)	10,000	-	\$ 10,000
54x Postage & Printing	175,615	127,585	303,200	-	\$ 303,200
55x Equipment under \$5,000	5,000	(5,000)	-	-	\$ -
56x Utilities	580	(580)	0	-	\$ 0
57x Insurance	-	-	-	-	\$ -
58x Rent/Leases - Bldg/Equip	171,000	(1,800)	169,200	-	\$ 169,200
59x Repairs	708	(708)	(0)	-	\$ (0)
61x Professional Development	31,646	50,354	82,000	-	\$ 82,000
62x Fees - Operating & Professional	9,618,805	(629,511)	8,989,294	-	\$ 8,989,294
67x Expenses	-	-	-	-	\$ -
53x Supplies	-	8,000	8,000	-	\$ 8,000
60x IT Expenses	4,389	1,611	6,000	-	\$ 6,000
68x Land, Building, Other Capital	-	-	-	-	\$ -
69x Over	-	-	-	-	\$ -
69x Equipment Over \$5,000	-	-	-	-	\$ -
71x Grants, Benefits, & Claims	257,416,610	112,726,053	370,142,663	11,997,594	\$ 382,140,257
72x Transfers	-	10,000,000	10,000,000	-	\$ 10,000,000
Total Operating	\$ 267,521,522	\$ 122,407,391	\$ 389,928,913	\$ 11,997,594	\$ 401,926,507
Total	\$ 275,177,082	\$ 124,868,920	\$ 400,046,003	\$ 11,904,673	\$ 411,950,676



Grant Changes

Changes in Economic Assistance (EA) Program Grants from 2021-2023 Appropriation to Engrossed SB 2012

	2021-2023		2023-2025	Executive Budget Changes			Senate Adjustments		
Program Grants	Legislatively Approved Budget	Cost to Continue	Executive Budget	TANF Modernization	Supporting Workforce Initiative	2023-2025 Budget to Senate	Additional Federal Funding	Adjustment to tie to SB 2012	Engrossed SB 2012
Low Income Home Energy Assistance Program (LIHEAP)	\$ 27,388,155 \$	6,611,013	\$ 33,999,168			\$ 33,999,168 \$	12,700,000		\$ 46,699,168
Temporary Assistance for Needy Families (TANF) Regular	\$ 7,549,200 \$	(216,827)	\$ 7,332,373	\$ 7,496,368		\$ 14,828,741			\$ 14,828,741
Temporary Assistance for Needy Families (TANF) Diversion	\$ 66,000 \$	(6,000)	\$ 60,000			\$ 60,000			\$ 60,000
Child Care Assistance Program (CCAP)	\$ 34,710,875 \$	13,608,951	\$ 48,319,826		\$ 37,900,000	\$ 86,219,826 \$	2,491,435		\$ 88,711,261
Kinship Care	\$ 2,989,800 \$	(9,000)	\$ 2,980,800			\$ 2,980,800			\$ 2,980,800
Supplemental Nutrition Assistance Program (SNAP)	\$168,000,000 \$	55,611,600	\$ 223,611,600			\$ 223,611,600		\$ (3,193,841)	\$ 220,417,759
Total	\$240,704,030 \$	5 75,599,737	\$ 316,303,767	\$ 7,496,368	\$ \$ 37,900,000	\$ 361,700,135	\$ 15,191,435	\$ (3,193,841)	\$ 373,697,729
General Fund	\$ 8,607,933 \$	6,595,560			\$ 37,900,000				\$ 53,103,493
Also included in the grants line are other Economic Ass	istance Program	n grants which	n cost and case	load data are n	ot computed	. These grants	include:		:
TANF Supportive Services, including Transportation	\$ 1,611,230 \$	(53,458)	\$ 1,557,772			\$ 1,557,772			\$ 1,557,772
SNAP Employment & Training, Outreach, Nutrition Ed	\$ 2,873,578 \$	3,011,178	\$ 5,884,756			\$ 5,884,756			\$ 5,884,756
LIHEAP Weatherization, Outreach & Case Management	\$ 8,727,772 \$	2,272,228	\$ 11,000,000			\$ 11,000,000			\$ 11,000,000
Emergency Rent Bridge	\$ 3,500,000 \$	(3,500,000)							
Total	\$ 16,712,580 \$		\$ 18,442,528			\$ 18,442,528			\$ 18,442,528
General Fund	\$ 33,600\$	666,400	· · · · · · · · · · · · · · · · · · ·			\$ 700,000			\$ 700,000
Total Economic Assistance Grants	\$ 257,416,610 \$	77,329,685	\$ 334,746,295	\$ 7,496,368	\$ 37,900,000	\$ 380,142,663 \$	5 15,191,435	\$ (3,193,841)	\$ 392,140,257
General Fund Economic Assistance Grants	\$ 8,641,533 \$	7,261,960	\$ 15,903,493		\$ 37,900,000	\$ 53,803,493			\$ 53,803,493

Economic Assistance: Overview of Federal Funding Sources

Federal Funding Source	Purpose	Spending Deadline	Grant Year 2023 Deadline	Grant Year 2023 Award	
Child Care Development	Primary Federal Program specifically devoted to providing	Discretionary (100% Federal) By end of 3 rd Federal Fiscal Year	9/30/2025	\$14,277,486	
Fund (CCDF) CCDF funds are used in Economic Assistance and Early Childhood	families with child care subsidy and funding supports to states to improve quality.	Mandatory (100% Federal) No specific liquidation date requirement.	N/A	\$2,506,022	
	Total Federal = \$22,449,928 Total State = \$5,294,582	Matching – Federal/State Match (based on Federal Medicaid Assistance Percentage) By end of 2 nd Federal Fiscal Year	9/30/2024	Federal: \$5,666,420 State: \$4,277,546	
		Maintenance of Effort (MOE) By end of 1 st Federal Fiscal Year	9/30/2023	\$1,017,036	
Low Income Home Energy Assistance (LIHEAP) Grant	To assist low income households, particularly those with the lowest incomes that pay a high proportion of household income for home energy, primarily in meeting their immediate home energy needs.	100% Federal By end of 6th Federal Fiscal Year	9/30/2028	\$31,806,645	

Economic Assistance: Overview of Federal Funding Sources

Federal Funding Source	Purpose	Spending Deadline	Grant Year 2023 Deadline	Grant Year 2023 Award
Supplemental Nutrition Assistance Program (SNAP)	SNAP is designed to promote the general welfare and to safeguard the health and well being of the Nation's population by raising the levels of nutrition among low-income households.	Benefits are 100% Federal Administration is 50-50 Drawn from a Letter of Credit	N/A	N/A
Temporary Assistance for Needy Families (TANF) Grant TANF grant is utilizes by Economic Assistance and Children & Family Services	 Four purposes of TANF: Provide assistance to needy families so that children can be cared for in their own homes or in the homes of relatives End the dependence of needy parents on government benefits by promoting job preparation, work, and marriage Prevent and reduce the incidence of out-of-wedlock pregnancies Encourage the formation and maintenance of two-parent families 	No requirement to liquidate by a specific date.	N/A	Federal: \$26,300,000 State MOE: \$9,069,286



About Economic Assistance Contracts

- Service Delivery
 - 66 relationships with vendors to support clients with accessing community resources providing direct support and education and awareness.
- Data Sharing for Benefit Delivery
 - 18 agreements with Federal Agencies like IRS, SSA, CMS, USDA, USCIS, and state agencies (ND Job Service, ND Department of Instruction) for the purpose of exchanging information to determine eligibility for benefits.
- Operational Contracts
 - 12 state contracts and various service level agreements to manage the ongoing operations and support of Economic Assistance services (IT Contractors, Marketing Contracts, etc.)





Economic Assistance: Service Delivery



SNAP Nutrition Education with NDSU Family Nutrition Program.



Child Care placement partnerships with Mayville State University and YWCA Cass Clay.



SNAP & TANF Work Support Programs through ND Job Service, Community Options Inc., and Turtle Mountain Employment & Training.



Home Weatherization & Assistance with Furnace Repair & Maintenance with ND Department of Commerce.

Housing stability including Application Counselors, Mediation Services & Housing Facilitation.



Outreach application assistance for EA Services including SNAP, LIHEAP & Housing Stability Services.



Alternatives to Abortion program through Village Family Services offers counseling and education & awareness services to pregnant women.



Data Sharing & IT Contracts

Information
Technology (IT)

Both Development and Maintenance/Ops contracts for Self- Service Portal and Combined Eligibility System (SPACES)

IRS

Disclosure of Information to Federal, State and Local Agencies (DIFSLA) Computer Matching Agreement which authorizes the IRS to disclose return information with respect to unearned income to state and local agencies administering benefit programs

SSA

Computer Matching and Privacy, Protection Act agreement which sets forth the terms and the condition governing disclosures of records, information, or data made by SSA to various State agencies for the purpose of benefit determination

Federal Agencies & State Agencies

CMS

•

- USDA
- UCIS
- ND DPI
- ND Job Service
- Vital Statistics



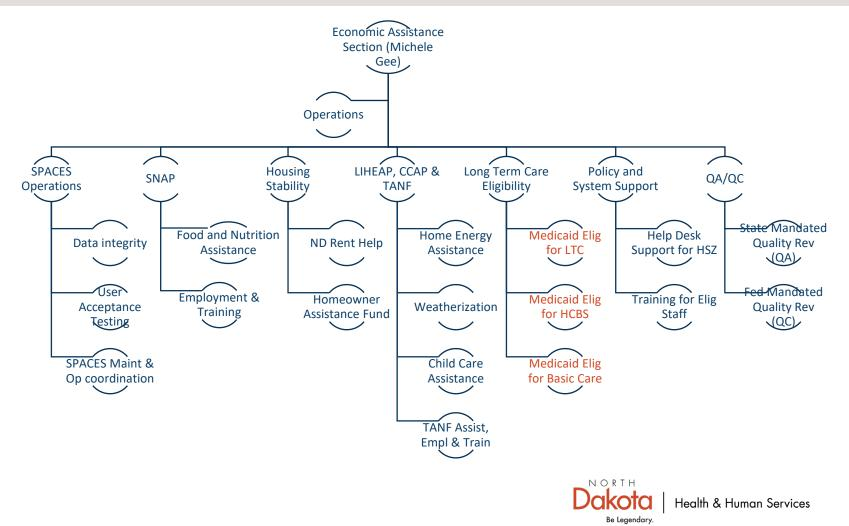
Comparison of 2023-2025 Funding

Description	2023 - 2025 Budget Base	Increase / (Decrease)	2023 - 2025 Executive Budget	Increase / (Decrease)	Engrossed SB 2012
General Fund	\$ 11,831,644	\$ 45,625,238	\$ 57,456,882	\$ (29,268)	\$ 57,427,614
Federal Funds	243,908,122	78,080,319	321,988,441	11,934,180	333,922,621
Other Funds	19,437,316	1,163,364	20,600,680	(239)	20,600,441
Total Funds	\$ 275,177,082	\$ 124,868,921	\$ 400,046,003	\$ 11,904,673	\$ 411,950,676

Economic Assistance: Team Structure and Staffing

Economic Assistance (HHS budget)			
21-23 Authorized FTE Base	23-25 Executive Budget FTE	12-31-22 Vacancies (from base)	
49.8	49.8	3.0	
Avg Avg Y Age Serv 47 8	rice 2021	2022	

Economic Assistance (HSZ/457 Budget)			
21-23 Authorized FTE Base	23-25 Executive Budget FTE	12-31-22 Vacancies (from base)	
16.0	16.0	0	



Red font = Staff funded via 457/Human Service Fund

Policy Bills with Budget Impact

Bills under consideration at cross-over

		Federal	General
SB2087 (TANF)	Removes " benefit cap "; allows additional months of earned income disregard in determining eligibility and benefit level	\$137,490	
SB2181 <i>(TANF)</i>	Extends TANF eligibility to all pregnant women and removes the " benefit cap "	\$70,940	\$636,980
SB2190 (CCAP)	Defines annual increase in the CCAP max monthly benefit; eliminates copays for families w/income <=30% of SMI; outreach and application assistance for families		\$2,805,979
HB1036 <i>(TANF)</i>	Establishes the maximum TANF benefit at 50% or more of Fed Pov Level		\$13,703,271*
SB2129 (TANF)	Amends the alternative to abortion services and provides a general fund appropriation	(\$600,000)	\$1,600,000

*General funds needed to replace TANF funds used in other areas of HHS budget (ex. CFS)





Engrossed SB 2012 Section 2 One-Time Funding

SENATE BILL NO. 2012 DEPARTMENT OF HEALTH AND HUMAN SERVICES' BUDGET ECONOMIC ASSISTANCE SECTION

SECTION 2 (SECTION 2 of Governor's Recommendation). ONE-TIME FUNDING -EFFECT ON BASE BUDGET - REPORT TO SIXTY-NINTH LEGISLATIVE ASSEMBLY.

One-Time Funding Description	<u>2021-23</u>	<u>2023-25</u>
Child Care Programs	0	3,000,000





SB 2012 Section 30 Exemption – Alternatives to Abortion

SENATE BILL NO. 2012 DEPARTMENT OF HEALTH AND HUMAN SERVICES' BUDGET ECONOMIC ASSISTANCE SECTION

SECTION 30 (Governor's Recommendation). EXEMPTION. The amount appropriated for the purpose of alternatives-to- abortion services in chapter 550 of the 2021 Special Session Session Laws is not subject to the provisions of section 54-44.1-11. Any unexpected funds from this appropriation are available for alternatives-to-abortion services during the biennium beginning July 1, 2023, and ending June 30, 2025.





SB 2012 Section 31 Exemption – SPACES

SENATE BILL NO. 2012 DEPARTMENT OF HEALTH AND HUMAN SERVICES' BUDGET ECONOMIC ASSISTANCE SECTION

SECTION 31 (Governor's Recommendation). EXEMPTION. The amount appropriated for the modification of the department of human services' eligibility systems in chapter 578 of the 2011 Special Session Laws is not subject to the provisions of section 54-44.1-11. Any unexpended funds from this appropriation approved under section 54-44.1-11 for continuation into the 2013-15 biennium, then the 2015-17 biennium, then the 2017-19 biennium, then the 201921, and then 2021-23 biennium are available for the completion of the modification of the eligibility systems project during the biennium beginning July 1, 2023, and ending June 30, 2025.





SB 2012 Section 38 Federal Funding Appeal Limitation

SENATE BILL NO. 2012 DEPARTMENT OF HEALTH AND HUMAN SERVICES' BUDGET ECONOMIC ASSISTANCE SECTION

SECTION 38 (Governor's Recommendation). DEPARTMENT OF HUMAN SERVICES - FEDERAL FUNDING APPEAL LIMITATION. Except as otherwise specifically provided by federal law, a person may not appeal a denial, revocation, reduction in services or payment, or the termination of a program or service by the department of human services due to the unavailability of federal coronavirus funding received under federal law resulting from the federal coronavirus pandemic emergency declaration for the biennium beginning July 1, 2023, and ending June 30, 2025.





On the horizon for Economic Assistance



- Embracing a regional processing approach for SNAP, CCAP, LIHEAP, TANF, and Medicaid eligibility
 - Eligibility "redesign" went live in February 2023
- Child Care Affordability
 - Connecting more working families to child care assistance to keep cost of child care within 7% of household income.
- Modernizing the TANF Program
 - Continue to strategies modernization efforts to ensure the TANF program delivers a meaningful impact for women and children.





Contact information

Michele Gee

Director, Economic Assistance Section mgee@nd.gov

www.hhs.nd.gov/applyforhelp

