

#### House Bill 1004

House Appropriations Committee; Human Resources Division Representative Nelson, Chairman

Department of Health and Human Services Public Health Division | January 9, 2023



Health & Human Services

## Public Health in North Dakota

- 100 years of public health outreach in North Dakota.
- Integration with Human Services to streamline pathways for citizen service.
- Shared agency administration of shared services - separate public health budget/bill.







# North Dakota Century Code & Major Statutory Responsibilities

Division of Public Health established in Chapter 23 Health and Safety.

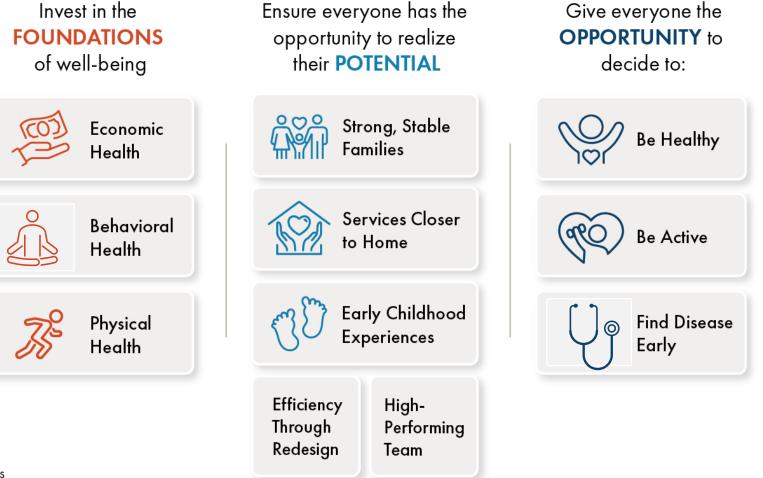
#### Regulatory responsibility

- ND Food, Drug, and Cosmetic Act Chapter 19-02.1
- *Medical Marijuana statute* Chapter 19-24.1



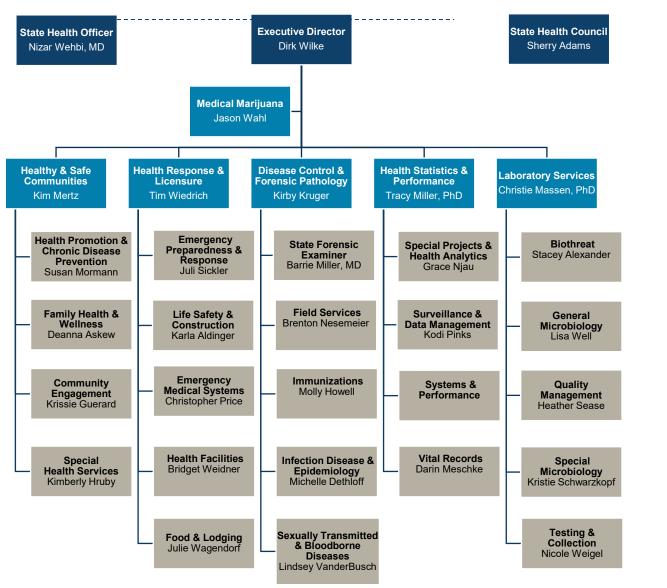
## HHS Goal: Help ND become the healthiest state in the nation

We'll focus on three actions to accomplish this:



Dakota Be Legendary. | Health & Human Services

## **Public Health Division Overview**



Dakota Be Legendary. | Health & Human Services

## **How We Serve North Dakotans**



•

•

•

•

•

•



partnerships across continuums of care.





| Create Healthy & Vibrant  | Enhance & Improve   | Strengthen Population-based  | Promote Public Health   |
|---|---|--|---|
| Communities   | Systems of Care   | Health Interventions   | Readiness & Response  |
| Reduce the risk of infectious<br>disease.<br>Prevent and reduce chronic<br>diseases.<br>Promote safe and sanitary<br>food establishments.<br>Support communities in<br>building resiliency.<br>Promote community-driven<br>wellness.<br>Increase healthy lifestyles and<br>behaviors. | <ul> <li>Improve access to care in<br/>underserved and rural areas.</li> <li>Enhance health care through<br/>technology.</li> <li>Ensure access to equitable<br/>health and preventative<br/>services.</li> <li>Enhance quality and safety<br/>through regulation and<br/>education.</li> <li>Promote health in all policies.</li> <li>Foster system-level</li> </ul> | <ul> <li>Prevent and reduce tobacco<br/>and other substance misuse.</li> <li>Prevent violence, intentional<br/>and unintentional injury.</li> <li>Reduce the risk of vaccine-<br/>preventable diseases.</li> <li>Reduce adverse health<br/>outcomes through early<br/>detection.</li> <li>Promote healthy weight<br/>across the lifespan.</li> </ul> | <ul> <li>Ensure effective<br/>communication systems.</li> <li>Maintain systems to sustain<br/>medical and emergency<br/>services.</li> <li>Ensure capacity to detect and<br/>respond to hazardous threats.</li> </ul> |



## 2021-23 Accomplishments



**Agency Integration** Integrated with Human Services Sept 1, 2022.



#### SealND!

School-based sealant program provided services in 50 schools, 1,159 students received services and 930 were referred for additional treatment.



#### **Public Health Accreditation**

Achieved national reaccreditation status by the Public Health Accreditation Board demonstrating high-quality practices.



#### **Emergency Operation Missions**

Conducted 6,698 missions including 456 public health-led vaccine events, 983 long-term care staffing assistance missions, 1,675 testing missions and 3,584 courier missions.



#### Laboratory Testing

Since July 2021, performed more than 296,000 diagnostic & environmental tests at State Lab and more than 135,000 tests at static test sites.



#### **New Dashboards**

Launched the State Health Assessment, State Alzheimer Dashboard and State Tobacco Dashboard to increase access to data and support state plans.



## **Challenges Ahead**

# A Return to Normal Services

- Preventative Screenings.
- Routine Wellness Checks.







## A Future of **Continued Progress**

# 2023-2025 is focused on local services

- Increase State Aid for Local Public Health.
- Increase Funding for Domestic Violence/Rape Crisis Agencies.
- Investment in Tribal Liaisons.



# **Audit Findings**

The audit reviewed testing of compliance and financial records, contact tracing, COVID-19 vaccine storage, handling, and distribution, COVID-19 testing and reporting, and COVID-19 dashboards and information systems.

|   |   | II   | III   | IV   |
|---|---|--|---|--|
| ~ | Reconcile all vaccines<br>in storage on a<br>monthly basis,<br>including verifying the<br>location in ICAM to<br>maintain accurate<br>vaccine inventory<br>records. | <ul> <li>Record accurate storage<br/>locations in ICAM records<br/>and/ or properly store<br/>vaccines according to<br/>manufacturer temperature<br/>requirements and monitor<br/>vaccine shelf life<br/>according to storage<br/>temperatures.</li> </ul> | <ul> <li>✓ Ensure data logger data is<br/>identifiable by transport.</li> <li>✓ Improve training and<br/>perform internal monitoring<br/>procedures to ensure<br/>complete and accurate<br/>vaccine chain of custody<br/>records and cold chain<br/>temperature readings.</li> <li>✓ Ensure records retention,<br/>document internal<br/>monitoring procedures, and<br/>perform subsequent<br/>corrective actions.</li> </ul> | <ul> <li>Document approval and<br/>perform monitoring<br/>procedures that ensure<br/>lead laboratory<br/>technicians review and<br/>approve PCR runs with<br/>greater than 25%<br/>positivity rates for COVID-<br/>19 in accordance with<br/>their Standard Operating<br/>Procedures.</li> </ul> |
| N | CTION TAKEN:<br>ew ICAM system updates<br>-3.   | ACTION TAKEN:<br>Updated operating<br>procedure.   |   |  |



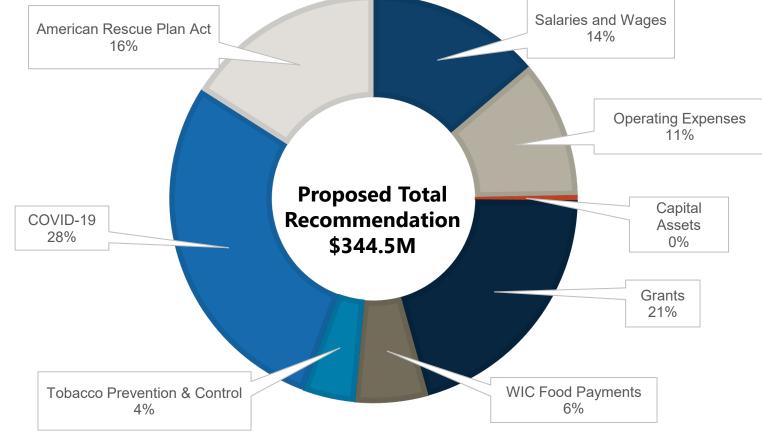
# Comparison

### Base Budget To Executive Recommendation

|                              | 2021-23     | 2023-25        |                       |
|------------------------------|-------------|----------------|-----------------------|
| Description                  | Base Budget | Executive Rec. | Increase / (Decrease) |
| Salaries and Wages           | 41,362,968  | 47,481,742     | 6,118,774             |
| Operating Expenses           | 31,242,543  | 37,721,213     | 6,478,670             |
| Capital Assets               | 1,796,393   | 1,469,780      | (326,613)             |
| Grants                       | 55,812,575  | 70,739,703     | 14,927,128            |
| Tobacco Prevention & Control | 13,410,022  | 14,274,295     | 864,273               |
| WIC Food Payments            | 19,900,000  | 19,900,000     | 0                     |
| COVID-19                     | 4,459,766   | 97,840,525     | 93,380,759            |
| American Rescue Plan Act     | 0           | 55,120,000     | 55,120,000            |
| Total By Line Item           | 167,984,267 | 344,547,258    | 176,562,991           |
| General Fund                 | 38,575,155  | 45,438,167     | 6,863,012             |
| Federal Funds                | 105,837,535 | 270,392,653    | 164,555,118           |
| Special Funds                | 23,571,577  | 28,716,438     | 5,144,861             |
| Total By Fund                | 167,984,267 | 344,547,258    | 176,562,991           |
| FTE                          | 210.50      | 215.50         | 5.00                  |

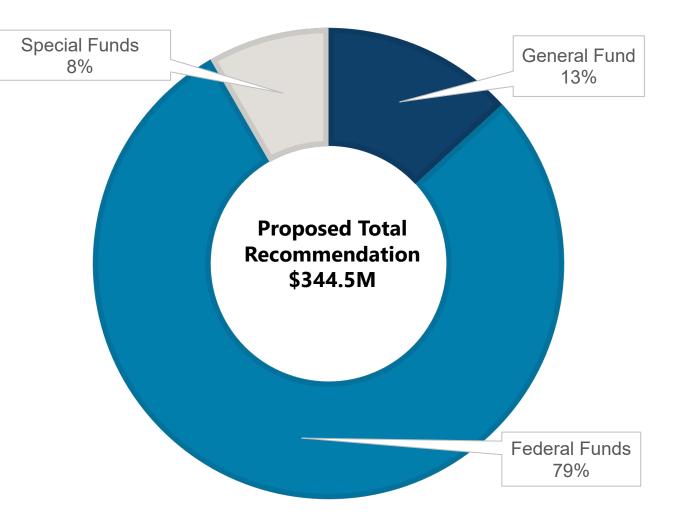


## 2021-23 Executive Recommendation By Line Item





## 2021-23 Executive Recommendation By Funding Source




NORTH Health & Human Services

# Funding Changes

| Description  | General<br>Fund | Federal Funds | Special Funds | Total       |
|--|-----------------|---------------|---------------|-------------|
| Base Budget 2021 - 2023                              | 38,575,155      | 105,837,535   | 23,571,577    | 167,984,267 |
| OMB Cost to Continue                                 | 295,035         | 1,101,409     | 165,051       | 1,561,495   |
| HHS Agency Allocation                                | 1,692,991       | 12,684,402    | 259,653       | 14,637,046  |
| Covid-19 Funding (HB 1394 / 1395)                    | -               | 93,203,286    | -             | 93,203,286  |
| Total Adjustments to Base Budget                     | 1,988,026       | 106,989,097   | 424,704       | 109,401,827 |
| Public Health Division Requested Budget              | 40,563,181      | 212,826,632   | 23,996,281    | 277,386,094 |
| Executive Budget Changes                             |                 |               |               |             |
| Executive Compensation Package                       | 914,117         | 2,396,013     | 470,157       | 3,780,287   |
| Tobacco Treatment Service Gracnts to ND Pharmacies   |                 |               | 500,000       | 500,000     |
| Youth Vaping/Nicotine Prevention                     |                 |               | 300,000       | 300,000     |
| Local Public Health Unit State Aid                   |                 |               | 2,750,000     | 2,750,000   |
| Autopsy Technician Temp to FTE                       | 67,473          |               |               | 67,473      |
| Poison Control Hotline                               | 31,000          |               |               | 31,000      |
| Grants to Domestic Violence/Sexual Assault Agencies  | 2,686,285       |               |               | 2,686,285   |
| Domestic Violence Offender Treatment Program Grants  | _,,             |               | 700,000       | 700,000     |
| State Registries - Inflationary Increases            | 771,111         |               |               | 771,111     |
| ARPA Funds - New State Lab                           |                 | 55,120,000    |               | 55,120,000  |
| Emergency Preparedness Training/Exercising Contracts | 405,000         |               |               | 405,000     |
| Tribal Liaisons Temp to FTE                          |                 | 50,008        |               | 50,008      |
| Executive Budget Recommendation                      | 45,438,167      | 270,392,653   | 28,716,438    | 344,547,258 |




## **Changes in Salaries and Wages**



Dakota | Health & Human Services

## **Changes in Operating Expenses**



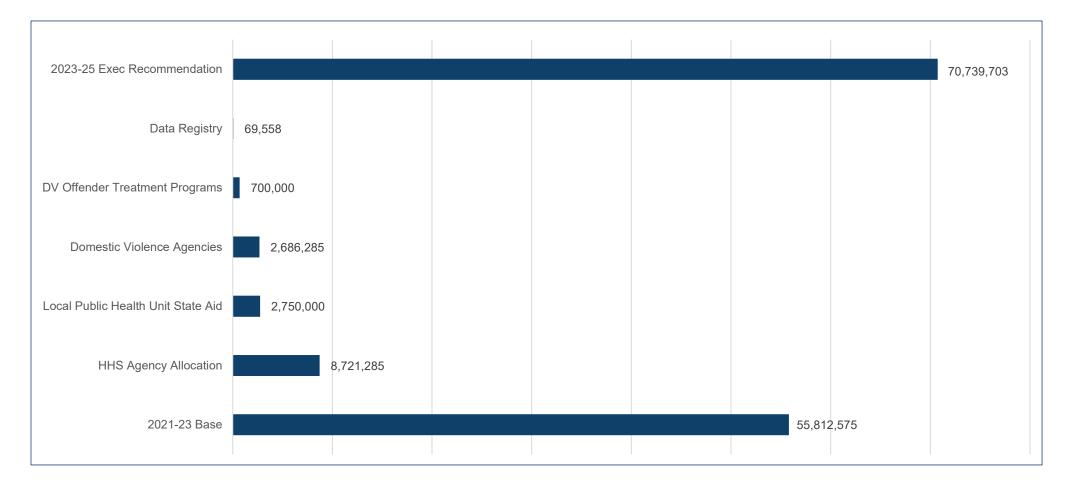
Dakota | Health & Human Services

## **Changes in Capital Assets**

|                | 2021-23     | 2023-25        |                       |
|----------------|-------------|----------------|-----------------------|
| Description    | Base Budget | Executive Rec. | Increase / (Decrease) |
| Capital Assets | 1,796,393   | 1,469,780      | (326,613)             |

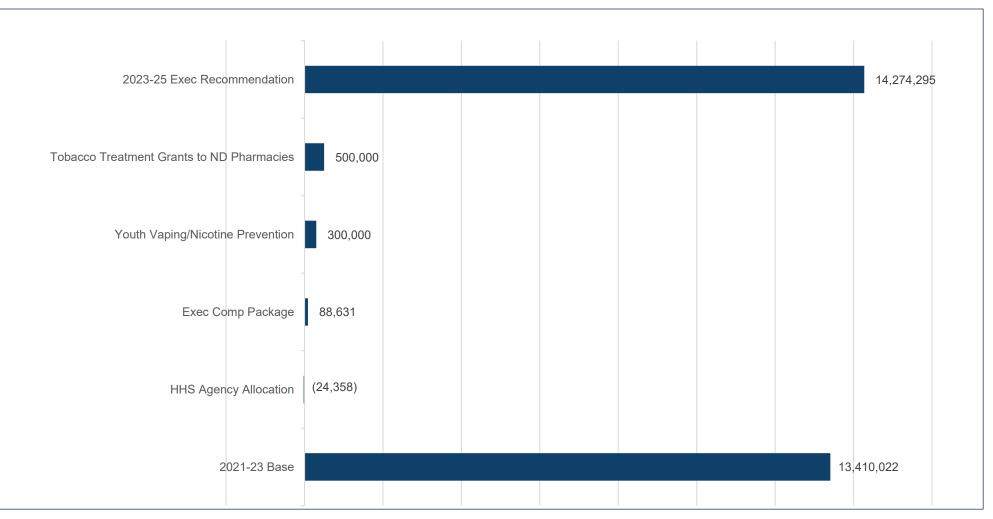


## **Changes in Grants**




Dakota | Health & Human Services

## **Changes in Tobacco Prevention & Control**





## **Changes in COVID-19 Funding**



Dakota | Health & Human Services

# One-time funding 2021-2023



Ř.

|   | Vital Records System Technology Updates | \$  | 275,000    |
|---|---|-----|------------|
|   | Statewide Health Strategies Initiative  | \$3 | 8,000,000  |
|   | COVID-19 Response                       | \$9 | ),262,341  |
|   | Forensic Examiner Upgrades              | \$  | 910,000    |
| 5 | COVID-19 response House Bill No. 1395   | \$8 | 37,290,597 |



## One-time funding 2023-2025

# State Laboratory\$55,120,000ARPA Federal Funds




#### Current facility

The original building was built in 1974. The addition was built in 2004. Temporary trailers were added during the pandemic response to support testing needs in the state.

#### New State Lab Regional, Ready & Responsive

Will increase the ability to be agile and to respond to changing demands in our region, increase the emergency preparedness of the laboratory, and allow for an expanded test menu in areas of toxicology, chemistry and hematology services.





## November 2021 Special Session Appropriations

#### **State Laboratory**



Initial Funding - \$15M
American Rescue Plan Act (ARPA) funding.
Planning and development phase.

#### Funds Spent as of 12/31/2022 - \$252,049

- Funds to this point have been spent on the initial study, architect selection, design and operation planning.
- Remaining funds requested to continue through 2023-25; see HB 1004 Section 8 Exemption.
- Total amount is expected to be obligated by December 2024.









## Collections

The only area that is expected to experience increased collections is vital records due to requests for birth certificates related to the Real ID mandate.



### **New Sections**

Health & Human Services

# SECTION 3. FUNDING TRANSFERS – EXEMPTION- AUTHORIZATION - REPORT

- Allows transfer of appropriation authority between budget line items within Section 1 HB 1004, Subdivisions 1, 2, and 3 of Section 1 of SB 2012, and any other remaining appropriation authority. The Subdivisions referred to in SB 2012 include Management, Program and Policy and Field Services.
- Must notify Legislative Council of any such transfers made and report to budget section and appropriations committees.

#### SECTION 4. FUNDING TRANSFERS – EXEMPTION- AUTHORIZATION - REPORT

- Allows transfer of appropriation authority as in Section 3, extending specifically to Subdivision 4: County Social Service Financing.
- Must notify Legislative Council of any such transfers made and report to budget section and appropriations committees.

#### **SECTION 5. TRANSFER OF APPROPRIATION AUTHORITY**

- Combines appropriation authority of HB 1004 and SB 2012 into one budget as of July 1, 2023.
- The integrated Department of Health and Human Services will submit a single biennial budget beginning July 1, 2025.

## New Sections, cont.

#### **SECTION 8. EXEMPTION- STATEWIDE HEALTH STRATEGIES**

- Identifies \$3,000,000 appropriated for the statewide health strategies initiative in chapter 32 of the 2021 Session Laws are not subject to the provisions of section 54-44. 1-11 and are available for the 2023-25 biennium.
- Amount appropriated is contingent on DHHS securing dollar-for-dollar matching funds.

# SECTION 9. EXEMPTION – PUBLIC HEALTH LABORATORY CAPITAL PROJECT

The \$15,000,000 appropriated for this project in chapter 550 of the 2021 Special Session - Session Laws are not subject to the provisions of section 54-44. 1-11 and are available for the 2023-25 biennium.



## DHHS Public Health Division Related Bills

| Fiscal Impact |   |
|---------------|---|
| Bill          | Description   |
| HB 1028       | To provide for a community health worker task force; to provide for a legislative management report; and to provide an appropriation.   |
| HB 1029       | Relating to regulation of community health workers and Medicaid reimbursement for community health worker services; and to provide a contingent effective date.   |
| SB 2012       | To provide an appropriation for defraying the expenses of various divisions of the department of health and human services; to provide an exemption; and to provide for a report.                         |
| SB 2127       | Relating to the student loan repayment program; to provide an appropriation to the department of health and human services for the behavioral health loan repayment program; and to declare an emergency. |

#### Non-fiscal Impact

| Bill    | Description  |
|---------|--|
| HB 1032 | Relating to high-demand certificates scholarships; and to provide an appropriation.  |
| HB 1042 | Relating to autopsies, determination of cause of death, and certification of coroner fees in situations involving the unexplained sudden death in infant or child with or without intrinsic or extrinsic factors, or both. |
| HB 1045 | Relating to a life safety survey process of any health care facility licensed by the department of health and human services.  |
| HB 1111 | Relating to international health regulations.  |



# DHHS Public Health Division Related Bills

Non-fiscal Impact, cont.

| Bill    | Description  |
|---------|--|
| HB 1139 | Relating to required elements of birth records.  |
| HB 1164 | Relating to limitations on cannabinoid edible products; and to amend and reenact section 19-24.1-01 of the North Dakota Century Code, relating to the definition of cannabinoid edible products.   |
| HB 1165 | Relating to powers and duties of the department of health and human services public health division, central public health laboratory, and surge staffing; relating to the powers and duties of the department of health and human services, state health officer, state health council and the executive director of the department of health and human.  |
| SB 2068 | Relating to the maximum concentration or amount of tetrahydrocannabinol permitted in a thirty-day period.  |
| SB 2078 | Relating to the appeals process for a medical marijuana registry identification card for qualified patients and designated caregivers, referral of credible criminal complaints, and the appeals process for a compassion center agent or compassion center.   |
| SB 2085 | Relating to system registries for a comprehensive emergency cardiovascular medical system.   |
| SB 2088 | Relating to assisted living facilities; and to repeal sections 50-32-02.1 and 50-32-03 of the North Dakota Century Code, relating to the licensing of assisted living facilities and powers and duties of the department of health and human services.   |
| SB 2096 | Relating to administrative rules, hemp commodities or products, powers of the commissioner, and civil enforcement remedies; to amend and reenact sections 4.1-18.1-01 and 4.1-18.1-04.3, subparagraph a of paragraph 2 of subdivision m of subsection 5 of section 19-03.1-05 of the North Dakota Century Code, relating to definitions, prohibited acts by licensees, schedule I controlled substances tetrahydrocannabinols; and to provide a penalty. |
| SB 2102 | Relating to fingerprint-based criminal history record checks for the department of health and human services, and compassion centers.  |



# Comparison of Public Health Division Request to Executive Budget Recommendation

| Depart   | men | t of Health | and Hum   | an Services   |           |      |           | Fully F        | unded budget | titems   |
|--|-----|-------------|-----------|---------------|-----------|------|-----------|----------------|--------------|----------|
| Public Health Division   |     |             |           |               |           |      | Partially | or differently | funded       |          |
| Comparison of Agency Requests to Executive Budget Recommendations        |     |             |           |               |           |      |           |                | nded budget  | item     |
| Public Health Division Requests Executive                                |     |             |           |               |           |      |           |                | ommendatior  |          |
|  |     | Fublic      | General   | University    | Special   |      | LACCULIN  | General        | Federal      | Special  |
| Description  | FTE | Total       | Funds     | Federal Funds | Funds     | FTE  | Total     | Funds          | Funds        | Funds    |
| Tobacco Treatment Svc Expansion / NDQC<br>Grant to ND Pharmacies         |     | 500,000     |           |               | 500,000   |      | 500,000   |                |              | 500,000  |
| Community Health Specialist<br>(Childhood/Adult Obesity Prevention)      | 1.0 | 231,830     | 231,830   |               |           |      |           |                |              |          |
| Emergency Medical Services for Children<br>Coord (Temp to FTE)           | 1.0 | 11,670      |           | 11,670        |           |      |           |                |              |          |
| Funding for Safe Havens / Safe Parenting time/exchanges                  |     | 1,775,000   | 1,775,000 |               |           |      | -         |                |              |          |
| Youth Vaping and Nicotine Prevention<br>Proposal                         |     | 300,000     |           |               | 300,000   |      | 300,000   |                |              | 300,00   |
| Health Facility Surveyors for Basic Care & Assisted Living               | 4.0 | 676,120     | 676,120   |               |           |      |           |                |              |          |
| Autopsy Tech (Temp to FTE)   | 1.0 | 65,094      | 65,094    |               |           | 1.00 | 67,473    | 67,473         |              |          |
| External-focused Comms (DoH Health<br>Equity)                            | 1.0 | 188,658     | 188,658   |               |           |      | -         |                |              |          |
| FTE Addition for Medical Marijuana                                       | 1.0 | -           | -         | -             | -         |      | -         |                |              |          |
| Hepatitis Surveillance Epidemiologist<br>(Temp to FTE)                   | 1.0 | 13,112      |           | 13,112        |           |      | -         |                |              |          |
| Local Public Health Unit State Aid                                       |     | 2,750,000   | 2,750,000 |               |           |      | 2,750,000 |                |              | 2,750,00 |
| Poison Control Hotline   |     | 31,000      | 31,000    |               |           | _    | 31,000    | 31,000         |              |          |
| Regional Field Epidemiologists (Temp to FTE)                             | 8.0 | 104,896     |           | 104,896       |           |      | -         |                |              |          |
| Toxicology testing for controlled<br>substances                          |     | 105,000     | 105,000   |               |           |      | -         |                |              |          |
| West Nile Virus Surv Coord & Gen Disease<br>Epidemiologist (Temp to FTE) | 1.0 | 13,866      |           | 13,866        |           |      | -         |                |              |          |
| Child Sexual Abuse Prev Task Force<br>support                            |     | 486,285     | 486,285   |               |           |      |           |                |              |          |
| Domestic Violence Offender Treatment<br>program grants                   |     | 1,150,000   |           |               | 1,150,000 |      | 700,000   |                |              | 700,00   |
| Domestic Violence/Rape Crisis (DV/RC)<br>Program Specialist              | 1.0 | 231,830     | 231,830   |               |           |      |           |                |              |          |
| Grants for Sexual Violence Primary                                       |     |             |           |               |           |      |           |                |              |          |
| prevention programs  |     | 3,800,000   | 3,800,000 |               |           |      |           |                |              |          |
| Grants to Domestic Violence/Sexual                                       |     |             |           |               |           |      |           |                |              |          |
| Assault agencies   |     | 8,090,000   | 8,090,000 |               |           |      | 2,686,285 | 2,686,285      |              |          |
| Cardiac Registry   |     | 69,558      | 69,558    |               |           |      | 139,116   | 139,116        |              |          |



# Comparison of Public Health Division Request to Executive Budget Recommendation

| Depart  | tment | t of Health | and Hum       | an Services   |           |      |            | Fully F      | unded budget   | items    |
|---|-------|-------------|---------------|---------------|-----------|------|------------|--------------|----------------|----------|
|   | Р     | ublic Healt | h Division    | )             |           |      |            | Partially    | or differently | funded   |
| Comparison of Agency Requests to Executive Budget Recommendations |       |             |               |               |           |      |            |              | nded budget i  | tem      |
|   |       |             |               |               |           |      |            |              |                |          |
|   |       | Public      | Health Divisi | on Requests   |           |      | Executive  | e Budget Rec | ommendation    |          |
| Description   | FTE   | Total       | Funds         | Federal Funds | Funds     | FTE  | Total      | Funds        | Funds          | Funds    |
| ePCR for EMS Agencies   |       | 261,352     | 261,352       |               |           |      | 261,352    | 261,352      |                |          |
| Epidemiologist - Special Projects                                 | 2.0   | 193,460     | 193,460       |               |           |      | -          |              |                |          |
| Health Stats & Performance Support Staff                          | 1.0   | -           |               | -             |           |      | -          |              |                |          |
| Hospital Trauma Registry  |       | 152,118     | 152,118       |               |           |      | 152,118    | 152,118      |                |          |
| PulsePoint  |       | 21,525      | 21,525        |               |           |      | 21,525     | 21,525       |                |          |
| Senior Public Health Info Specialist/Data<br>Modernization Lead   | 1.0   | 243,492     |               | 243,492       |           |      | -          |              |                |          |
| StateTrauma Registry  |       | 176,000     | 176,000       |               |           |      | 176,000    | 176,000      |                |          |
| EHP II (Food & Lodging Lic) Team Lead                             | 1.0   | 178,958     | 178,958       |               |           |      |            |              |                |          |
| Oral Health Program public health                                 | 1.0   | 35,000      |               | 35,000        |           |      |            |              |                |          |
| Command and Control - Technology                                  |       | 1,275,000   | 1,275,000     |               |           |      |            |              |                |          |
| Emerg Mgmt Operations Chief / Incident                            |       |             |               |               |           |      |            |              |                |          |
| Command   |       | 80,000      | 80,000        |               |           |      |            |              |                |          |
| EMS Systems Coordinator   |       | 165,646     | 165,646       |               |           |      |            |              |                |          |
| HRL Office Manager (Temp to FTE)                                  | 1.0   | 11,846      |               | 11,846        |           |      |            |              |                |          |
| Lab Facility Manager  | 1.0   | 84,186      | 78,004        | 6,182         |           |      |            |              |                |          |
| Laboratory Support Staff  | 1.0   | 304,732     | 299,700       | 5,032         |           |      |            |              |                |          |
| Medical Cache - Biomedical Services                               |       | 20,000      | 20,000        |               |           |      |            |              |                |          |
| Medical Cache - Increase Warehouse                                |       |             |               |               |           |      |            |              |                |          |
| Space   |       | 80,000      | 80,000        |               |           |      |            |              |                |          |
| Training & Exercising - Contractual                               |       | 520,000     | 520,000       |               |           |      | 405,000    | 405,000      |                |          |
| Training & Exercising - Technology                                |       | 250,000     | 250,000       |               |           |      |            |              |                |          |
| Volunteer & Wkforce Coord   |       | 136,000     | 136,000       |               |           |      |            |              |                |          |
| Warehouse Support staff   | 1.0   | 105,674     | 105,674       |               |           |      |            |              |                |          |
| Health Equity - Tribal Health Liaisons                            |       |             |               |               |           |      |            |              |                |          |
| (Temp to FTE)   | 4.0   | 50,008      | 107 155       | 50,008        |           | 4.00 | 50,008     |              | 50,008         |          |
| Tribal Health Initiative staff                                    | 2.0   | 407,130     | 407,130       |               |           |      |            |              |                |          |
| New Lab Building - Public Health only                             |       | 39,890,000  |               | 39,890,000    |           |      |            |              |                |          |
| New Lab Building - Shared Facility: Public                        |       | 67 400 000  |               | 67.400.000    |           |      | FF 400 000 |              | FF 400 000     |          |
| Health with DEQ   | 26.0  | 67,120,000  | 22.024.072    | 67,120,000    | 4 460 000 |      | 55,120,000 | 2 000 000    | 55,120,000     | 2 750 66 |
| Totals  | 36.0  | 131,896,046 | 22,921,942    | 107,505,104   | 1,469,000 | 5.0  | 62,880,877 | 3,960,869    | 55,170,008     | 3,750,00 |



Health & Human Services

## Summary of Federal Funds

| Purpose                                    | Amount      |
|--|-------------|
| Administrative Services                    | 6,551,607   |
| Disease Control                            | 22,595,876  |
| Health Statistics and Performance          | 6,931,295   |
| Healthy and Safe Communities               | 41,430,784  |
| WIC Food                                   | 19,900,000  |
| Tobacco Prevention                         | 2,111,566   |
| Health Response and Licensure              | 19,056,065  |
| Laboratory Services                        | 3,252,223   |
| ARPA Funds - New Lab Building              | 55,120,000  |
| COVID Funds (included in various sections) | 93,443,237  |
| TOTAL                                      | 270,392,653 |



### Summary of COVID-19 Grants

|  |                 | Expenditures                      |            | 01 1          |          |
|--|-----------------|-----------------------------------|------------|---------------|----------|
| Grant  | Award<br>Amount | Biennium to date<br>thru 11/30/22 | Remaining  | Start<br>Date | End Date |
| FEMA   | 54,540,000      |                                   | 5,024,578  |               |          |
| ELC Care Act COVID 19                                      | 5,125,000       | 1,762,735                         | 3,362,265  | 4/23/20       | 7/31/24  |
| ELC Care Enhanced Act COVID 19                             | 52,621,819      | 15,794,542                        | 36,827,277 | 4/23/20       | 7/31/24  |
| ELC COVID19 Infection Control                              | 904,829         | 151,801                           | 753,028    | 5/28/20       | 7/31/24  |
| ELC COVID Supp AMD   | 131,000         | 101,873                           | 29,127     | 12/16/20      | 7/31/24  |
| ELC COVID Suppl PHL  | 515,000         | 260,409                           | 254,591    | 12/16/20      | 7/31/24  |
| ELC COVID Suppl Traveler's Health                          | 200,000         | 131,590                           | 68,410     | 1/14/21       | 7/31/24  |
| ELC COVID Enhancing Expansion                              | 43,863,056      | 2,416,112                         | 41,446,944 | 1/14/21       | 7/31/24  |
| ELC - School Testing                                       | 22,952,934      | 2,405,959                         | 20,546,975 | 4/1/21        | 7/31/24  |
| COVID ELC AMD (round 2)                                    | 1,318,662       | 424,547                           | 894,115    | 5/12/21       | 7/31/24  |
| COVID ELC PHL (round 2)                                    | 142,473         | 50,830                            | 91,643     | 5/12/21       | 7/31/24  |
| Immunization COVID 19                                      | 240,831         | 325                               | 240,506    | 6/5/20        | 6/30/24  |
| Immunization COVID19 Vaccine Services                      | 584,919         | 177,166                           | 407,753    | 9/23/20       | 6/30/24  |
| Immunization COVID19 Immunization Warp Speed               | 7,395,665       | 4,267,714                         | 3,127,951  | 1/15/21       | 6/30/24  |
| Immunization COVID4  | 29,297,083      | 7,400,553                         | 21,896,530 | 3/31/21       | 6/30/24  |
| Immunization COVID19 Vaccine Confidence Strategy and Media |                 |                                   |            |               |          |
| Campaign   | 559,478         |                                   | 59,478     | 5/3/21        | 6/30/24  |
| Immunization COVID   | 2,451,143       |                                   | 2,451,143  |               | 6/30/24  |
| Immunization COVID IIS                                     | 340,730         | 20,655                            | 320,075    | 7/1/22        | 6/30/24  |
| Immunization COVID Ukrainian                               | 20,780          | 0                                 | 20,780     | 7/1/22        | 6/30/24  |



## Summary of COVID-19 Grants, cont.


|  | Award       | Expenditures<br>Biennium to date |             | Start    |          |
|--|-------------|----------------------------------|-------------|----------|----------|
| Grant  | Amount      | thru 11/30/22                    | Remaining   | Date     | End Date |
| Medicaid CARES FY23                                    | 100,000     | 2,250                            | 97,750      | 10/1/22  | 9/30/23  |
| COVID-19 Health Disparities                            | 31,278,243  | 8,687,058                        | 22,591,185  | 6/1/21   | 5/31/24  |
| Family Violence- ARP Testing (COVID-19 related)        | 1,288,954   | 153,691                          | 1,135,263   | 10/1/20  | 9/30/25  |
| Family Violence- ARP Sexual Assault (COVID-19 related) | 890,649     | 46,693                           | 843,956     | 10/1/20  | 9/30/25  |
| ELC COVD Traveler's Health Year 2                      | 200,000     | 87,935                           | 112,065     | 10/26/21 | 7/31/24  |
| ELC<br>COVID-19 HIS                                    | 75,101      | 65,476                           | 9,625       | 8/1/21   | 7/31/24  |
| ELC COVID-19 VPD                                       | 98,280      | 42,827                           | 55,453      | 8/1/21   | 7/31/24  |
| ELC COVID-19 Data Modernization                        | 2,949,394   | 805,426                          | 2,143,968   | 8/1/21   | 7/31/24  |
| ELC COVID-19 HAI / AR                                  | 1,190,000   | 14,053                           | 1,175,947   | 8/1/21   | 7/31/24  |
| ELC COVID-19 HAI/Leadership                            | 4,464       | 0                                | 4,464       | 8/1/21   | 7/31/24  |
| ELC COVID-19 HAI/Antimicrobial Resistance              | 2,526,937   | 81,817                           | 2,445,120   | 8/1/21   | 7/31/24  |
| ELC COVID-19 HAI SNF Strike Team                       | 1,270,273   | 9,739                            | 1,260,534   | 8/1/21   | 7/31/24  |
| ELC COVID-19 HAI LTC NA Strike Team                    | 1,216,364   | 13,253                           | 1,203,111   | 8/1/21   | 7/31/24  |
| ELC COVID-19 Homelessness                              | 449,760     | 48,597                           | 401,163     | 8/1/21   | 7/31/24  |
| Infrastructure Workforce and Data Systems A1           | 8,433,656   | 0                                | 8,433,656   | 12/1/22  | 11/30/27 |
| Infrastructure Workforce and Data Systems A2           | 495,924     | 0                                | 495,924     | 12/1/22  | 11/30/27 |
| Total:   | 276,255,706 | 95,586,606                       | 180,669,100 |          |          |



## Summary and Key Takeaways

- Strengthen public health capacity at the state and local levels to meet the needs of a growing population.
- Utilize remaining federal funds to return to normal services and encourage preventative care.
- Increase State Aid for local public health units.
- Build a new State Laboratory to serve the needs of North Dakota.







### **THANK YOU**

Dirk D. Wilke, JD, MBA | Executive Director | <u>ddwilke@nd.gov</u> | 328-3256

